

1. INTRODUCTION

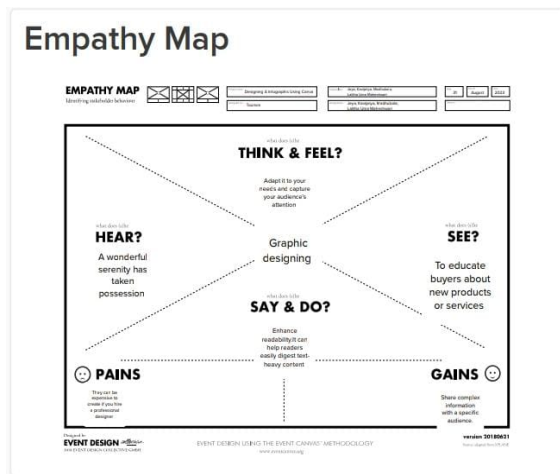
Overview

To create an infographic using Canva

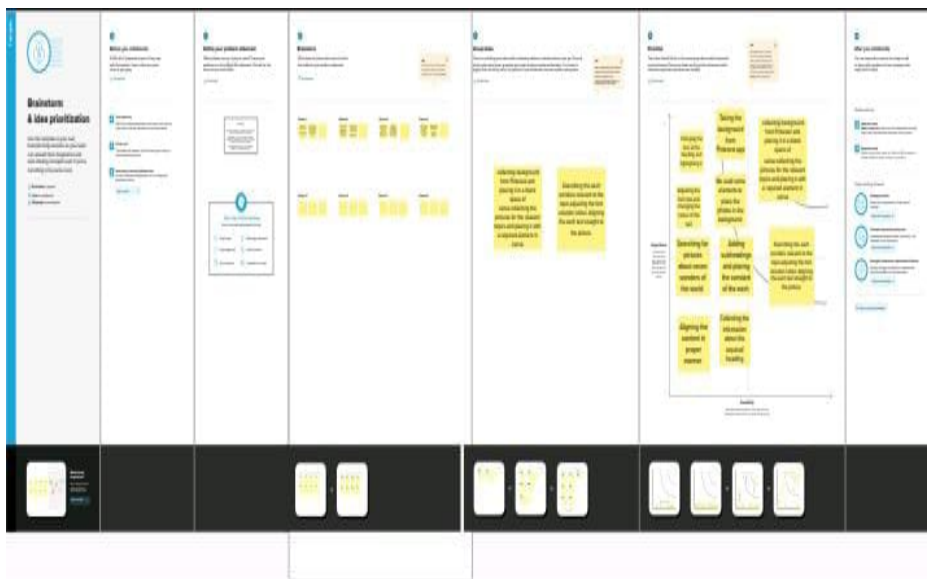
Purpose

To help people understand complex content

2. PROBLEM DEFINITION & DESIGN THINKING

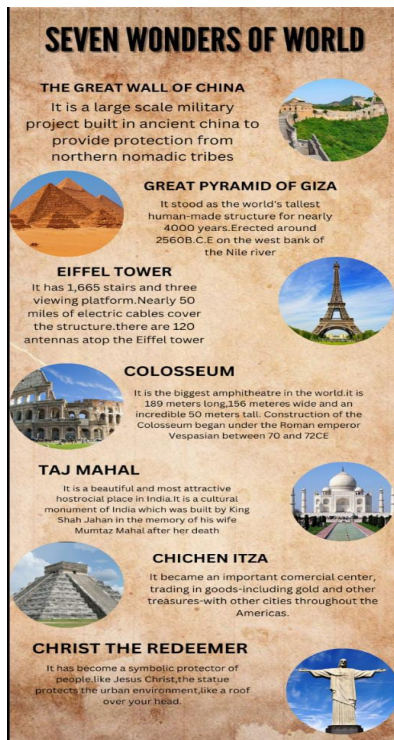


Brainstorming Map



Edit with WPS Office

3. Result



4. Advantages and Disadvantages

Advantage-effective at communicating information

Disadvantage-takes high amount of time

5. Application

Infographics are used by all level of management for high-level views of data

6. Conclusion

Infographics help to understand the concepts very clearly and easily

7. Future scope

The future of infographics lies in dynamic, interactive experience

8. Source code





Edit with WPS Office