

# E-commerce Invoicing Analysis

Created By: Kavita Ingawale Kurup

**\$1.56M**

Total Amount

**2406**

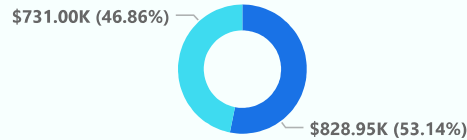
Invoice Count

**423**

Customer Count

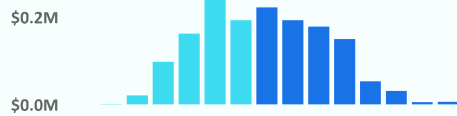
## Total Sell by Time Slot

Time Slot ● PM ● AM



## Total Sell Amount by Hour and Time Slot

Time Slot ● AM ● PM



Who is Me that witnesses a greater surge in selling activity in the morning (AM) or in the afternoon (PM)?

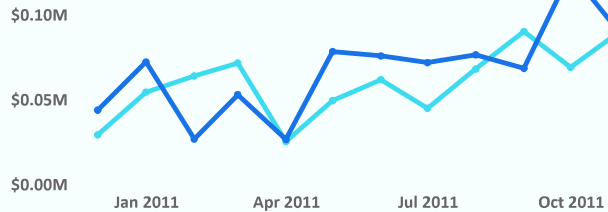
- ☐ 2010  
☐ 2011

Country  
All


- ☐ AM  
☐ PM

## Total Sell Amount by Month and Time Slot

Time Slot ● AM ● PM



## Evaluation of Invoicing by Hour & Day of the week



## Customer ID Wise Statistics

CustomerID	Total Amount	Total Amount %	Invoice Count %
14646	\$2,79,489.02	18%	3%
14911	\$1,32,572.62	8%	10%
12415	\$1,23,725.45	8%	1%
14156	\$1,13,384.14	7%	3%
17404	\$30,300.82	2%	1%
	\$27,749.15	2%	3%
12753	\$21,024.01	1%	0%
12731	\$18,793.41	1%	1%
12471	\$18,740.92	1%	2%
12678	\$17,588.26	1%	1%
<b>Total</b>	<b>\$15,59,941.57</b>	<b>100%</b>	<b>100%</b>

## Country Wise Statistics

Country	Total Amount	Total Amount %	Invoice Count %	Customer Count %
Netherlands	\$2,84,661.54	18%	4%	2.13%
Ireland	\$2,63,276.82	17%	15%	0.95%
Germany	\$2,21,698.21	14%	25%	22.46%
France	\$1,97,403.90	13%	19%	20.80%
Australia	\$1,37,077.27	9%	3%	2.13%
Switzerland	\$56,385.35	4%	3%	5.20%
<b>Total</b>	<b>\$15,59,941.57</b>	<b>100%</b>	<b>100%</b>	<b>100.00%</b>

## Sold Products Statistics

Description	Quantity	UnitPrice	Total Amount
Manual	1	4,161.06	\$8,322.12
REGENCY CAKESTAND 3 TIER	32	10.95	\$7,708.80
POSTAGE/Shipping cost	2	18.00	\$7,200.00
POSTAGE/Shipping cost	3	18.00	\$7,182.00
REGENCY CAKESTAND 3 TIER	16	10.95	\$7,008.00
<b>Total</b>			<b>\$15,59,941.57</b>

## Total Sell Amount by Country and Time Slot

Time Slot ● AM ● PM

