

Atliq Hardwares

FILTERS

region	All
market	All
division	All


































Customer

Net Sales Performance











All Values in USD

Customers	Net Sales	Net Sales 19	Net Sales 20	Net Sales 21	21 vs 20
Acclaimed Stores	15M	1M	3M	11M	378.1%
All-Out	1M		0M	1M	495.7%
AtliQ Exclusive	77M	8M	16M	53M	338.6%
Amazon	132M	12M	38M	82M	218.9%
Argos (Sainsbury's)	3M	0M	1M	2M	306.0%
Atlas Stores	4M	0M	1M	3M	470.3%
AtliQ e Store	84M	7M	24M	53M	223.8%
AtliQ Exclusive	12M	1M	2M	8M	399.5%
BestBuy	9M	1M	2M	6M	356.1%
Boulanger	5M	0M	1M	4M	492.9%
Chip 7	7M	1M	1M	6M	416.1%
Chiptec	3M		0M	3M	722.0%
Control	11M	1M	2M	8M	349.2%
Coolblue	6M	0M	1M	4M	360.0%
Costco	13M	1M	3M	9M	337.4%
Croma	12M	2M	2M	8M	305.1%
Currys (Dixons Carphone)	3M	0M	1M	2M	246.9%
Digimarket	7M	1M	2M	4M	241.1%
Ebay	24M	3M	6M	15M	242.2%
Electricalsara Stores	3M	0M	1M	2M	286.0%
Electricalsbea Stores	1M		0M	1M	504.6%
Electricalslance Stores	3M	0M	1M	2M	313.3%
Electricalslytical	16M	2M	3M	12M	457.5%
Electricalsocity	18M	2M	3M	12M	358.8%
Electricalsquipo Stores	4M	0M	1M	4M	535.3%

Atliq Hardwares

Elite	5M	0M	1M	4M	 495.5%
Elkjøp	7M	0M	1M	5M	 391.9%
Epic Stores	6M	0M	1M	4M	 446.1%
Euronics	5M	0M	1M	4M	 444.7%
Expert	9M	1M	2M	6M	 364.0%
Expression	14M	2M	3M	10M	 328.2%
Ezone	11M	2M	2M	8M	 391.6%
Flawless Stores	2M	0M	0M	2M	 396.3%
Flipkart	31M	3M	8M	19M	 231.0%
Fnac-Darty	4M	1M	1M	3M	 349.8%
Forward Stores	6M	1M	1M	4M	 272.0%
Girias	12M	2M	2M	9M	 419.3%
Info Stores	2M	0M	0M	2M	 384.1%
Insight	4M	0M	1M	3M	 271.8%
Integration Stores	2M		0M	1M	 887.2%
Leader	29M	5M	6M	19M	 314.8%
Logic Stores	6M	0M	1M	5M	 515.2%
Lotus	12M	1M	2M	8M	 382.6%
Neptune	21M	1M	3M	16M	 471.5%
Nomad Stores	6M	1M	2M	4M	 246.9%
Notebillig	2M	0M	0M	1M	 287.4%
Nova	0M		0M	0M	 2664.9%
Novus	15M	2M	4M	10M	 264.2%
Otto	2M	0M	0M	1M	 298.6%
Premium Stores	5M	0M	1M	4M	 353.1%
Propel	15M	2M	2M	11M	 440.6%
Radio Popular	7M	1M	1M	5M	 362.6%
Radio Shack	8M	1M	2M	5M	 311.5%
Reliance Digital	14M	2M	3M	10M	 377.9%
Relief	5M	0M	1M	4M	 403.6%
Sage	32M	5M	6M	21M	 321.5%
Saturn	2M	0M	0M	1M	 310.5%
Sorefoz	6M	1M	1M	5M	 433.6%

Atliq Hardwares

Sound	7M	1M	2M	4M	 260.3%
Staples	13M	1M	3M	9M	 307.0%
Surface Stores	3M	0M	1M	2M	 398.8%
Synthetic	18M	2M	4M	12M	 276.0%
Taobao	5M	0M	1M	3M	 248.7%
UniEuro	10M	1M	2M	7M	 457.0%
Vijay Sales	12M	2M	2M	9M	 397.8%
Viveks	12M	2M	2M	8M	 348.1%
walmart	14M	1M	3M	10M	 370.4%
Zone	7M	0M	2M	5M	 336.2%
Grand Total	883M	87M	197M	599M	304.5%