

HR Analytics

2386
Total Working Days

4064
Present Days

Apr-2022

May-2022

Jun-2022

170.33%

Presence %

11.15%

WFH %

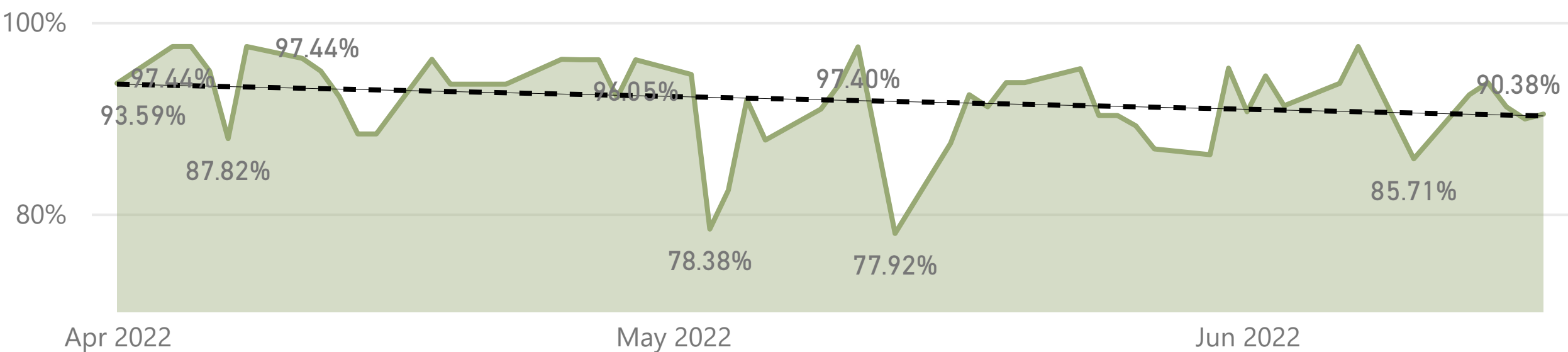
2.01%

SL %

Name	Presence %	WFH %	SL %
Aditya Walls	200.00%	7.14%	0.00%
Adriel Pace	177.42%	5.45%	0.00%
Adyson Moyer	177.42%	10.91%	0.00%
Alexander Davenport	157.14%	100.00%	0.00%
Alyson Huber	260.00%	0.00%	0.00%
Ana Little	140.00%	0.00%	3.33%
Andrew Cummings	166.67%	40.00%	0.00%
April Ayers	174.19%	0.00%	3.23%
Athena Rios	192.86%	7.41%	0.00%
Ayanna Atkins	106.45%	9.09%	19.35%
Bo Cordova	142.11%	33.33%	2.63%
Boston Morse	174.19%	0.00%	0.00%
Briley Orr	167.74%	5.77%	0.00%
Cason David	167.74%	1.92%	4.84%
Caylee Meadows	287.50%	13.04%	0.00%
Chad Macias	153.85%	17.50%	0.00%
Charity Singleton	260.00%	0.00%	0.00%
Total	170.33%	11.15%	2.01%

Name	Friday, April 01, 2022	Monday, April 04, 2022
Zaiden Wheeler		
Xiomara Ruiz	P	P
Will Mahoney	P	P
Weston Horton	P	P
Tucker Austin	P	P
Trystan Ortega	P	P
Total	HML	HPL

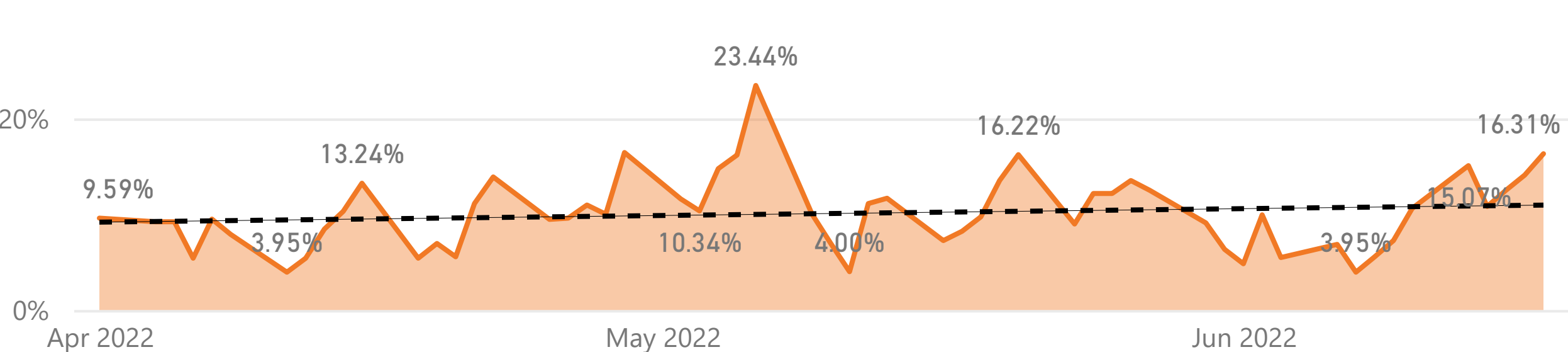
% of attendance over time



Day of week Presence %

Day of week	Presence %
Tue	92.69%
Mon	92.66%
Wed	91.89%
Thu	90.54%
Fri	90.08%
Total	170.33%

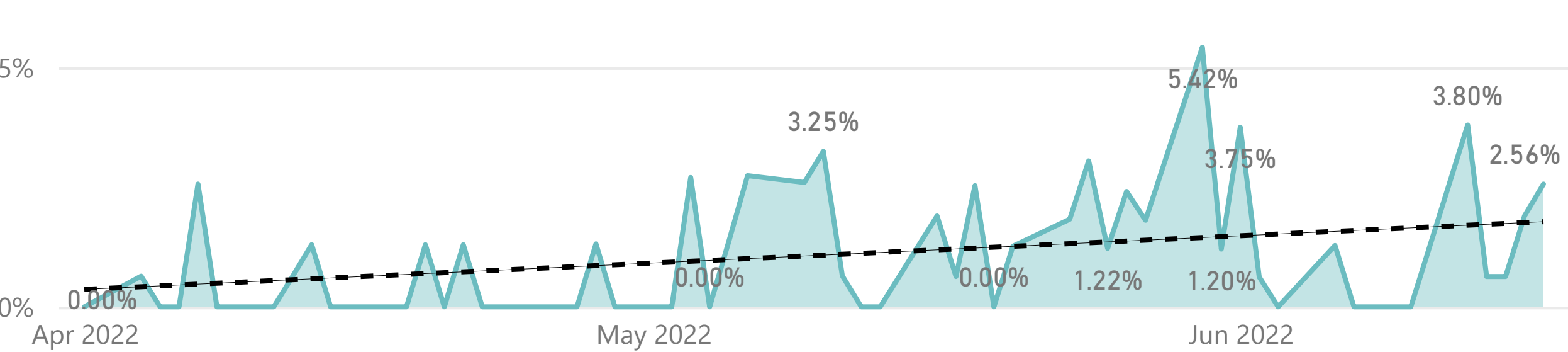
% of WFH over time



Day of week WFH %

Day of week	WFH %
Fri	13.83%
Thu	12.86%
Mon	10.01%
Wed	9.58%
Tue	9.36%
Total	11.15%

% of SL over time



Day of week SL %

Day of week	SL %
Fri	0.69%
Mon	1.59%
Thu	1.03%
Tue	1.20%
Wed	0.92%
Total	2.01%

SL- Sick Leave WFH- Work from home