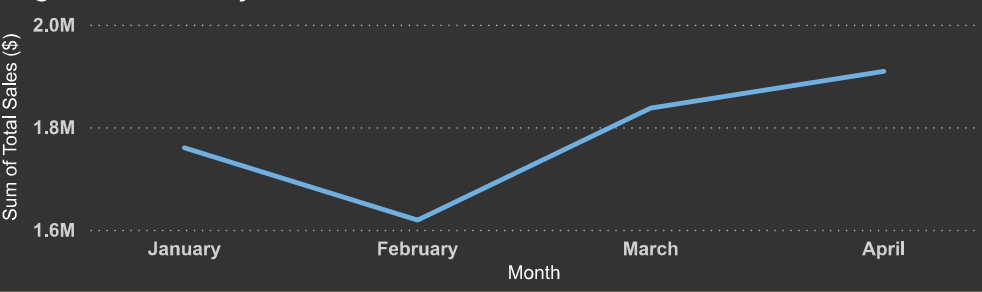
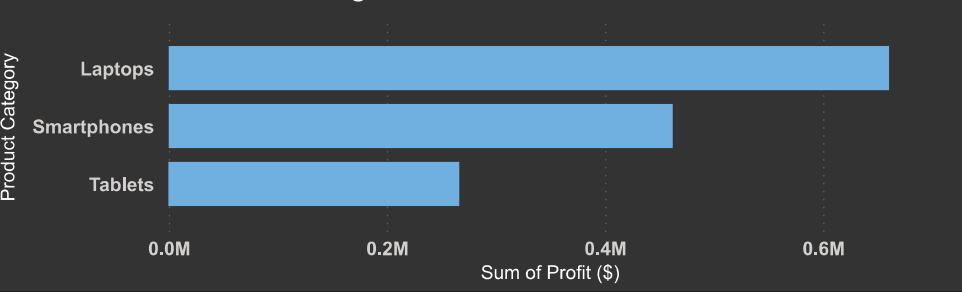


Highest Sales by Month



Which Product made highest Profit



Total Cost

6M
Sum of Total Cost (\$)

What's influencing the Profit

Key influencers Top segments

What influences Profit (\$) to Decrease ?

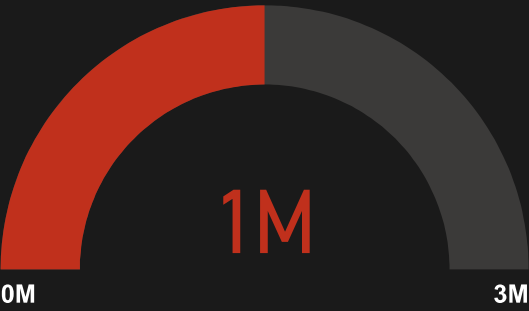
Unit (\$) goes down 241.50



← On average when Sum of Selling Price per Unit (\$) decreases, Profit (\$) also decreases.

Sort by: Impact Count

Total Profit



Units sold after S.P Decreased

Product Category	Month	Day	Sum of Units Sold	Sum of Selling Price per Unit (\$)
Smartphones	February	1	1100	580
Smartphones	March	1	1500	500
Smartphones	April	1	1600	490
Tablets	January	1	600	400
Tablets	February	1	650	390
Tablets	March	1	700	370
Tablets	April	1	750	360
Total			11500	7480