







	Esquema de Pago
Depto.	Jardin o Terraza	Cajones	Recámaras	Baños	M2 Totales	20% 10% 70%
LOCAL-01					78	\$ 6,800,000
301 PB		2	2	2.5	156	\$ 8,200,000
302 PB		2	2	2.5	160	\$ 8,410,000
501	12	2	2	2	87	\$ 5,150,000
803	36	2	2	2	114	\$ 6,490,000
804	55	2	2	2	133	\$ 7,340,000
805	46	2	2	2	122	\$ 6,820,000
904	44	2	2	2	122	\$ 6,880,000
905	63	2	2	2	139	\$ 7,610,000
1004	34	2	2	2	112	\$ 6,460,000
1005	61	2	2	2	137	\$ 7,550,000
1104	48	2	2	2	126	\$ 7,120,000
1105	48	2	2	2	124	\$ 7,000,000
1205	51	2	2	2	127	\$ 7,160,000
1404	43	2	2	2	121	\$ 6,980,000
1405	46	2	2	2	122	\$ 7,000,000
1505	51	2	2	2	127	\$ 7,250,000
1604	64	2	2	2	142	\$ 7,980,000
1605	35	2	2	2	111	Bloqueado
1704	38	2	2	2	116	\$ 6,850,000
1705	63	2	2	2	139	\$ 7,850,000
1804	43	2	2	2	121	\$ 7,100,000
1805	63	2	2	2	139	\$ 7,880,000
1905	52	2	2	2	128	\$ 7,420,000
2005	46	2	2	2	122	\$ 7,180,000
2104	38	2	2	2	116	\$ 6,970,000
2105	52	2	2	2	128	\$ 7,480,000
2205	63	2	2	2	139	\$ 8,000,000
2303	24	2	2	2	102	\$ 6,472,300
2304	32	2	2	2	110	\$ 6,760,000
2404	63	2	2	2	141	\$ 8,180,000
2505	41	2	2	2	117	\$ 7,110,000
2601		2	2	2	76	\$ 5,310,000
2604	51	2	2	2	129	\$ 7,700,000
2701		2	2	2	76	\$ 5,340,000
2705	65	2	2	2	141	\$ 8,240,000
2804	47	2	2	2	125	\$ 7,765,500
2805	37	2	2	2	113	\$ 7,020,000
2905	38	2	2	2	114	\$ 7,090,000
3101		2	2	2	76	\$ 5,460,000
3102		2	2	2	78	\$ 5,580,000
3201		2	2	2	76	\$ 5,490,000

						Esquema de Pago
Depto.	Jardin o Terraza	Cajones	Recámaras	Baños	M2 Totales	20% 10% 70%
3202		2	2	2	78	\$ 5,610,000
3203	12	2	2	2	90	\$ 5,960,000
3204	94	2	3	3	344	\$ 19,220,000
3301		2	2	2	76	\$ 5,520,000
3302		2	2	2	78	\$ 5,640,000
3303		2	2	2	224	\$ 12,220,000
3403		2	2	2	101	\$ 7,030,000
3501		2	2	2	76	\$ 5,580,000
3502		2	2	2	78	\$ 5,700,000
3503		2	2	2	101	\$ 7,060,000
3601		2	2	2	76	\$ 5,610,000
3603		2	2	2	78	\$ 5,730,000
3701		2	2	2	76	\$ 5,640,000
3702		2	2	2	78	\$ 5,760,000
3703		2	2	2	78	\$ 5,760,000
3704		2	2	2	78	\$ 5,760,000
3801		2	2	2	76	\$ 5,670,000
3802		2	2	2	78	\$ 5,790,000
3803		2	2	2	78	\$ 5,790,000
3901		2	2	2	76	\$ 5,700,000
3902		2	2	2	78	\$ 5,820,000
3903		2	2	2	78	\$ 5,820,000
4002		2	2	2	78	\$ 5,850,000
4003		2	2	2	78	\$ 5,850,000
4102		2	2	2	78	\$ 5,880,000
4103		2	2	2	78	\$ 5,880,000
4201		2	2	2	76	\$ 5,790,000
4203		2	2	2	78	\$ 5,910,000
4205		2	2	2	76	\$ 5,790,000
4301 PB/PA		2	2	2.5	152	\$ 12,720,000
4302 PB/PA		2	2	2.5	156	\$ 13,750,000
4303 PB/PA		2	2	2.5	156	\$ 13,320,000
4401 PB/PA		2	2	2.5	152	\$ 13,410,000
4402 PB/PA		2	2	2.5	156	\$ 13,940,000
4403 PB/PA		2	2	2.5	156	\$ 13,500,000

 En venta

 Reeventa Inversionista

 Se vende rentado