

# SUPERSTORE SALES - QUARTERLY

Year, Quarter, Month

Qtr 4

October

November

December

DASHBOARD

DATA

\$280.05K

Sum of Sales

\$229.74

Average of Sales

\$27.45K

Sum of Profit

15.88%

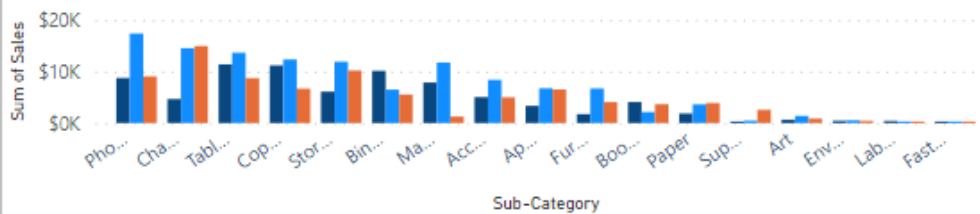
Average of Discount

4696

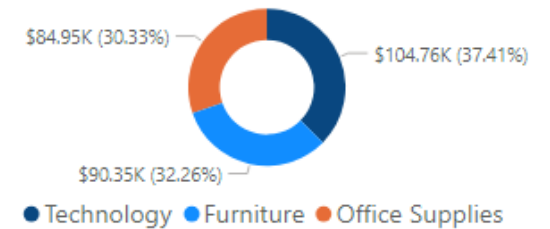
Sum of Quantity

Sum of Sales by Sub-Category and Month

Month ● 10 ● 11 ● 12

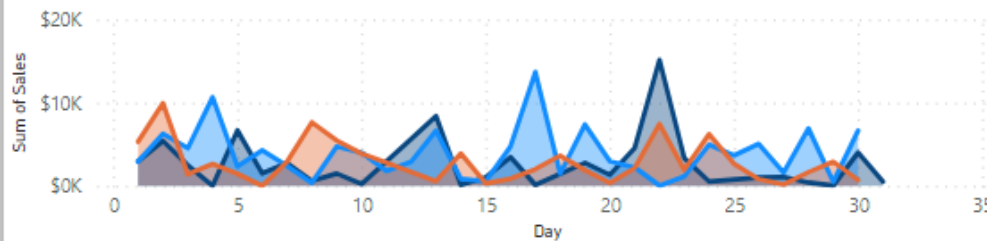


Sum of Sales by Category



Sum of Sales by Day and Month

Month ● 10 ● 11 ● 12



Customer Name	Sum of Sales	Region	City
Grant Thornton	\$8,167.42	South	Burlington
Dean percer	\$1,027.21	South	Charlotte
Ted Trevino	\$491.89	South	Chattanooga
Ross Baird	\$63.82	West	Denver
Keith Herrera	\$65.73	Central	Houston
Dean percer	\$2,437.67	South	Knoxville
<b>Total</b>	<b>\$62,735.93</b>		

# SUPERSTORE SALES - QUARTERLY

Year, Quarter, Month

Qtr 4

October

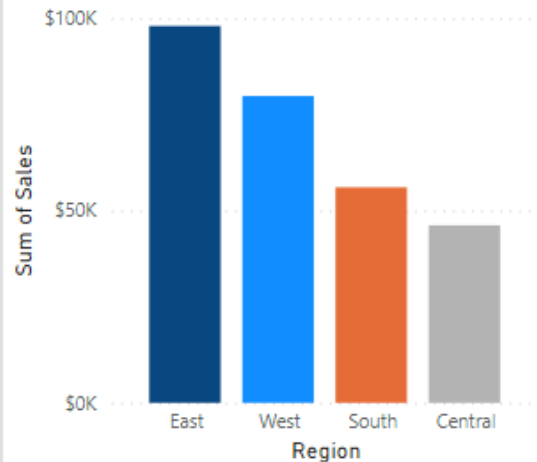
November

December

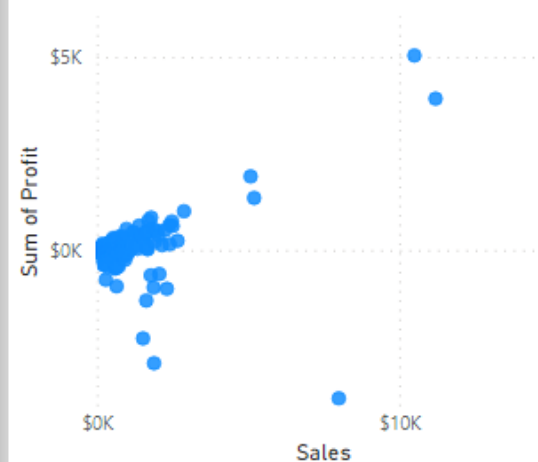
DASHBOARD

DATA

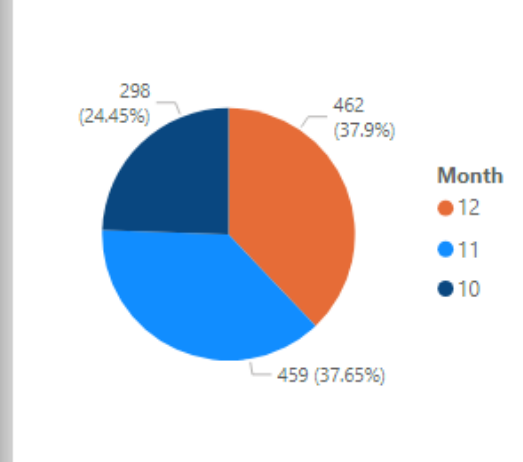
Sum of Sales by Region



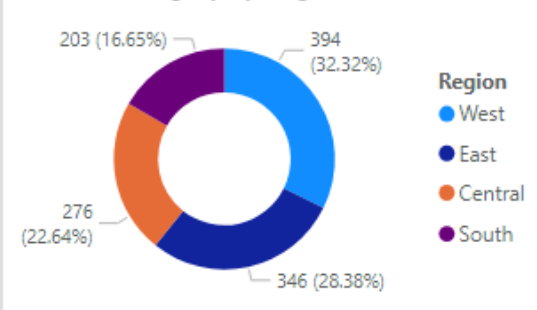
Sum of Profit by Sales



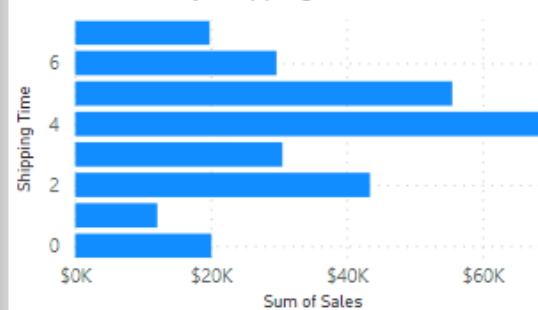
Count of Segment by Month



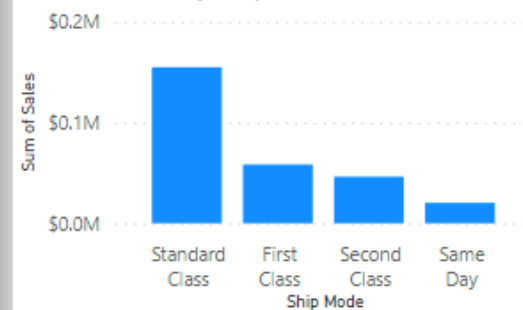
Count of Category by Region



Sum of Sales by Shipping Time



Sum of Sales by Ship Mode



## SUPERSTORE SALES - QUARTERLY

[illegible]