



# Formação Power BI Analyst

## Desafio de Projeto DIO



### Sales Report

Select the Date:

01/09/2013



01/12/2014



Total Revenue

118,73 Mi

Total Units Sold

1,13 Mi

Total Discounts

9,21 Mi

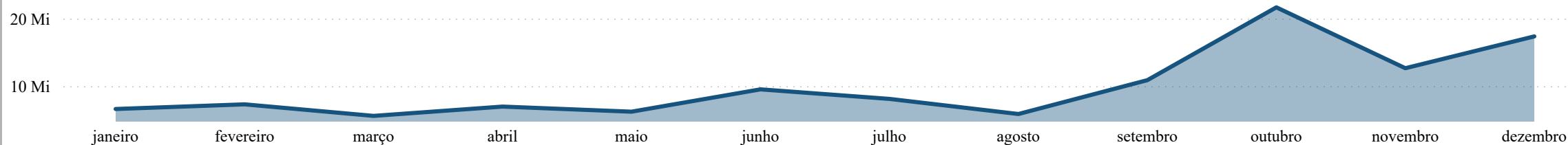
Total Gross Sales

127,93 Mi

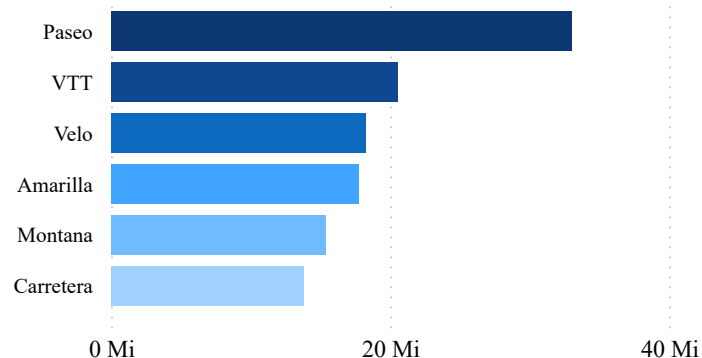
COGS

101,83 Mi

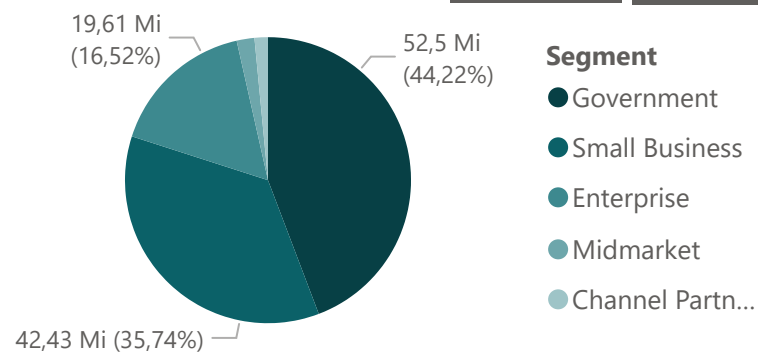
### Total Revenue by Month



### Total Revenue by Product



### Revenue x Segment




Pie Chart

Bar Chart

Map Chart

Three Map

### Revenue x Country





# Formação Power BI Analyst

## Desafio de Projeto DIO



### Profit Detail Report

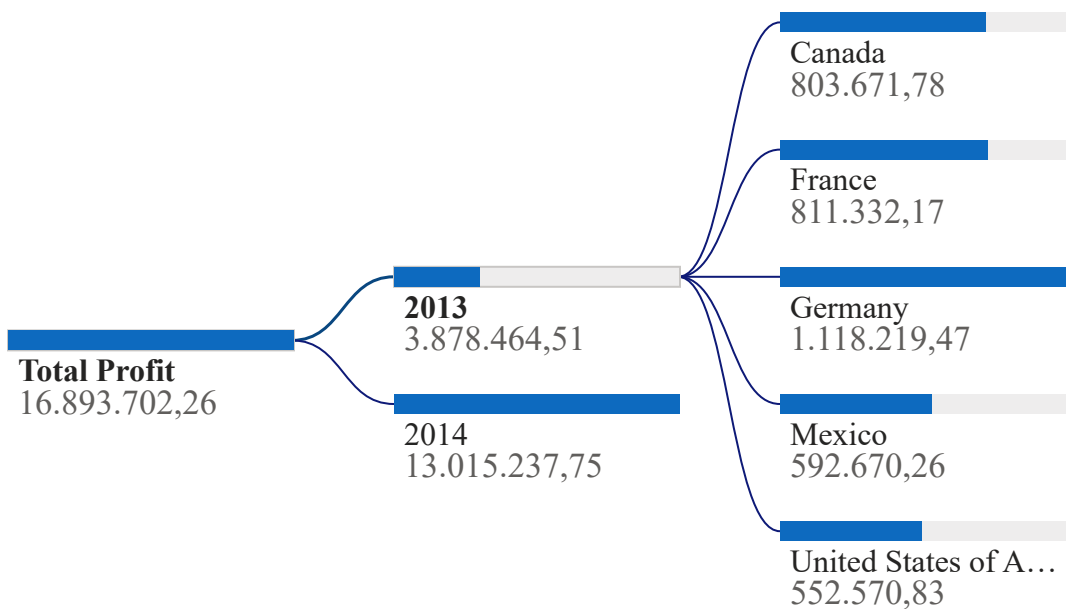
Selecionar tudo

2013

2014

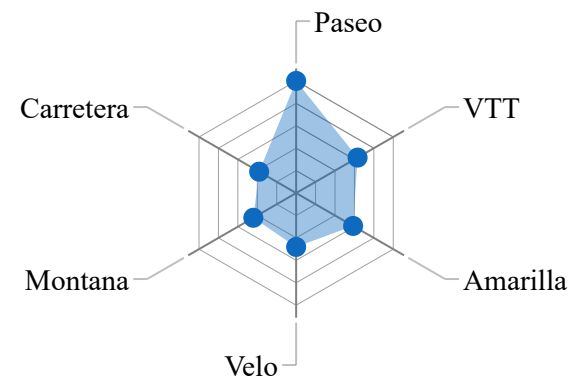
Ano x

Country x



### Total Profit por Product

Total Profit



### Total Profit by Segment

Government

Small Business

Channel...

Midmar...

### Total Profit by Quarter

Aumentar Diminuir Total

