




Chittagong University of Engineering & Technology

Chittagong-4349, Bangladesh

Ph. D./M. Phil./M.Sc. Engg./M. Engg./M.Sc. Program

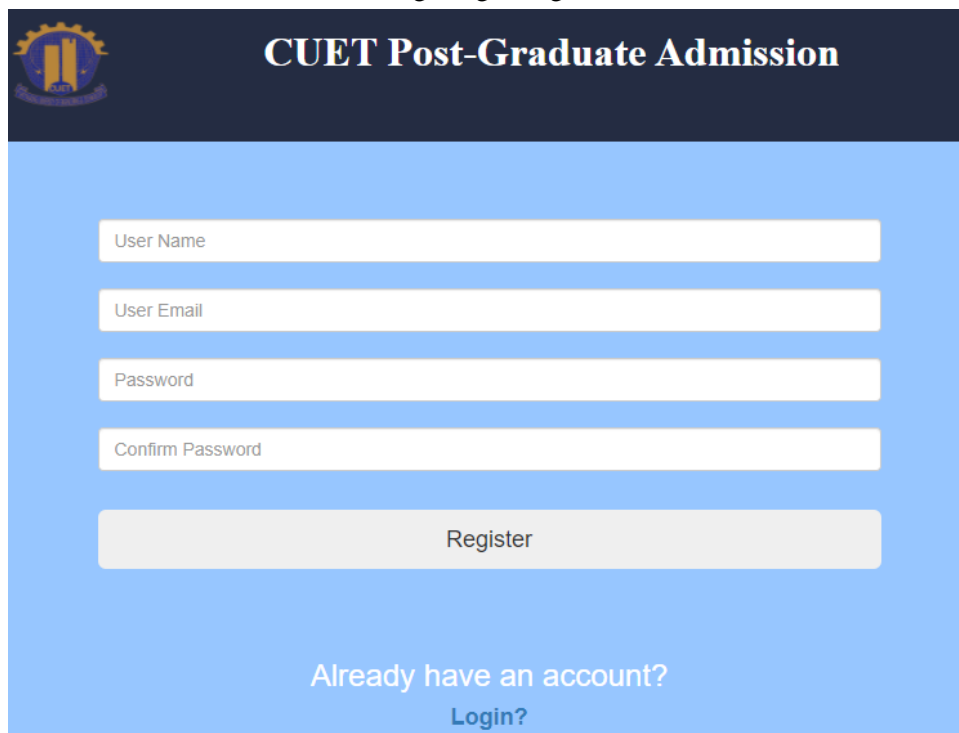
Applications are hereby invited through 'Online' in the link www.cuet.xyz/msc/ as per as link given via www.cuet.ac.bd/admission for admission into following Departments/Institutes as per schedule in the session 2020-21 at Chittagong University of Engineering & Technology (CUET):

1.Fill Campus Wide Login Page by email and password on www.cuet.xyz/msc/cwl.php. If you don't have login details register first using the Name, password and email. You cannot register into two accounts using same email. **You can not apply multiple applications using same account.** A mail providing all the details for login will be sent to your respective email address.



The login page features a dark blue header with the CUET logo and the text "CUET Post-Graduate Admission". Below the header, on a light blue background, are two white input fields labeled "User Email" and "Password". A grey "Sign In" button is positioned below these fields. Further down, the text "Don't have an account?" is followed by a blue link "Register First?". At the bottom, there are two smaller blue links: "Forgot Password?" and "Get Help".

Fig: Login Page.



The register page has a similar dark blue header with the CUET logo and the text "CUET Post-Graduate Admission". The light blue body contains four white input fields labeled "User Name", "User Email", "Password", and "Confirm Password". A grey "Register" button is located below the "Confirm Password" field. At the bottom, the text "Already have an account?" is followed by a blue link "Login?".

Fig: Register Page

2. After Login successfully, you will be taken to Dashboard page. There you can find details of submission status.



CUET Post-Graduate Admission

Dashboard	Apply	Notice	Help	Log out
-----------	-------	--------	------	---------

Dashboard

Application Status : Not Submitted!

User Name : Raju Ahmmed

Go to Application Page! [Apply Now?](#)


Registration done? Go to Preview Page! [Preview?](#)

Documents to be uploaded:

- a) Photo(100KB)-300×300 pixel on jpg, jpeg and png format.
- b) Signature(60 KB)-300×80 pixel on jpg, jpeg and png format.
- c) Academic Certificates(All Academic Certificates-Transcript and Certificates) in a single pdf then compress it in Zip,Tar, Rar format as less as 1 MB.
- d) NOC(for currently employed candidates) in png, jpg, doc, pdf format not more than 2 MB.
- e) Character Certificate of last organization) in png, jpg, doc, pdf format not more than 2 MB.
- f) Recommendation Letter(Mandatory for only PhD) in png, jpg, doc, pdf format not more than 2 MB.

Fig: Dashboard Page.

3. By clicking apply now, you can find the application page. Here is the personal information page. Carefully select the name of admission, admission type and department as always.



CUET Post-Graduate Admission Form

Helpline : (Office hour) or mail at kazishakib98@cuet.ac.bd

Dashboard	Apply	Notice	Help	Log out
-----------	-------	--------	------	---------

Personal Information

Name of the Admission	: Masters/ PhD Online Admission Form		
Name of the Admission	:	<input type="text" value="Select"/>	
Admission Type	:	<input type="text" value="Select"/>	
Mode of Admission	:	<input type="text" value="Select"/>	
Applicant's Name*	:	<input type="text"/>	
Father's Name*	:	<input type="text"/>	
Mother's Name*	:	<input type="text"/>	
Department for admission*	:	<input type="text" value="Select One"/>	
Date of Birth*	:	Day <input type="text" value="Select"/> Month <input type="text" value="Select"/> Year <input type="text" value="Select"/>	
Nationality*	:	<input type="text" value="Bangladeshi"/>	Religion : <input type="text" value="Select One"/>

Mailing Address[Avoid use of special characters. Ex: Bullet,'s(apostrophe s)]*

Care of

Village/Town/
Road/House/Flat

District

P.S./Upazila

Post Office

Post Code

Mobile Number*

Confirm Mobile*

NID no.*

☐ The above information is correct and I would like to Submit.

Fill the application with personal info Personal Info.

- Applicant's details
- Address
- Phone, E-mail, NID

4. Academic Qualification page is the next page.

- Academic Qualification (SSC, HSC, Graduation, Post-Graduation(optional)).

Dashboard	Apply	Log In	Notice	Help
Applicant's Academic Qualification:				
Academic Qualifications:				
SSC or Equivalent Level			HSC or Equivalent Level	
Examination	<input type="text" value="Select One"/>		Examination	<input type="text" value="Select One"/>
Board	<input type="text" value="Select One"/>		Board	<input type="text" value="Select One"/>
Roll No	<input type="text"/>		Roll No	<input type="text"/>
Result	<input type="text" value="Select"/>	GPA: <input type="text"/>	Result	<input type="text" value="Select"/>
Group/Subject	<input type="text" value="Others"/>		Group/Subject	<input type="text" value="Others"/>
Passing Year	<input type="text" value="Select One"/>		Passing Year	<input type="text" value="Select One"/>
Graduation/Equivalent Level				
Examination	<input type="text" value="Select One"/>		Subject	<input type="text" value="Select One"/>
Passed	<input type="text" value="Type if Passed Department & Institution was not in the list"/>		Result	<input type="text" value="Select One"/>
Subject/Degree	<input type="text"/>		Passing Year	<input type="text" value="Select One"/>
University/Institute	<input type="text" value="Select One"/>		Course	<input type="text" value="Select One"/>
			Duration	<input type="text"/>
<input type="checkbox"/> The above information is correct and I would like to Submit.				
<input type="button" value="Next"/>				

5. Fill up the Research/Publication page:

- Research Interest
- Tentative Supervisor name and email (If any) (For PhD only)

6.Experience Details:

- Post/Designation
- Org. Name, Length of service, Responsibility

7. Reference (If any):

- Name
- Affiliation
- Email

Graduation/Equivalent Level			
Examination	Select One	Subject	Select One
Passed	Type if Passed Department & Institution was not in the list	Result	Select One
Subject/Degree		Passing Year	Select One
University/Institute	Select One	Course	Select One
		Duration	
Post Graduation/Equivalent Level			
Examination	Select One	Subject	Select One
Passed	Type if Passed Department & Institution was not in the list	Result	Select One
Subject/Degree		Passing Year	Select One
University/Institute	Select One	Course	Select One
		Duration	
Research/Publication			
Research Interest		Tentative Supervisor name (For PhD only)	
Publication Type, Titles & info		Number of Publication	
Latest Professional Experience <input type="checkbox"/> If applicable (Please fill up latest Experience first)			
Designation/Post Name		Organization Name	
Length of Service	Day Month Year to Day Month Year	Responsibilities	
	<input type="checkbox"/> Presently Working		
Reference 1 (Mandatory for PhD Students)			
Reference Name		Referee Organization Name, Address	
Mobile No			
Reference 2 (Mandatory for PhD Students)			
Reference Name		Referee Organization Name, Address	
Mobile No			
<input type="checkbox"/> The above information is correct and I would like to Submit. <input type="button" value="Next(Check Preview)"/>			
For any inconvenience, please send email to lic@cueta.ac.bd			

Fig : Reference page


3. Check the preview (If one has anything to rectify go back and correct it, the info will be updated).

 CUET Post-Graduate Admission Home					
Application Preview					
Name of the Admission :					
Applicant's Name :					
Father's Name :					
Mother's Name :					
Date of Birth : //					
Gender :					
Nationality :					
National ID :					
Religion :					
Mailing Present Address			Permanent Address:		
Care of:			Care of:		
Village/Town/Road/House/Flat:			Village/Town/Road/House/Flat:		
District:			Home District:		
P.S./Upazila:			P.S./Upazila:		
Post Office:			Post Office:		
Post Code:			Post Code:		
Contact Mobile :					
Email :					
Academic Qualifications:					
Examination	Board/University	Roll	Result	Group/Subject	Year
			/		
			/		
			/		
			/		
Research/Publication:					
Research Interest	Tentative Supervisor name (For PhD only)	Number of Publication	Publication Type, Titles & info		

Fig. Preview Page

9. Upload the mentioned files in correct format and limit.

- Photo(100KB)-300×300 pixel on jpg, jpeg and png format.
- Signature (60 KB)-300×80 pixel on jpg, jpeg and png format.
- Academic Certificates (All Academic Certificates-Transcript and Certificates) in a pdf to **Zip,Tar, Rar format as less as 1 MB.**
- NOC (for currently employed candidates) in png, jpg, doc, pdf format not more than 2 MB.
- Character Certificate of last organization) in png, jpg, doc, pdf format not more than 2MB.
- Recommendation Letter (Mandatory for only PhD) in png, jpg, doc, pdf format not more than 2 MB.



CUET Post-Graduate Admission Form

Helpline : (Office hour) or mail at kazishakib98@cuet.ac.bd

Dashboard	Apply	Notice	Help	Log Out
-----------	-------	--------	------	---------

Applicant's Uploads:

Photo & Signature:
Photo must be 300 X 300 pixel (width X height) [.jpg format] , file name should be photo.jpg and file size not more than 100 KB (Minimum 4KB) and Signature must be 300 X 80 pixel (width X height) [.jpg format] , file name should be signature.jpg and file size not more than 60 KB (Minimum 3KB). Colour Photo is a must

All certificate should be in a single pdf and name that pdf should be certificate.pdf [max pdf size 1MB]

Character Certificate,NOC should be in pdf and name that pdf should be certificate.pdf,noc.pdf [max pdf size 1MB]

Avoid the use of special characters in file name. Ex: Bullet,'s(apostrophe s)

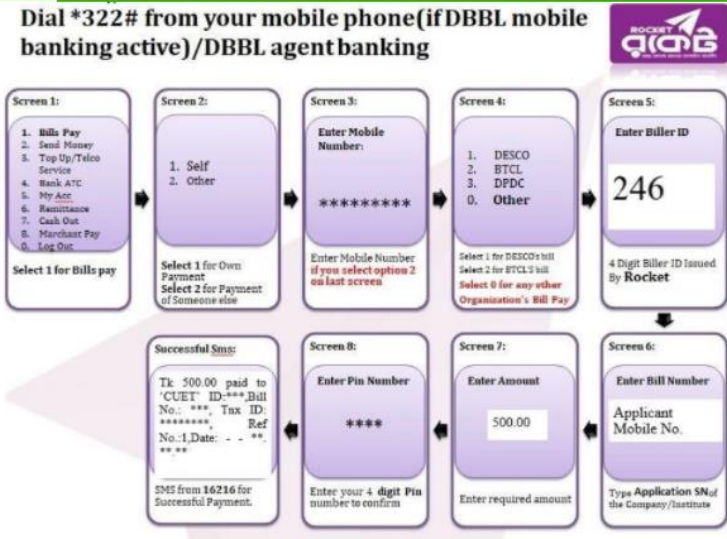
Upload Photo(.png/.jpg)	:	Choose File	No file chosen
Upload Signature(.png/.jpg)	:	Choose File	No file chosen
Upload Academic Certificates (.zip format)	:	Choose File	No file chosen
Last Institution Character Certificate(.pdf format)	:	Choose File	No file chosen
NOC(Optional)(.pdf format)	:	Choose File	No file chosen
Proposal Manuscript (Optional , upload If required)(.pdf format)	:	Choose File	No file chosen

☐ I declare that the information provided in this form are correct, true and complete to the best of my knowledge and belief. If any information is found false, incorrect, incomplete or if an ineligibility is detected before or after the examination, any action can be taken against me by the Authority including cancellation of my candidature.

Submit the Application

10. Payment must be included for successfully submitting application. Payment must be done with rocket (Biller ID- 246) shown. Give transaction id to verify. Applicants have to pay the fee Tk. 500.00 (Five Hundred).

Dial *322# from your mobile phone(if DBBL mobile banking active)/DBBL agent banking



The flowchart shows the steps for payment via the Rocket Mobile App:

- Screen 1:** Bills Pay, Send Money, Top Up/Telco Service, Bank A/C, My Acc, Remittance, Cash Out, Merchant Pay, Log Out. Select 1 for Bills pay.
- Screen 2:** 1. Self, 2. Other. Select 1 for Own Payment, Select 2 for Payment of Someone else.
- Screen 3:** Enter Mobile Number: *****. Enter Mobile Number if you select option 2 on last screen.
- Screen 4:** 1. DESCO, 2. BTCL, 3. DPDC, 0. Other. Select 1 for DESCO's bill, Select 2 for BTCL's bill, Select 0 for any other Organization's Bill Pay.
- Screen 5:** Enter Biller ID: 246. 4 Digit Biller ID Issued By Rocket.
- Screen 6:** Enter Bill Number, Applicant Mobile No., Type Application SN of the Company/Institute.
- Screen 7:** Enter Amount: 500.00. Enter required amount.
- Screen 8:** Enter Pin Number: ****. Enter your 4 digit Pin number to confirm.
- Successful Sms:** Tk. 500.00 paid to 'CUET' ID-***. Bill No.: ***, Txn ID: *****, Ref No.:1, Date: - - **, ** **.

Payment Verification

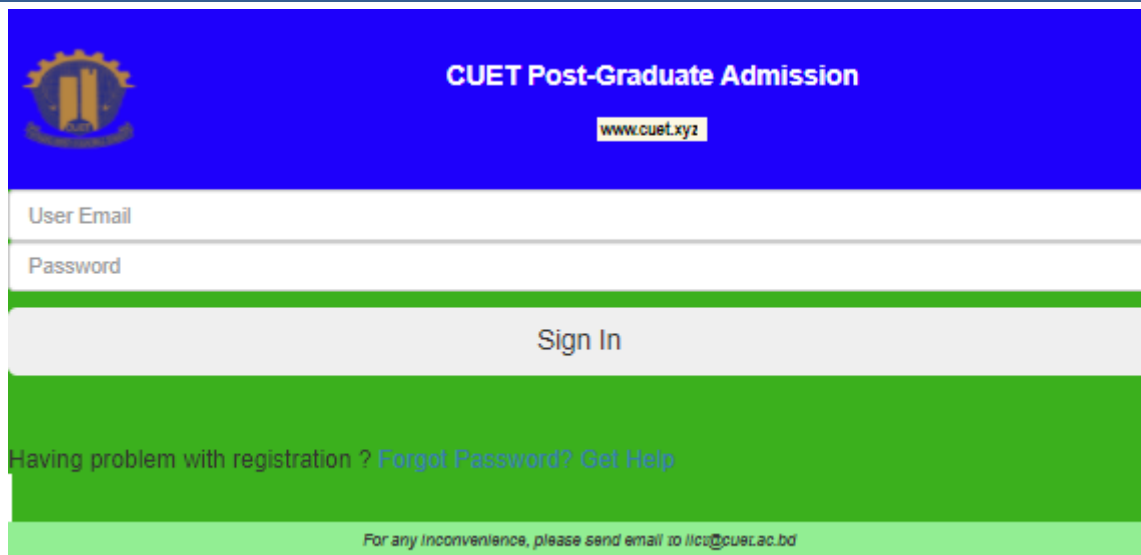
DO NOT USE Rocket Mobile APP , Dial *322# for payment

Rocket Transaction ID

Confirm Payment & Submit

For any inconvenience, please send email to kazishakib98@cuet.ac.bd

11. After successfully registering applicants can check the dashboard and check the payment status and info in Dashboard and logout using the logout link. The user email is the same as the registered email and password is the one provided when registered. If forgotten by clicking forget password, the password will be delivered to respective mail.



The image shows the login page for CUET Post-Graduate Admission. It features a blue header with the CUET logo and the text 'CUET Post-Graduate Admission' and 'www.cuet.xyz'. Below the header are input fields for 'User Email' and 'Password', followed by a 'Sign In' button. At the bottom, there are links for 'Having problem with registration? Forgot Password? Get Help' and a footer note: 'For any inconvenience, please send email to hcu@cucl.ac.bd'.

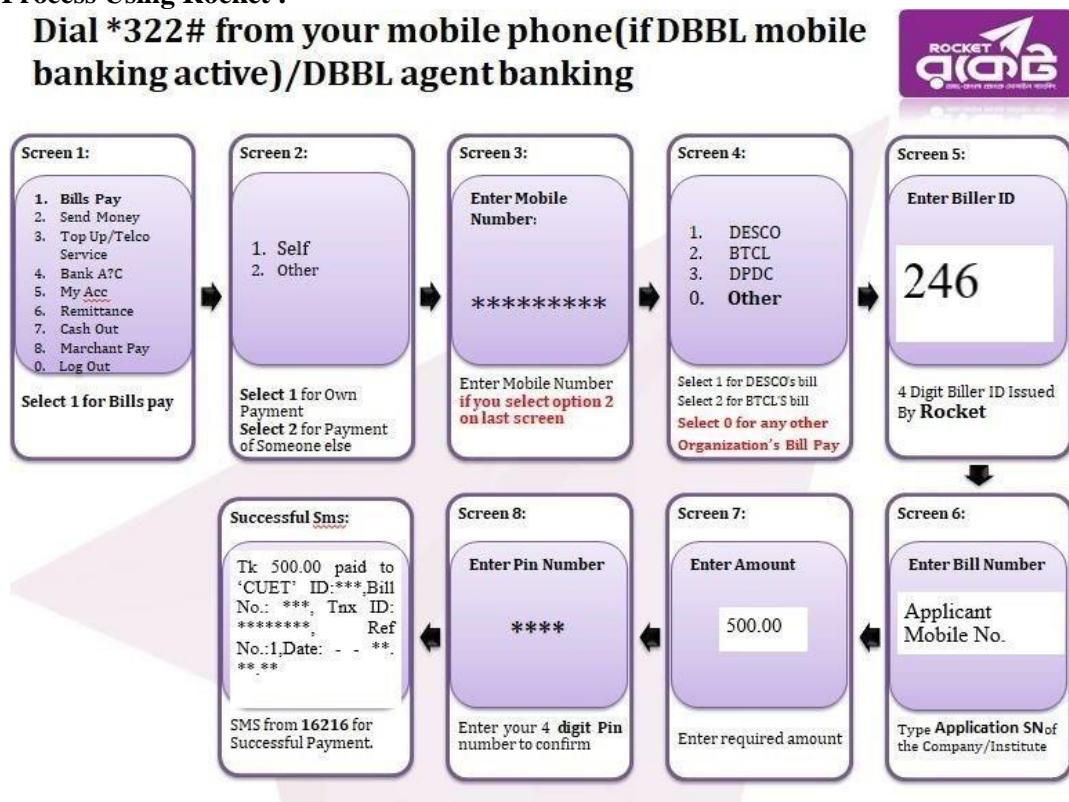
©2020 Chittagong University of Engineering & Technology All Rights Reserved.

12. You will be shown status in dashboard and can check the info provided in preview, and transaction can be verified and entered for correctly registering the admission form if it was not updated earlier.

Qualification and condition for admission (as full time/part time) can be downloaded from the **website: www.cuet.ac.bd/admission**.

1. Payment Process Using Rocket :

Dial *322# from your mobile phone(if DBBL mobile banking active)/DBBL agent banking



Here Bill Number is the mobile number of the applicant.

FAQ:

Common Errors

1. I filled up the form with correct information and uploaded required files. Then I clicked the next button below the form to go to the Payment Verification page, but it redirected to the previous page without my information. This happened multiple times.

Ans: You have exceeded the certificate zip file limit. Make sure it is kept under 1 MB.

Advice: Use CamScanner app make the jpg files as a pdf and then compress.

Hopefully you will be able to complete the procedure. If you have further questions, mail or call @office time.

2. Sir, yesterday I submitted my master admission application according to the given online application form. After submitting my application, I face an inconvenience sign in. I have tried many times but could not sign and I can see my application number or id.

Ans: Please resubmit your application with the same Tnx-id(Transaction-id) and make sure when you submitted your application, there was no "Fatal Error" Message. If so, please make sure your data does not have following anomalies:

1) Do not use Bullet.

2) Don't use quotation mark such as ' or ".

3) Please submit your recent publications only (2 publications only).

If you face further problem make sure to mail kazishakib98@cuet.ac.bd write back or call @office time.

3. Dear sir, I want to get my post-graduation from CUET. Now I desperately need some information from you.

a. In the application, the certificates need to be uploaded. Should I upload from jsc to honor's all certificates?

b. As I just completed my graduation from national university, till now I have not get my honor's certificate. Is it okay to upload only Result sheet?

c. And For MSc admission, should I take character certificate from my graduation university?

Would you please clear my hesitation about the instructions of admission? I will remain ever grateful to you.

Ans: (a) You need to upload SSC to Undergraduate/Postgraduate Equivalent certificates.

(b) You need to get your honor's certificate and must upload it as in admission process, this is a must.

© Character certificate should be taken from Last attended university.