






Performance Rating of Applicants through Global Aptitude Test for Indian Institutes(PRAGATII)-2022 Examination
ADMIT CARD - PROVISIONAL

Student ID	SII-A-00727265	Roll Number	1112466	
Candidate's Name	Kazi Tanvir	Gender	Male	
Country	Bangladesh	Date of Birth	16-May-2001	
Level of the course applied	Post Graduate	Candidate Signature		

Exam Details

Final Exam Date	31.07.2022 (Sunday)
Final Exam Timing	10:30 Hours (Local Time*) / 10:00 Hours (IST) / 04:30 Hours (GMT)
Reporting Time for Launching SEB	60 minutes before the Exam Start Time
Login Time for the Exam	30 minutes before the Exam Start Time
Duration of the Exam	90 minutes
Log in ID for the Final Exam	1112466
Password for the Final Exam	16-May-2001
Date & Time of the Webinar – 1	12-07-2022 & 10:30 Hours (Local Time*) / 10:00 Hours (IST) / 04:30 Hours (GMT)
Date & Time of the Webinar - II	16-07-2022 & 10:30 Hours (Local Time*) / 10:00 Hours (IST) / 04:30 Hours (GMT)
Date & Time of the MOCK TEST - I	23-07-2022 & 10:30 Hours (Local Time*) / 10:00 Hours (IST) / 04:30 Hours (GMT)
Date & Time of the MOCK TEST- II	27-07-2022 & 10:30 Hours (Local Time*) / 10:00 Hours (IST) / 04:30 Hours (GMT)
 Senior Director	

*Local Time is the approximate time derived from <https://greenwichmeantime.com/time/to/ist-gmt/> . Please refer to the Indian Standard Time (IST) and re-compute/re-verify the local time in your city before the Webinar, MOCK & FINAL examination, and attend accordingly.

Contact Details:

NTA Help Email Help Desk	pragatii@nta.ac.in
NTA Help Desk numbers	+91-011-4075 9000, +91-011-6922 7700
Technical Help Desk (available only on mock test & final exam days)	+91-9513850031 and +91-513850025
Whatsapp numbers-for sending messages	+91-8860745616, +91-8860035080, +91-8130136056, +91-7042298487

IMPORTANT INSTRUCTIONS FOR CANDIDATES

1. Admit Card is provisional, subject to satisfying the eligibility conditions as given at website: <https://pragatii.nta.ac.in/> This Admit Card contains four pages. Page 1 contains the Personal Details and Exam login credentials. Page 2 contains Important Instructions. Page 3 & 4 contain an "Advisory on Online examination".
2. Candidates are advised to download and print all the pages, read them carefully and follow the instructions strictly.
3. Candidates are required to appear in the exam in the online (internet based) mode on Laptop /Personal Computers only.
4. Candidates are required to make their own arrangements for Laptop/Personal Computers for appearing in the exam.
5. They will not be able to appear in the exam on Mobile Phones.
6. Candidates are not required to visit any exam centre for appearing in the exam. They can appear in the exam from their respective location(s).
7. They should sit in a place where they would be able to appear in the exam peacefully without any interruption during the duration of the exam.
8. Candidates must ensure that their laptops are fully charged and have stable internet connectivity, during the duration of the exam.
9. Candidates should make sure that their PCs/Laptops are camera and microphone enabled.
10. Candidates are required to log in as per timing mentioned on Admit Card. No candidate shall be permitted to report for the exam after the log-in time specified.
11. You will be able to submit the exam only 15 minutes before the close of the exam even if you have completed your exam earlier, since the SUBMIT button will get activated only at that time.
12. No candidate will be allowed to appear in the exam without Admit Card and valid ID proof.
13. Candidates will be permitted to keep with them their Admit Card, valid ID proof, one A-4 size blank sheet and drinking water in a transparent bottle only, during the exam.
14. Candidates are allowed to keep one A-4 size blank sheet of paper for doing rough work. They will be required to show both sides of the paper before the camera before the start of the exam or as and when asked to do so by the Proctor.
15. They will be required to show their Admit Card and ID proof before the camera of the Laptop/Personal Computer, when asked to do so, to establish their identity. Candidate must keep with himself/herself any one of the original and valid Photo Identification issued by the Government or any of its agencies such as Passport/Driving licence (With photograph) etc. All other ID/Photocopies of IDs even if attested/scanned photo of IDs in mobile phone will NOT be considered as valid ID Proof.
16. Candidates are expected to maintain the sanctity and integrity of the exam and not resort to any unfair means.
17. The Exam is remote Proctored. Candidates are advised to note that they will be under invigilation by Human Proctors during the exam, who will monitor their movements, the exam room environment and those on their screen.
18. At any point of time during the exam, if the Proctor finds any suspicious eye movements or any suspicious activities in the exam environment, candidate can be asked by the Proctor through Chat, to turn the Laptop/Webcam to show his/her surroundings to maintain the sanctity of the examination. Warning on Chat shall appear on the candidate's console on suspicious behaviour. If the candidate does not follow the instructions even after repeated warnings from the Proctor, the exam can be terminated by the Proctor. Candidates are required to keep a check on the Chat Window for any communication from the Proctor.
19. Candidates are advised to be in touch with the NTA website, i.e. www.nta.ac.in/ <https://pragatii.nta.ac.in/> for any updates regarding the exam. Candidates should also check their mailbox at the registered E-mail address and Whatsapp messages in their registered Mobile No. for latest updates and information regarding the exam.
20. If at any stage, it is found that the candidate has submitted multiple applications, his/her candidature will be cancelled.

ADVISORY FOR ONLINE EXAMINATION**WEBINAR**

Webinars will be organized as per details given on Page 1, to familiarize the candidates with the online exam process.

Candidates are advised to attend the webinar on either of the days or both the days in their own interest. Please click, copy paste the link given below on your browser for joining the webinar.

Webinar Dates & Time	10:00 Hours (IST)	15:00 Hours (IST)	20:15 Hours (IST)
Weblink for joining the webinar on 12th July 2022:	Day-1 Slot-1 Webinar	Day-1 Slot-2 Webinar	Day-1 Slot-3 Webinar
Weblink for joining the webinar on 16th July 2022:	Day-2 Slot-1 Webinar	Day-2 Slot-2 Webinar	Day-2 Slot-3 Webinar

MOCK TEST

Mock Tests have been organized on 23rd and on 27th July 2022. Timings are given on Page 1. Candidates can attempt either one or both of them. Appearance in at least one mock test is mandatory.

Deatils	Mock Test I (23.07.2022)	Mock test II (27.07.2022)
Log in ID for the MOCK Test	D11112466	D21112466
Password for the MOCK Test	16-May-2001	16-May-2001

Mock test is meant to familiarise the candidates with the procedure for taking the exam online so that they do not face any problem on the exam day.

It may be clearly understood that mock test is only for practice/familiarizing the candidates with the procedure for taking the online exam and is not the actual exam for assessment. Please note that log in ID and Password for the actual exam is given on Page 1.

Hardware and software specifications for appearing in the exam are as follows:

RAM	2 GB or above
Microphone	Built-in microphones are acceptable. External microphone is recommended
Web Camera	Webcam must have a minimum resolution of 640x480 @ 15 fps. Webcam maybe internal or external and connected to the computer
Recommended Internet Speed	1 Mbps or more – dedicated and continuous connectivity. Wired or wireless networks Processor: 2 core or above.
OS	Windows 10 (Pro, Enterprise, and Education editions) OR Windows 8/8.1 (32-bit and 64-bit) (all editions) OR Windows 7 (32-bit and 64-bit) (all editions)
Other Software Needed	Latest version of Chrome & .Net Version 4.5.2 or above should be pre-installed
Exam Browser	‘Secured Exam Browser’ link shall be provided and to be installed before Mock Test & Final Test.

How to log in

- Candidates are required to download the Secured Exam Browser (SEB) from the website <https://pragatii.nta.ac.in/> for appearing in the test. They will be able to download the Secured Exam Browser (SEB) from the said site only from 14th July'22 onwards.
- Log in ID and password for logging into the main Exam is given on Page No. 1 and for logging in the mock test is given above on page 3.
- Candidates can log in at the SEB at the appointed time on the mock test/ exam day, using the Log in ID and password.**
- Once logged in, they are required to follow the instructions on the screen

Specific Do's and Don'ts:

1. Do not move from **your** seats, during the exam. **You** cannot take bio breaks during the duration of the exam.
2. You should sit facing the screen throughout the exam and should not look sideways or down.
3. You are not allowed to keep mobile phones, digital watches, or any other electronic devices with you during the exam.
4. You are not permitted to wear sunglasses/headphones.
5. You should take the exam, seated in a room where there is sufficient light. You have to ensure you are the only person in the room during the exam and there is no disturbance. Do not entertain any other person in the room.
6. Do not contact/talk to anyone or take the assistance from anyone during the exam.
7. Do not keep any text or bits of paper or any material/notes with you during the exam.
8. Do not access any other site/screen on your laptop/Personal computers during the exam.
9. Do not try to log in from multiple devices.
10. Do not google or search from any other source.
11. Do not lip-sync or read the questions aloud.
12. Do not cover your face with hair/mask/clothing or anything else.
13. Do not have any background noise/voices/music//TV.
14. You are not allowed to have food/beverage during the exam except water.
15. Do not use F5 or toggle between applications.

Violation of any of the instructions mentioned above will be treated as Unfair Means and may result in disqualification/cancellation of the candidature. Candidates are required to strictly adhere to the instructions, rules and regulations. No candidate should adopt any unfair means or indulge in any unfair practice.
