

# Student's Performance Report

Gender Name



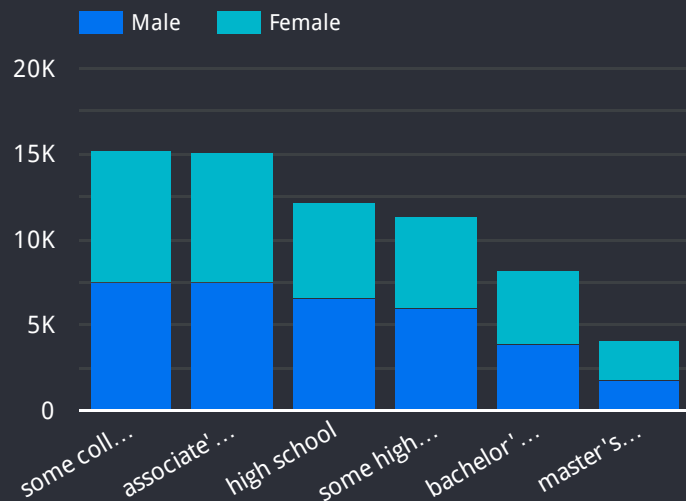
race\_ethnicity



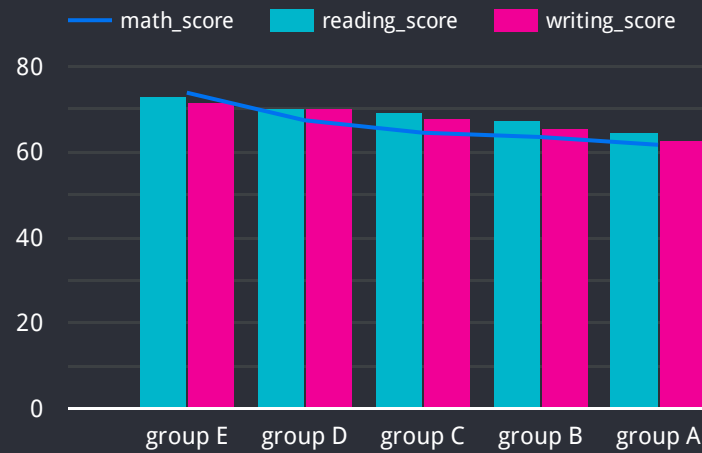
parental\_level\_of\_education



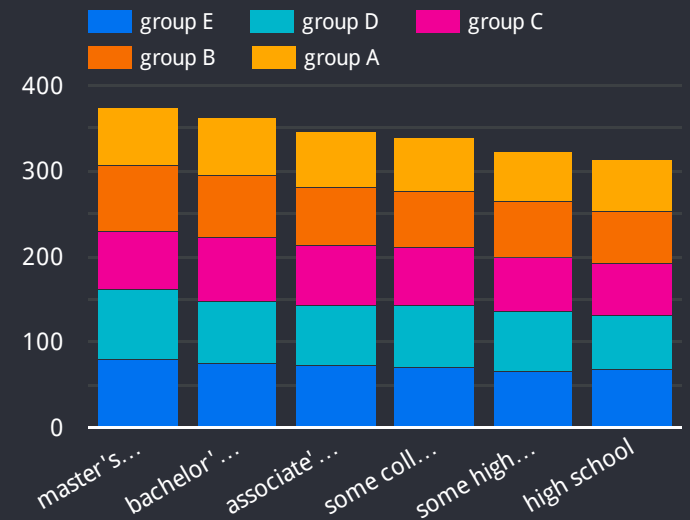
Level of Education of Gender by Math Score



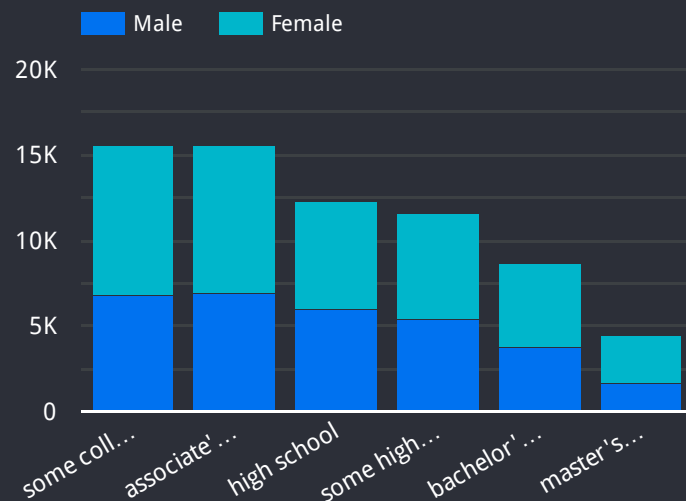
Race Ethnicity by MRW- Score



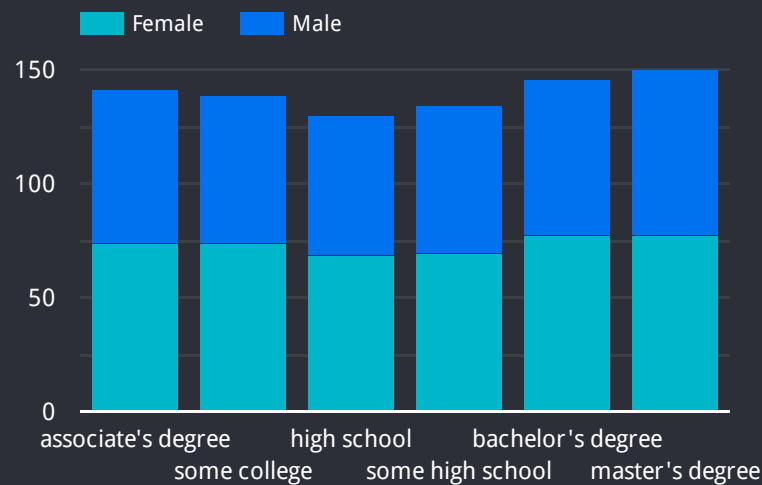
Writing Score by level of Education and Race Ethnicity



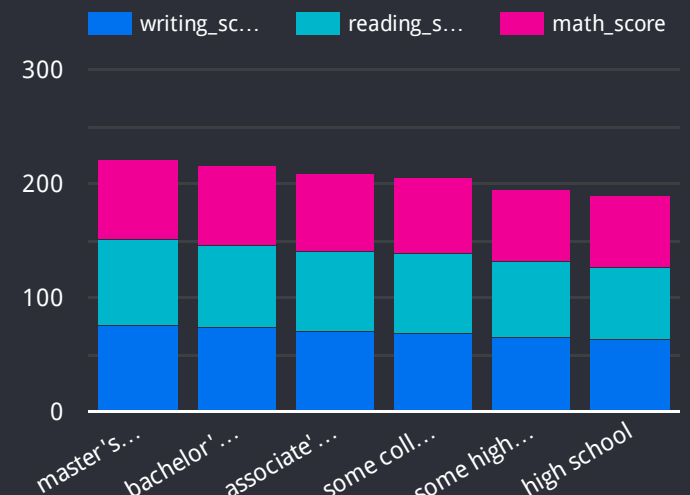
Level of Education of Gender by Writing Score



Level of Education of Gender by Reading Score



Level of Education by MRW - Score



# Student's Performance Report

Gender Name



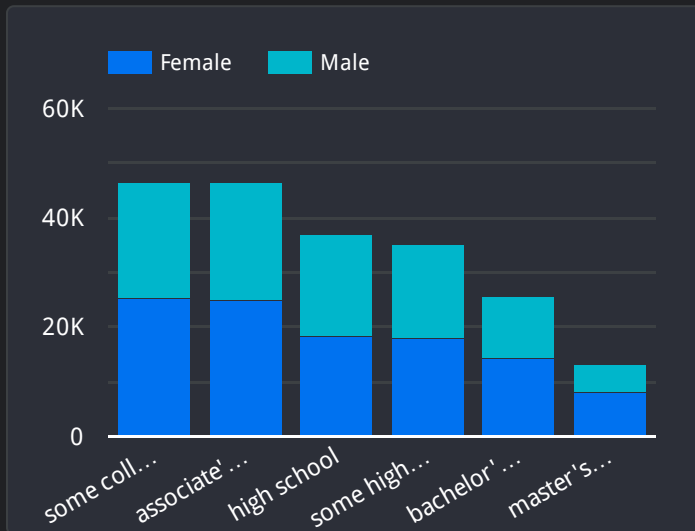
race\_ethnicity



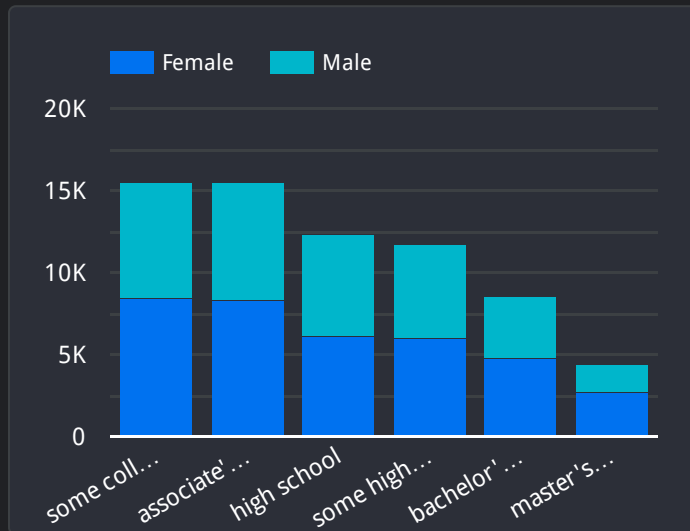
parental\_level\_of\_education



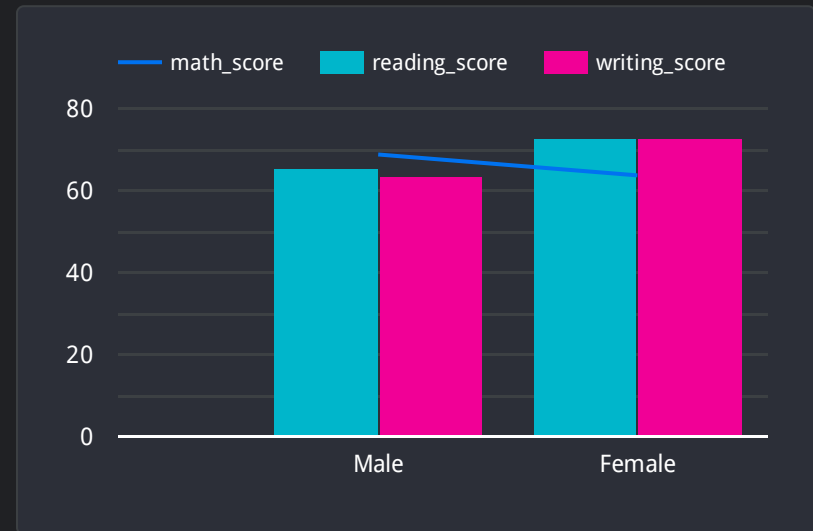
Level of Education of Gender by Total Score



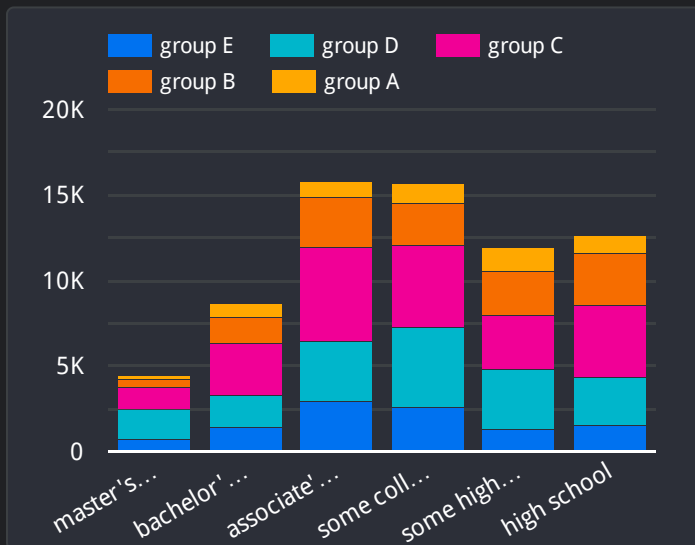
Level of Education of Gender by Average Score



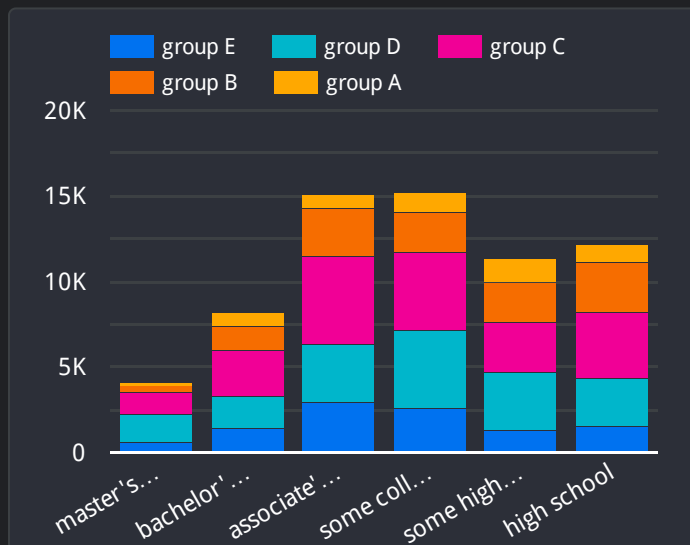
Gender by MRW- Score



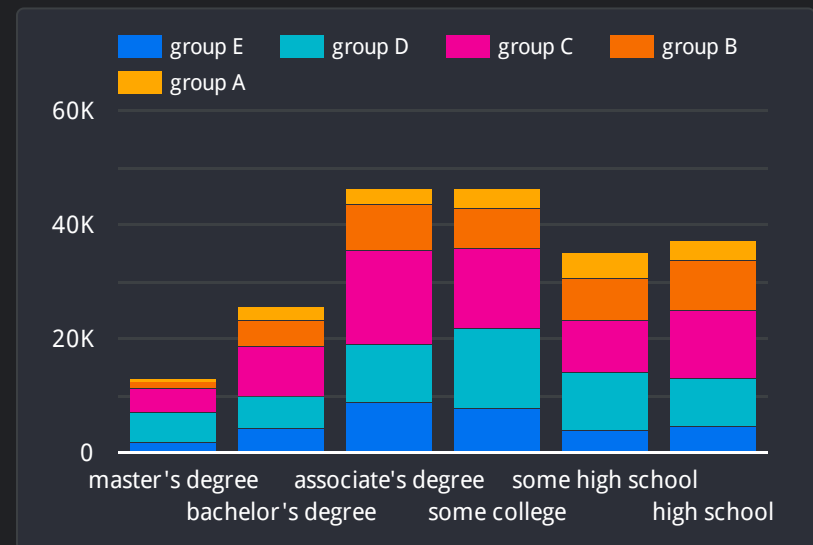
Reading Score by level of Education and Race Ethnicity



Math Score by level of Education and Race Ethnicity



Total Score by level of Education and Race Ethnicity



# Student's Performance Report

Gender Name



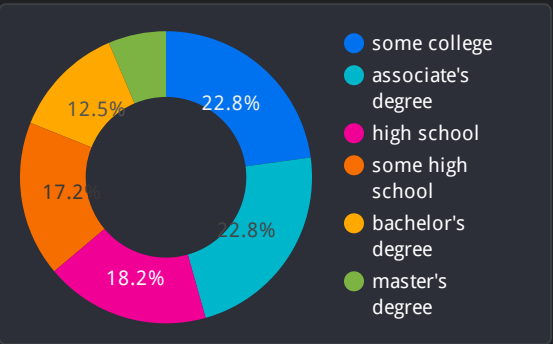
race\_ethnicity



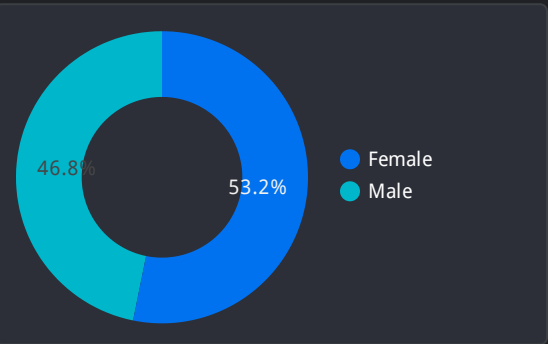
parental\_level\_of\_education



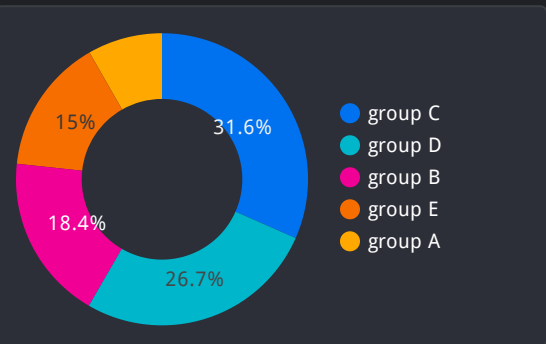
level of Education by Total Score



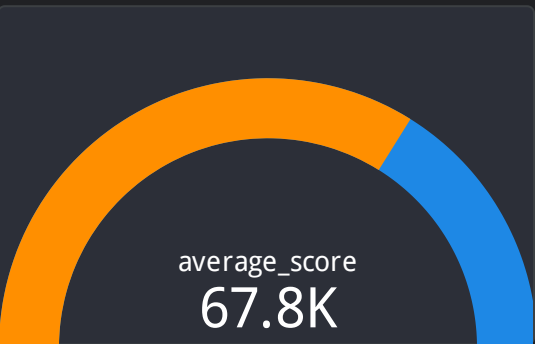
Gender by Total Score



Group's by Total Score



average\_score



	Gender...	race_eth...	reading_sc...	math_score ▾	writi...	reading...	average_score	total_score
1.	Female	group C	<div></div>	<div></div>	<div></div>	<div></div>	<div></div>	<div></div>
2.	Male	group C	<div></div>	<div></div>	<div></div>	<div></div>	<div></div>	<div></div>
3.	Male	group D	<div></div>	<div></div>	<div></div>	<div></div>	<div></div>	<div></div>
4.	Female	group D	<div></div>	<div></div>	<div></div>	<div></div>	<div></div>	<div></div>
5.	Female	group B	<div></div>	<div></div>	<div></div>	<div></div>	<div></div>	<div></div>
6.	Male	group B	<div></div>	<div></div>	<div></div>	<div></div>	<div></div>	<div></div>
7.	Male	group E	<div></div>	<div></div>	<div></div>	<div></div>	<div></div>	<div></div>
8.	Female	group E	<div></div>	<div></div>	<div></div>	<div></div>	<div></div>	<div></div>
9.	Male	group A	<div></div>	<div></div>	<div></div>	<div></div>	<div></div>	<div></div>
1...	Female	group A	<div></div>	<div></div>	<div></div>	<div></div>	<div></div>	<div></div>

1 - 10 / 10 < >

total\_score Funnel

