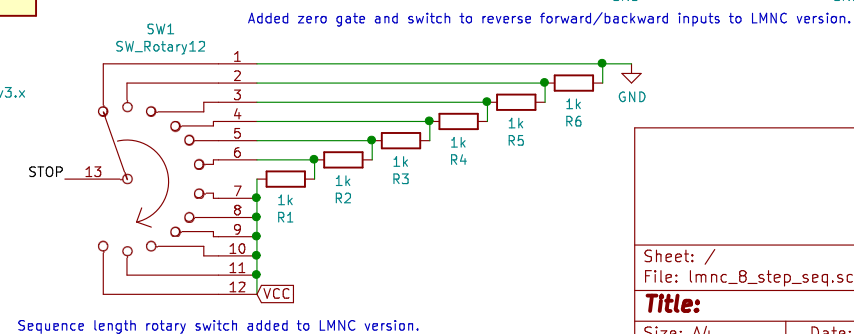
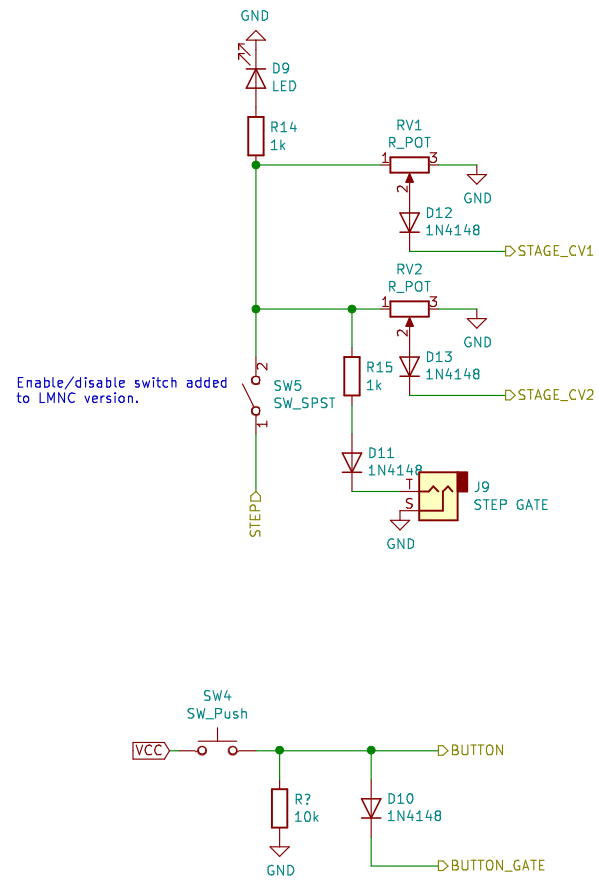


Added input protection Schottkys to ground , probably not necessary (Arduino has protection diodes) but I feel better with them there.. Note LMNC version had pull down resistors between series diodes and jacks, probably not right.



Sheet: /		File: lmc_8_step_seq.sch	
Title:			
Size: A4	Date:	Rev:	
KiCad E.D.A. eeschema 5.1.5-52549c584ubuntu18.04.1		Id: 1/9	



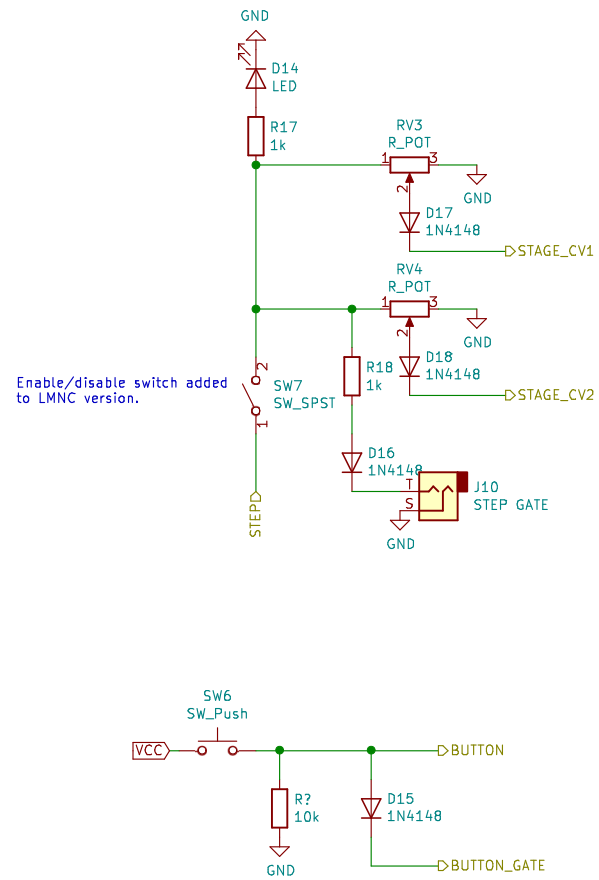
Sheet: /Stage 1/
File: stage.sch

Title:

Size: A4
KiCad E.D.A. eeschema 5.1.5-52549c584ubuntu18.04.1

Date:

Rev:
Id: 2/9



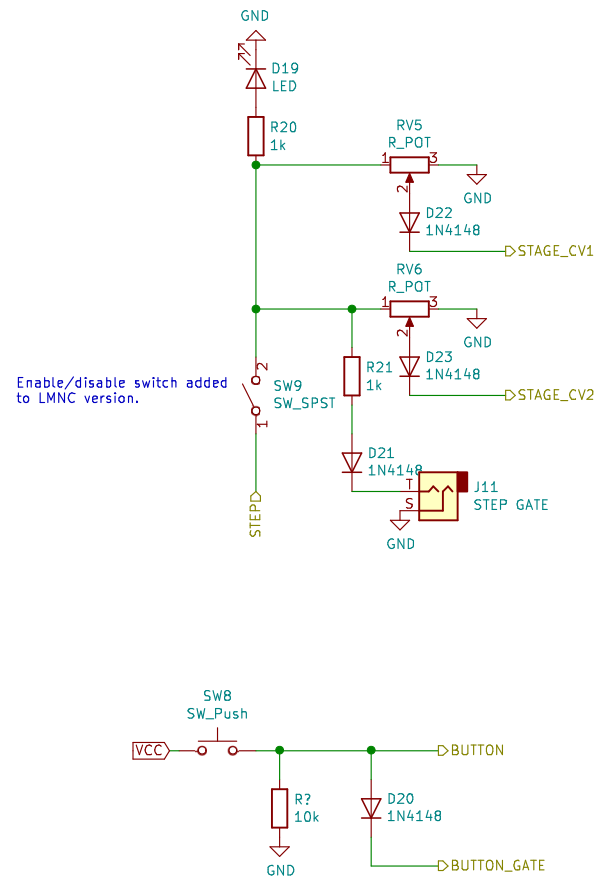
Sheet: /Stage 2/
File: stage.sch

Title:

Size: A4
KiCad E.D.A. eeschema 5.1.5-52549c584ubuntu18.04.1

Date:

Rev:
Id: 3/9



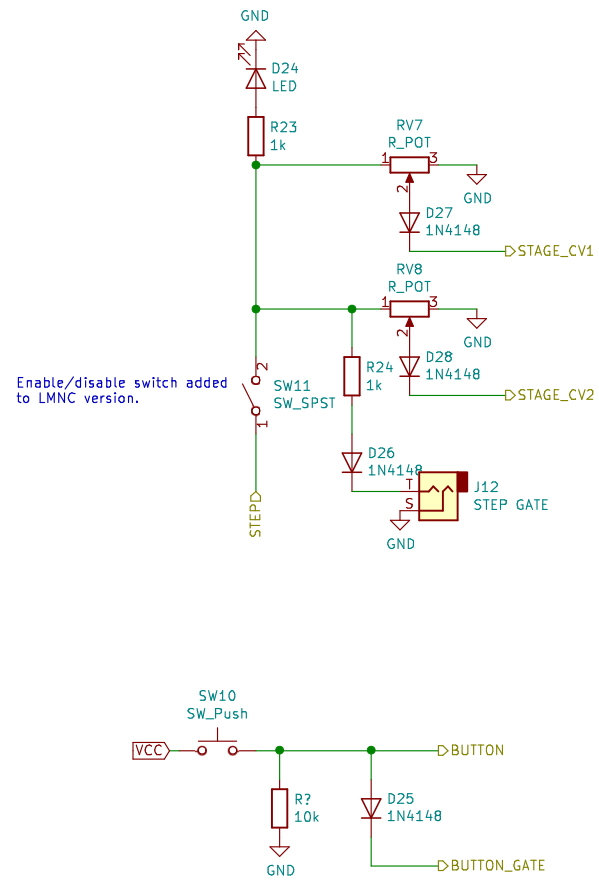
Sheet: /Stage 3/
File: stage.sch

Title:

Size: A4
KiCad E.D.A. eeschema 5.1.5-52549c584ubuntu18.04.1

Date:

Rev:
Id: 4/9



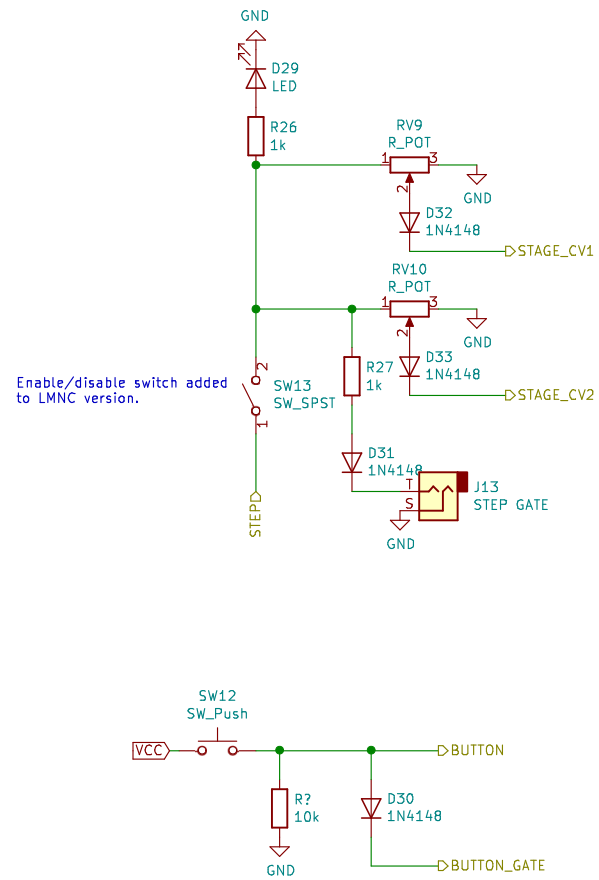
Sheet: /Stage 8/
File: stage.sch

Title:

Size: A4
KiCad E.D.A. eeschema 5.1.5-52549c584ubuntu18.04.1

Date:

Rev:
Id: 5/9



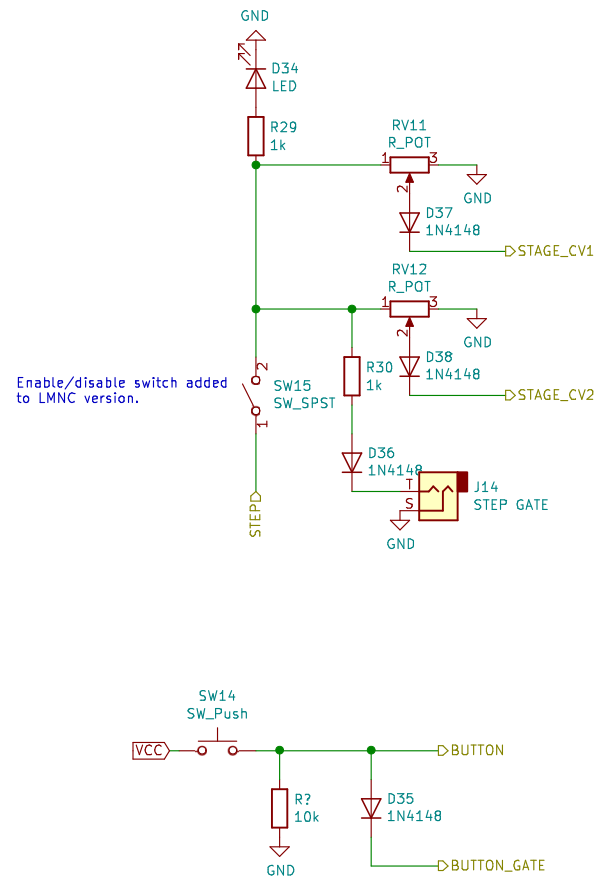
Sheet: /Stage 4/
File: stage.sch

Title:

Size: A4
KiCad E.D.A. eeschema 5.1.5-52549c584ubuntu18.04.1

Date:

Rev:
Id: 6/9



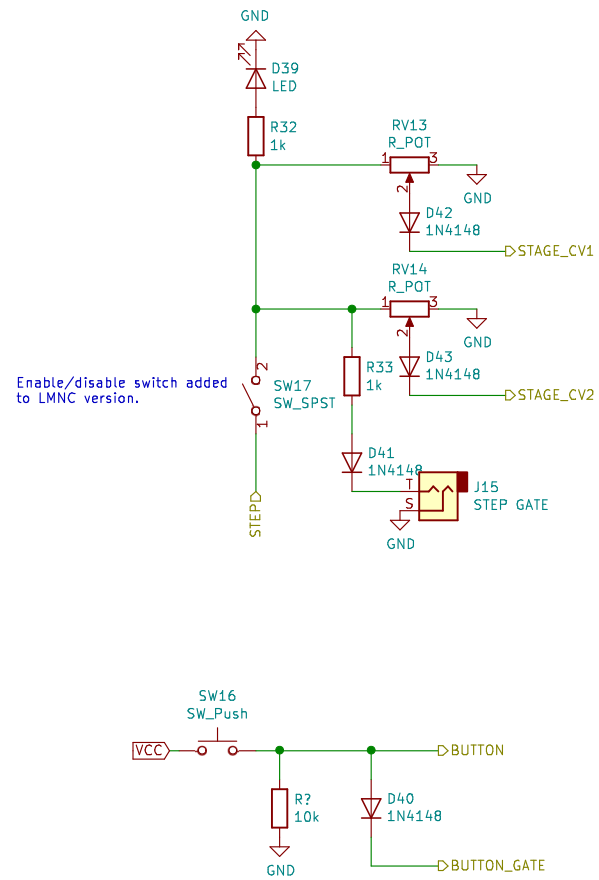
Sheet: /Stage 5/
File: stage.sch

Title:

Size: A4
KiCad E.D.A. eeschema 5.1.5-52549c584ubuntu18.04.1

Date:

Rev:
Id: 7/9



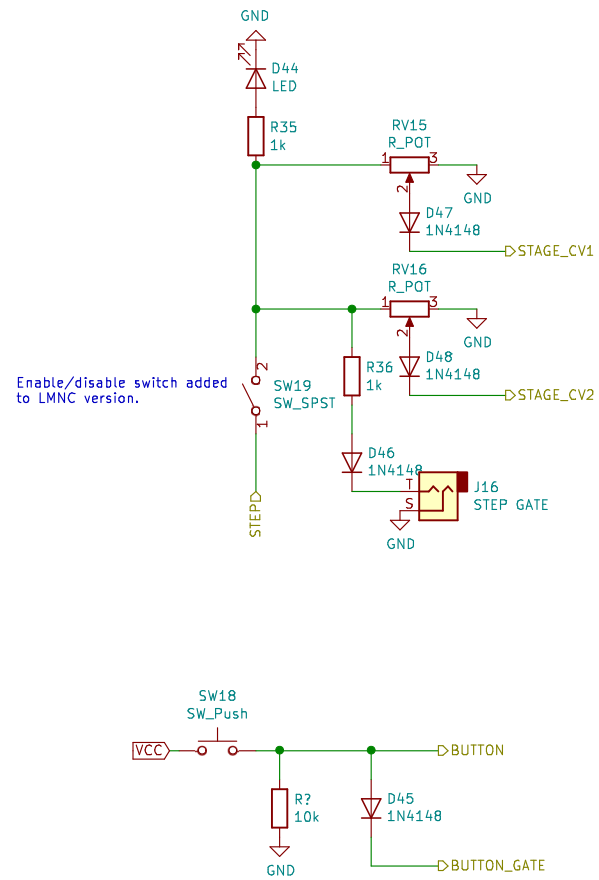
Sheet: /Stage 6/
File: stage.sch

Title:

Size: A4
KiCad E.D.A. eeschema 5.1.5-52549c584ubuntu18.04.1

Date:

Rev:
Id: 8/9



Sheet: /Stage 7/
File: stage.sch

Title:

Size: A4
KiCad E.D.A. eeschema 5.1.5-52549c584ubuntu18.04.1

Date:

Rev:
Id: 9/9