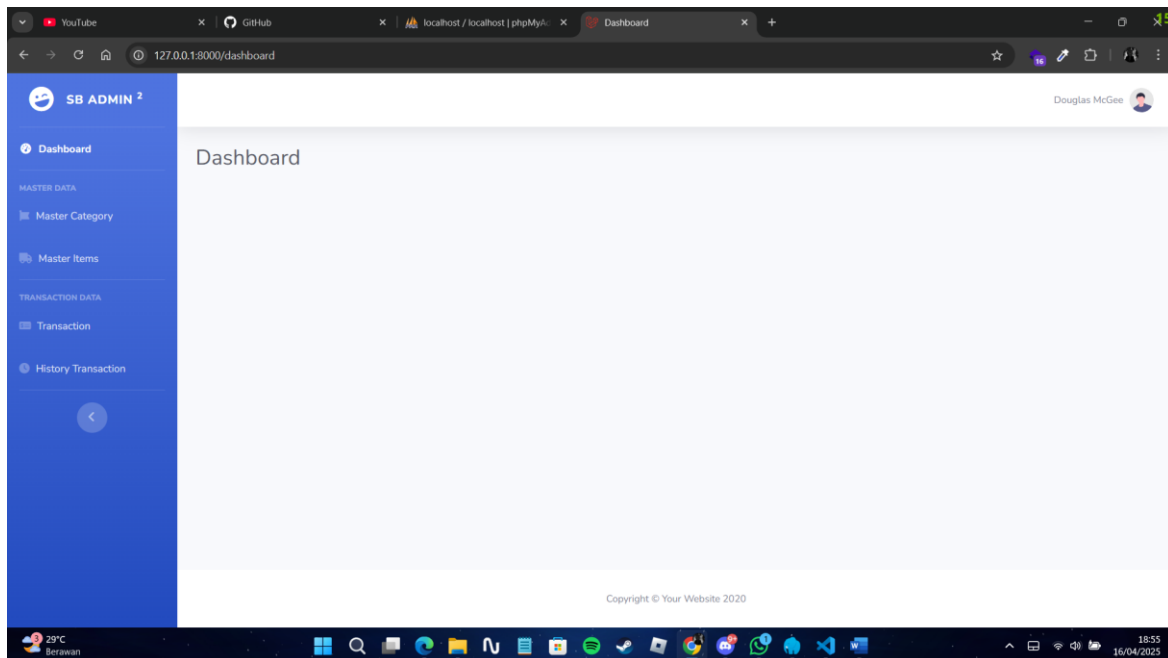


Nama : Nabil Ahmad Firdaus

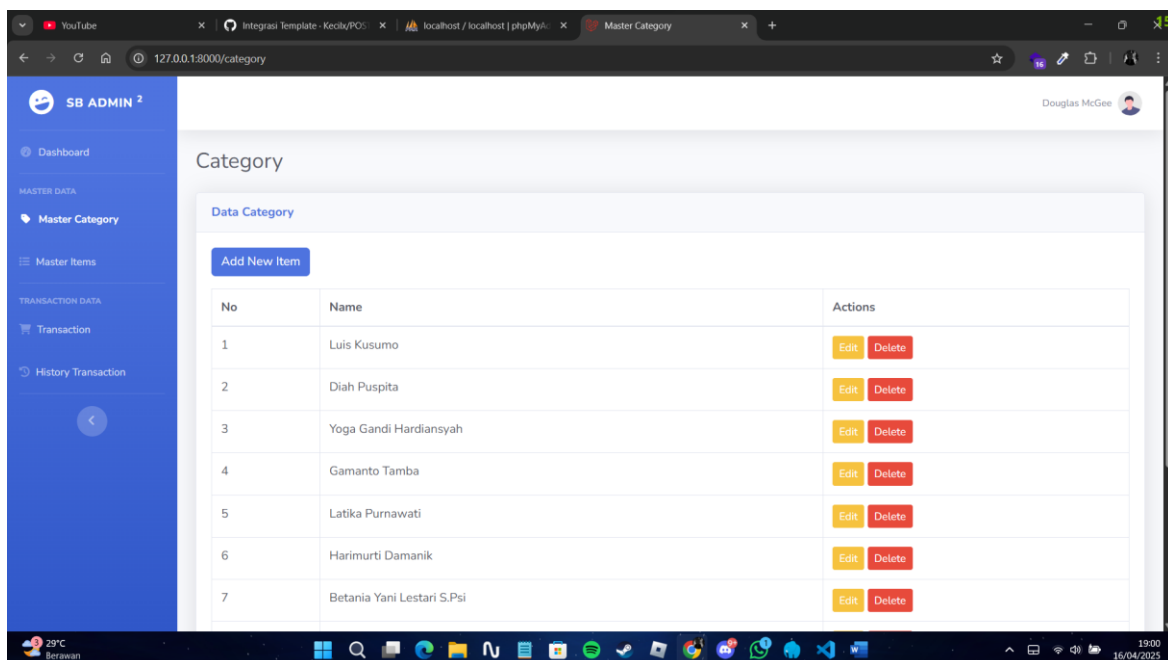
Kelas : 11 RPL 2

No Absen : 16

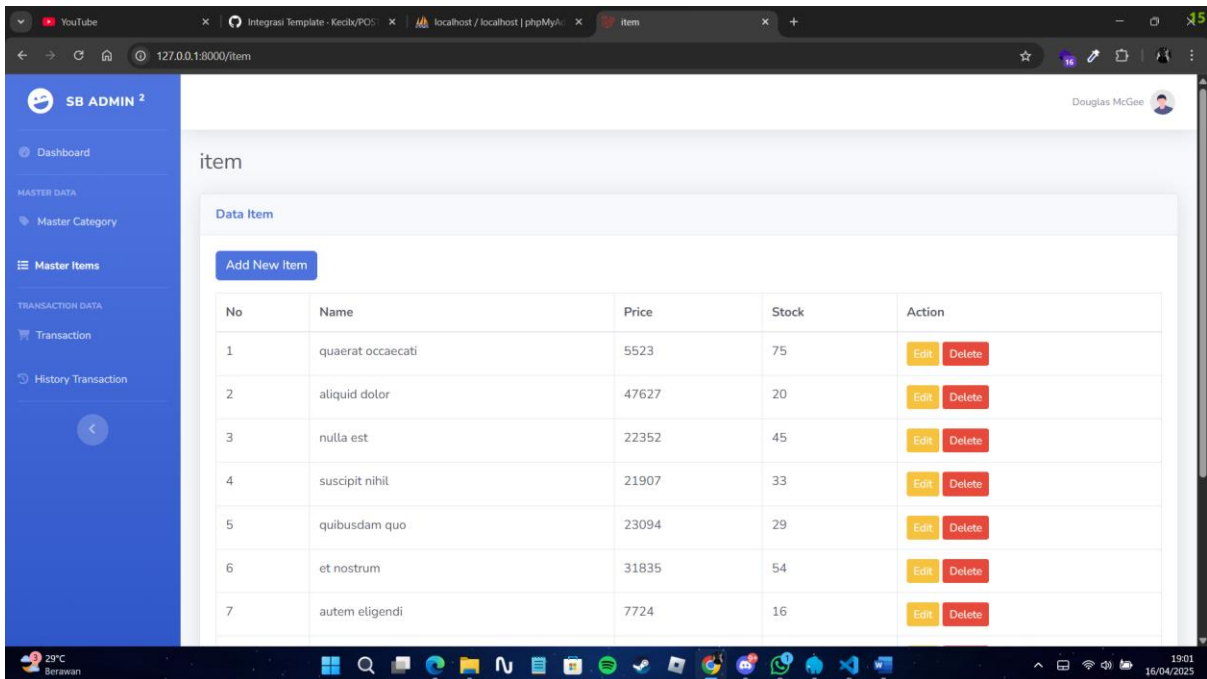
#Tampilan Dashboard



#Tampilan Master Category



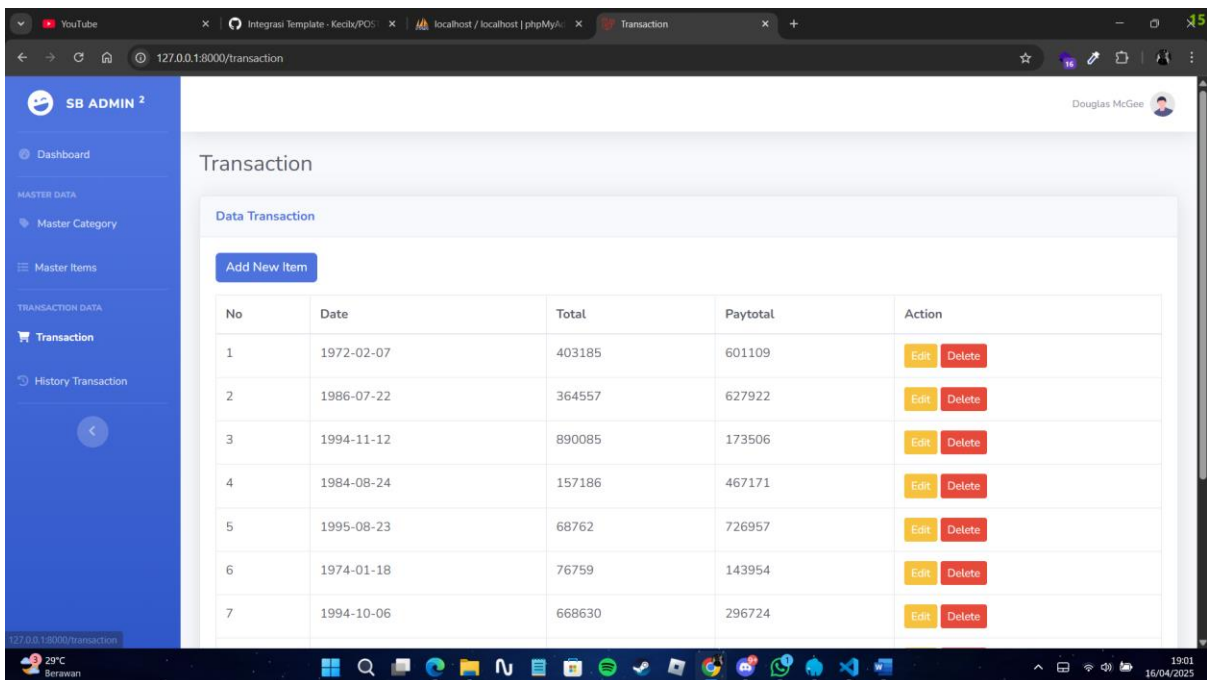
#Tampilan Master Items



The screenshot shows the 'item' page in the SB ADMIN 2 application. The left sidebar contains navigation links for Dashboard, Master Category, Master Items, Transaction, and History Transaction. The main content area is titled 'item' and features a 'Data Item' table. Above the table is an 'Add New Item' button. The table has columns for No, Name, Price, Stock, and Action. Each row represents an item with a unique ID and a name, along with its price and stock level. The Action column contains 'Edit' and 'Delete' buttons for each item.

No	Name	Price	Stock	Action
1	quaerat occaecati	5523	75	Edit Delete
2	aliquid dolor	47627	20	Edit Delete
3	nulla est	22352	45	Edit Delete
4	suscipit nihil	21907	33	Edit Delete
5	quibusdam quo	23094	29	Edit Delete
6	et nostrum	31835	54	Edit Delete
7	autem eligendi	7724	16	Edit Delete

#Tampilan Transaction



The screenshot shows the 'Transaction' page in the SB ADMIN 2 application. The left sidebar contains navigation links for Dashboard, Master Category, Master Items, Transaction, and History Transaction. The main content area is titled 'Transaction' and features a 'Data Transaction' table. Above the table is an 'Add New Item' button. The table has columns for No, Date, Total, Paytotal, and Action. Each row represents a transaction with a unique ID, a date, a total amount, and a paytotal amount. The Action column contains 'Edit' and 'Delete' buttons for each transaction.

No	Date	Total	Paytotal	Action
1	1972-02-07	403185	601109	Edit Delete
2	1986-07-22	364557	627922	Edit Delete
3	1994-11-12	890085	173506	Edit Delete
4	1984-08-24	157186	467171	Edit Delete
5	1995-08-23	68762	726957	Edit Delete
6	1974-01-18	76759	143954	Edit Delete
7	1994-10-06	668630	296724	Edit Delete

#Tampilan History Transaction

The screenshot displays the 'History Transaction' page in the SB ADMIN 2 application. The page features a blue sidebar with navigation options: Dashboard, Master Category, Master Items, Transaction, and History Transaction. The main content area is titled 'History Transaction' and contains a 'Data Transaction Detail' table. The table has 7 rows of transaction data, each with a unique 'No' and 'Item_id'. The 'Qty' and 'Subtotal' columns provide numerical values for each transaction. The 'Actions' column includes 'Edit' and 'Delete' buttons for each record. The top of the page shows the user 'Douglas McGee' and the application version 'SB ADMIN 2'. The bottom of the image shows a Windows taskbar with various icons and the system clock indicating 19:01 on 16/04/2025.

No	Item_id	Qty	Subtotal	Actions
1	1	7	17669	Edit Delete
2	9	7	59313	Edit Delete
3	5	8	39790	Edit Delete
4	10	3	62845	Edit Delete
5	5	5	56319	Edit Delete
6	2	1	65733	Edit Delete
7	10	1	60548	Edit Delete