



blinkit

India's Last Minute App



FILTER PANNEL

Outlet Location Type

All

Outlet Size

All

Item Type

All

\$10.24bn

TOTAL SALES



\$141

AVG SALES



9K

NO OF ITEMS



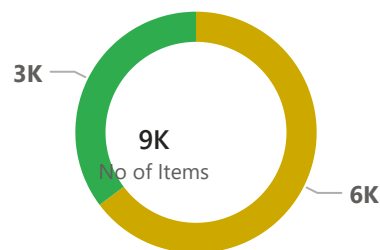
3.9

AVG RATING



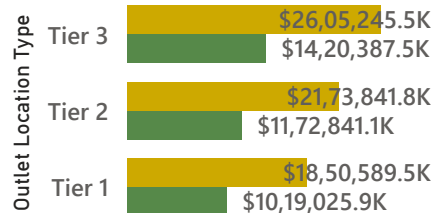
Fat Content

Item F... ● Low Fat ● Regular

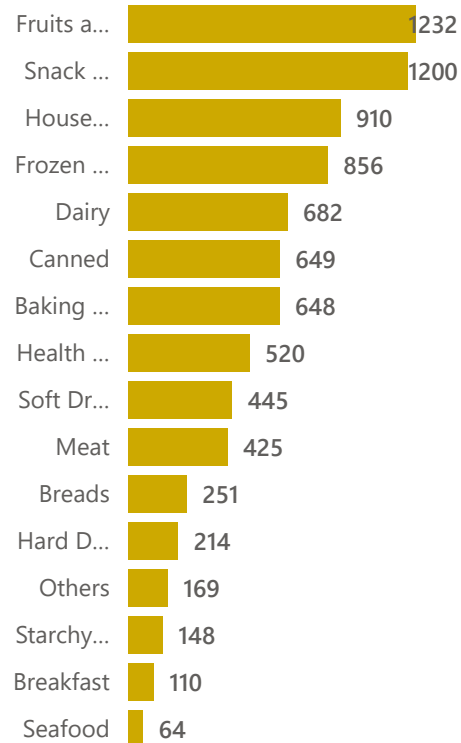


fat outlets

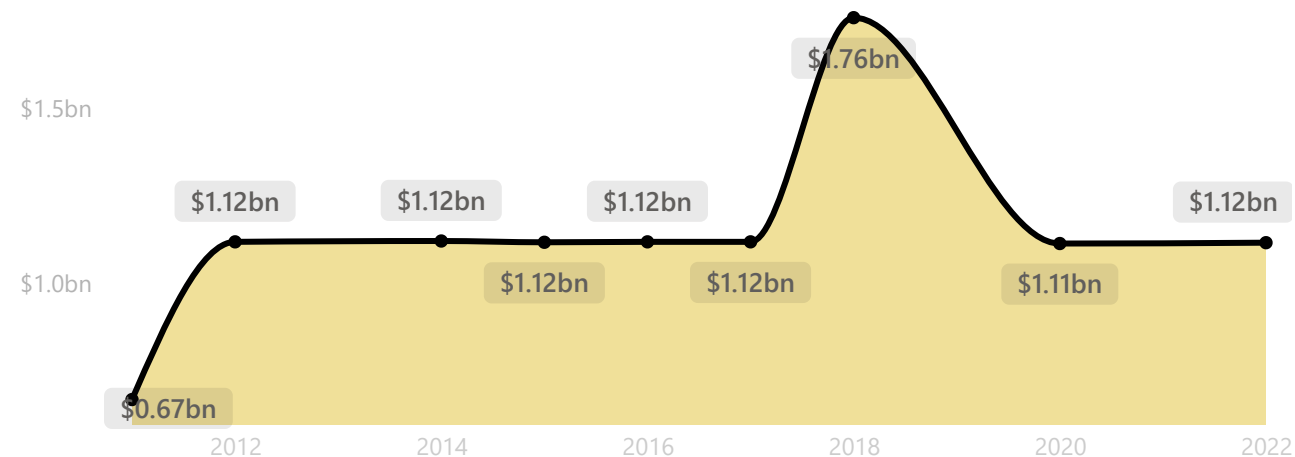
● Low Fat ● Regular



ITEM TYPE

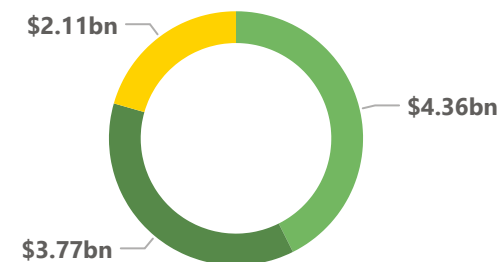


OUTLET ESTABLISHMENT

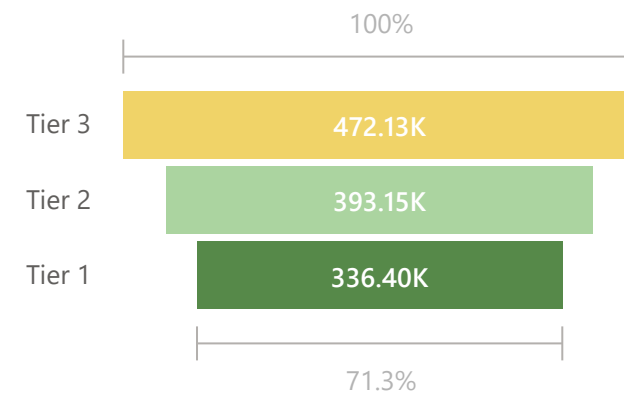


OUTLET SIZE

Outlet Size ● Medium ● Small ● High



OUTLET LOCATION



OUTLET TYPE

Outlet Type	Sum of Total Sale	No of Items	Avg Rating	Avg Sales	Item Visibility
Supermarket Type3	\$11,23,572.20K	935	4	\$140	0.06
Supermarket Type1	\$67,01,777.69K	5577	4	\$141	0.06
Supermarket Type2	\$11,15,160.43K	928	4	\$142	0.06
Grocery Store	\$13,01,421.06K	1083	4	\$140	0.10