

Credit-card Transaction Report

Customer_Job	Gender	Sum of Total_revenue	Average of Avg_Utilization_Ratio
Blue-collar	F	30,81,636.10	0.28
Blue-collar	M	38,22,642.47	0.30
Businessman	F	89,85,170.68	0.23
Businessman	M	84,02,661.63	0.26
Govt	F	28,44,215.38	0.27
Govt	M	52,67,485.99	0.31
Retirees	F	19,85,433.39	0.24
Retirees	M	25,49,750.85	0.34
Total		5,53,15,410.23	0.27

Revenue

55.32M

Interest Earned

7.84M

Total Trans Amount

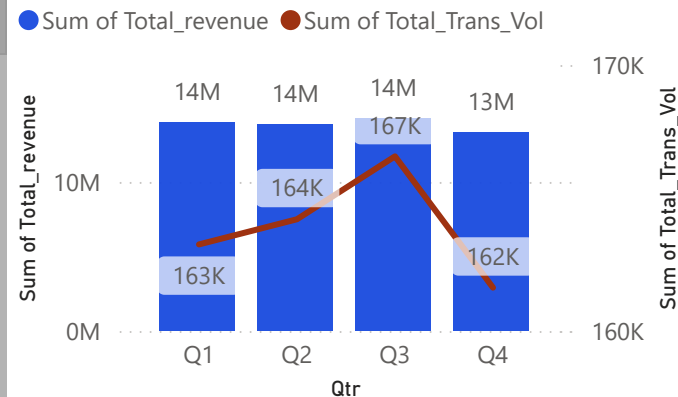
45M

Date

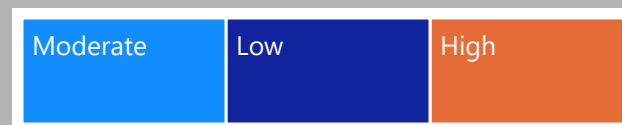
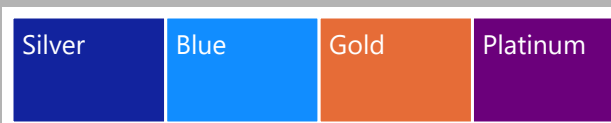

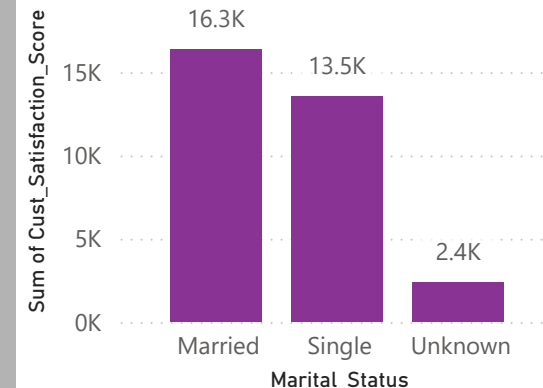
All

- ☐ Doctorate
- ☐ Graduate
- ☐ High School
- ☐ Post-Graduate
- ☐ Uneducated

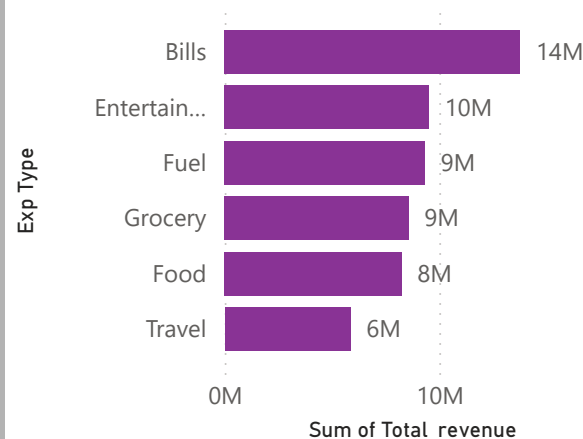
QTR Revenue and Total transaction count



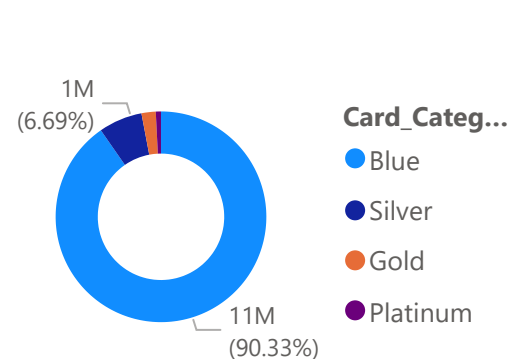
Cus_satisfaction by Marital status



Revenue by Exp type



Due_Bal by Card



Acq_cost by Age group & Gender

