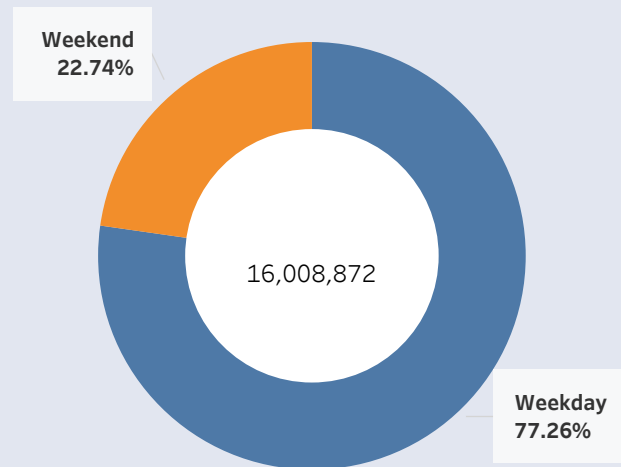


Weekday vs Weekend Payment Statistics



Payment Value

16,008,872

Workday

Weekday

Weekend

Minimum of Payment Value (olist_order_payments_dataset) and minimum of Payment Value (olist_order_payments_dataset). For pane Minimum of Payment Value (olist_order_payments_dataset): Color shows details about Workday. Size shows sum of Payment Value (olist_order_payments_dataset). The marks are labeled by average of Payment Value (olist_order_payments_dataset), maximum of Payment Value (olist_order_payments_dataset), minimum of Payment Value (olist_order_payments_dataset) and % of Total Payment Value (olist_order_payments_dataset). For pane Minimum of Payment Value (olist_order_payments_dataset) (2): The marks are labeled by sum of Payment Value (olist_order_payments_dataset). The data is filtered on Order Purchase Timestamp Year, which keeps 2016, 2017 and 2018.

Number of Orders

44,333

Count of Order Id (Olist Orders Dataset.Csv). The data is filtered on Review Score and Payment Type. The Review Score filter keeps 5. The Payment Type filter keeps credit_card.

Average Number of Days

11.23

Average of Number of Days. The data is filtered on Product Category Name, which keeps pet_shop.

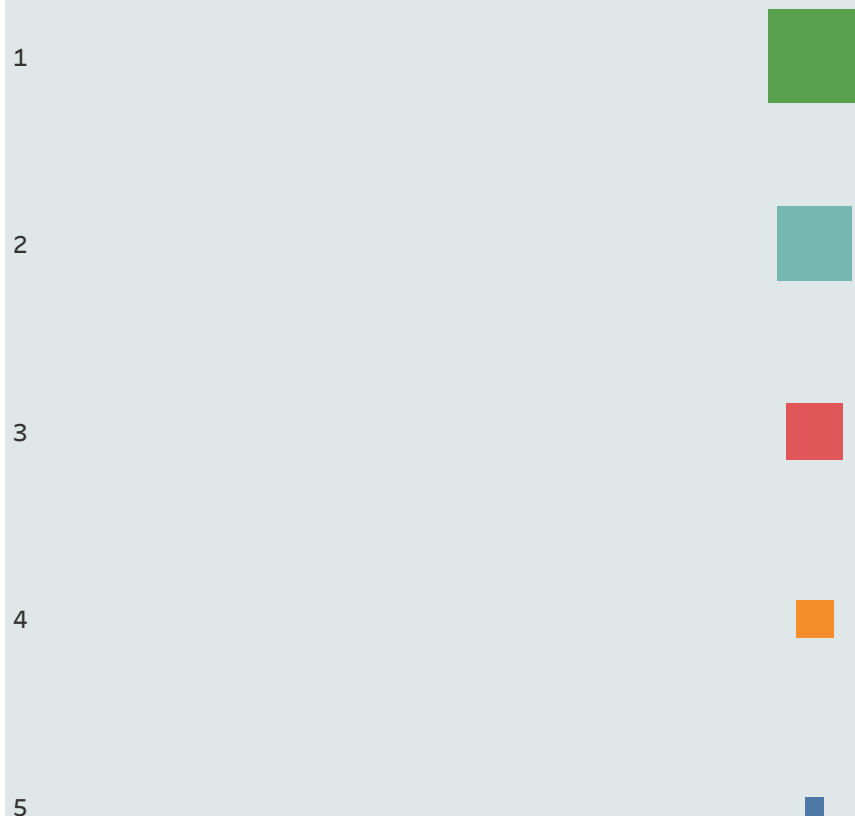
AVG price & payment

108.0
152.8

Average of Payment Value (Olist Order Payments Dataset.Csv1) and average of Price (Olist Order Items Dataset.Csv1). The data is filtered on Customer City, which keeps sao paulo.

Shipping Days vs Review scores

Review Score



shipping days

- 10.684644112
- 12.310294590
- 14.262911001
- 16.651579637
- 21.303403910

shipping days

- 10.684644112
- 12.310294590
- 14.262911001
- 16.651579637
- 21.303403910

Shipping days (color) and shipping days (size) broken down by Review Score. The view is filtered on Review Score, which has multiple members selected.



Olist Store Analysis Dashboard



Number of Orders

44,333

Average Number of Days

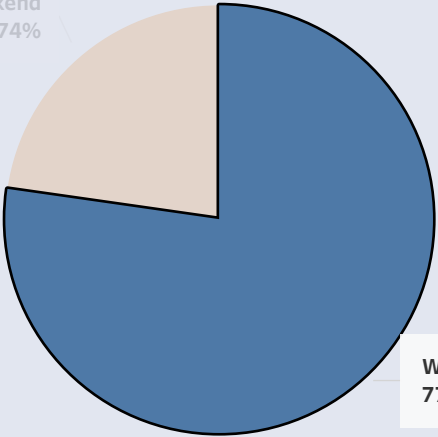
11.23

AVG price & payment

108.0
152.8

Weekday vs Weekend Payment Statistics

Weekend
22.74%



Weekday
77.26%

Shipping Days vs Review scores

Review Score

1



2



3



4



5





Sub Dashboard 1



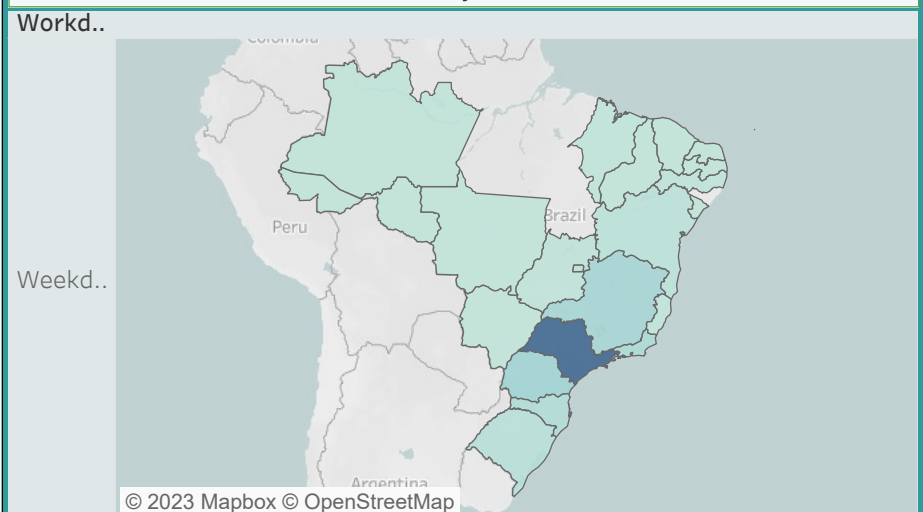
Day wise payment Details

Workd..	Payme..	Order Purchase Timestamp			
		Monday	Tuesday	Wednesday	Thursday
Weekd..	boleto	518,187	500,926	476,322	453,187
	credit_..	1,992,766	1,945,419	1,891,035	1,806,187
	debit_c..	29,618	33,794	34,203	43,187
	not_de..	0	0		

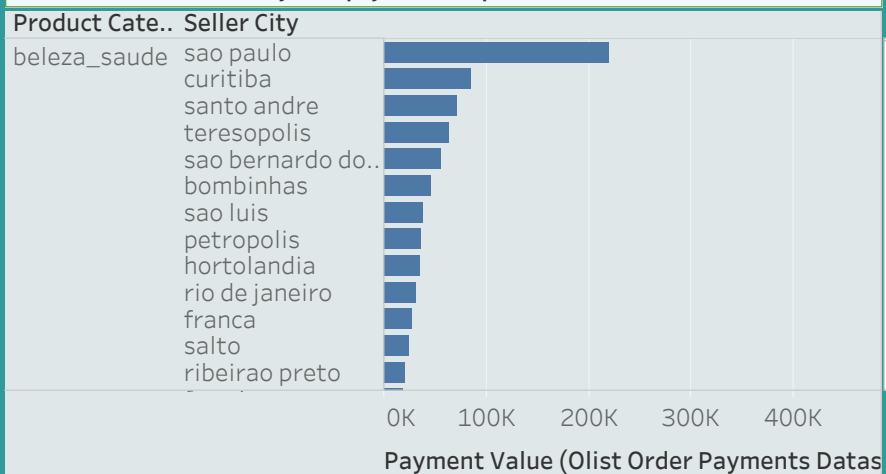
Day wise product Details

Product Cate..	Workday / Order Purchase Timestamp (Olist Orders Data..			
	Weekday			
	Monday	Tuesday	Wednesday	Thursday
agro_industr..	11,132	9,622	15,426	
alimentos	6,346	6,541	5,769	
alimentos_b..	3,086	3,487	2,772	
artes	4,441	3,304	9,815	
artes_e_art..	411	497	620	
artigos_de_f..	1,796	657	74	
artigos_de_..	3,279	1,454	2,246	
audio	9,099	10,565	8,298	

State wise Payment Details



City wise payment and product Details





Sub Dashboard 2



Count of orderId for all the payment types

Payment Ty..

boleto



credit_card



debit_card



voucher



Count of orderID vs review scores

5

4

1

3

2

City wise Payment and orderId

Geolocation City

abadia de goias 186

adamantina 2,158

afonso claudio 41

afonso cláudio 41

alambari 125

alfnas 2,920

alvares machado 89

álvares machado 89

alvorada 259

americana 7,231

americana 7,232

Product category name with orderID & payment

Product Category Name

Review.. agro_in.. aliment.. aliment.. artes artes_e.. artigos.. artigos.. audio

1 11,297 3,944 502 4,567 141 781 1,237 8,

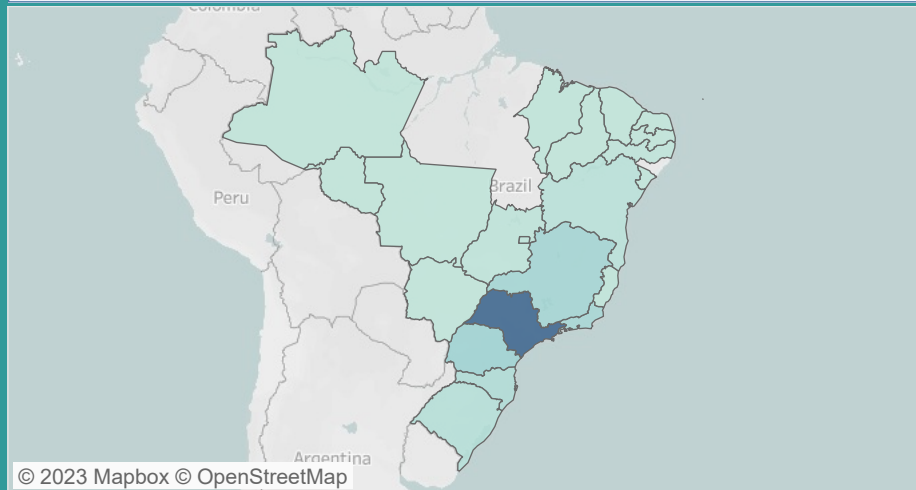
2 7,446 1,157 382 618 254 98 1,

3 3,612 2,614 3,423 1,623 315 334 711 5,

4 13,865 6,232 3,267 3,593 135 633 2,399 5,

5 26,288 22,597 13,689 7,948 775 1,573 5,476 30,

State wise Payment and orderId



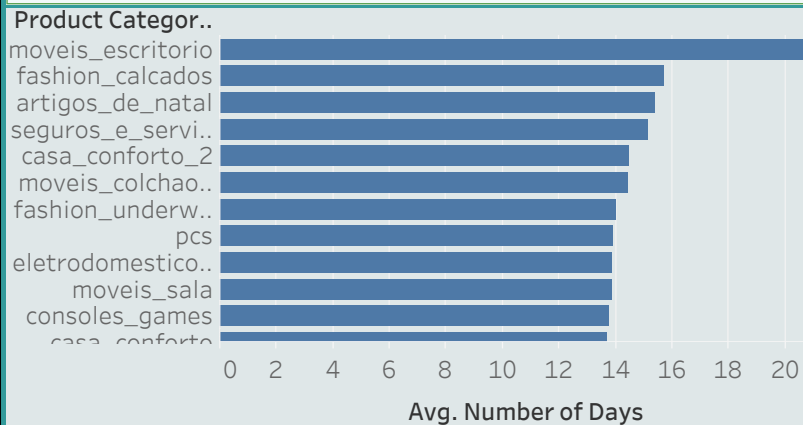
© 2023 Mapbox © OpenStreetMap



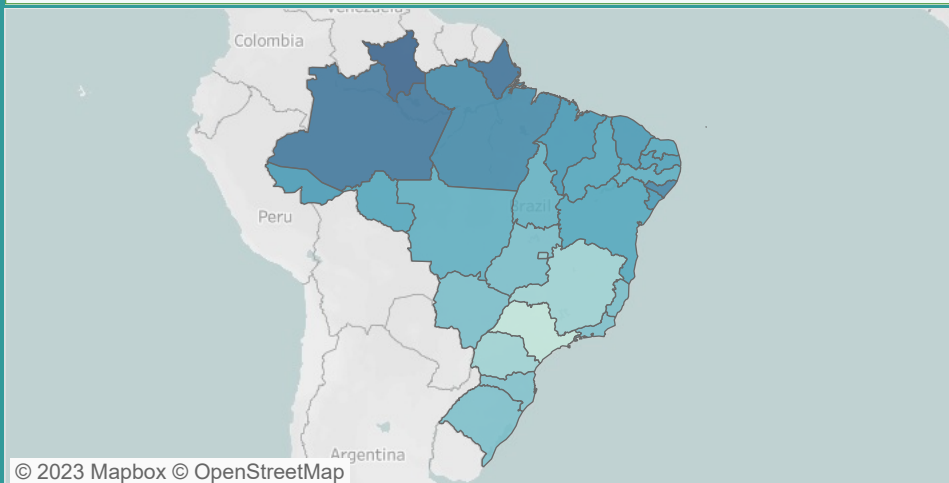
Sub Dashboard 3



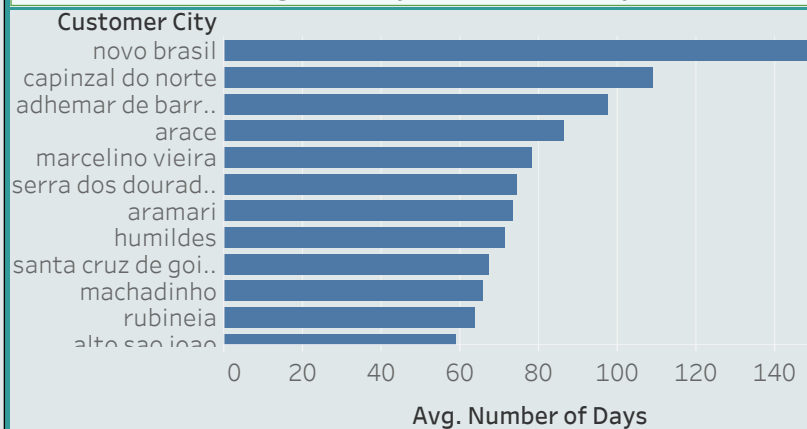
Avg no of days vs product catogery



Avg no of days vs customer state



Avg no of days vs customer city



payment details

Payment Ty..

boleto

credit_card

debit_card

voucher

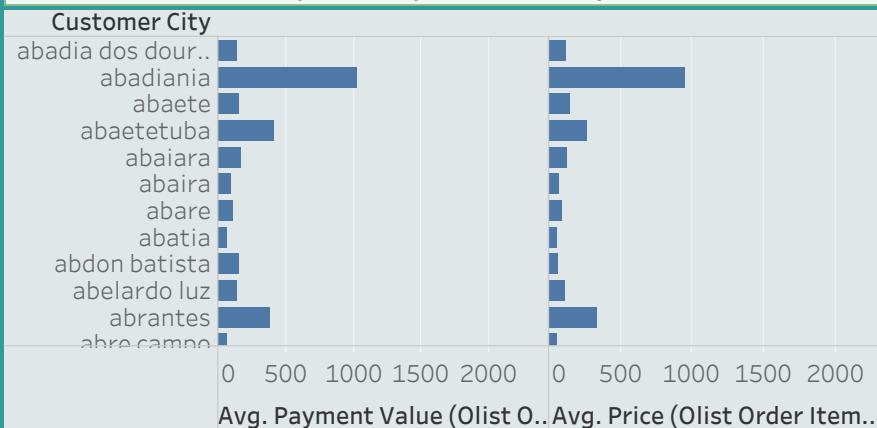




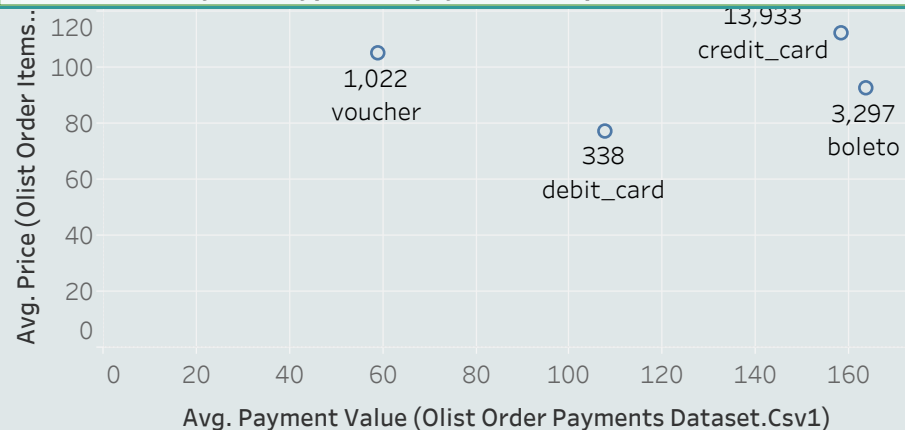
Sub Dashboard 4



Customer City wise Payment value & price details



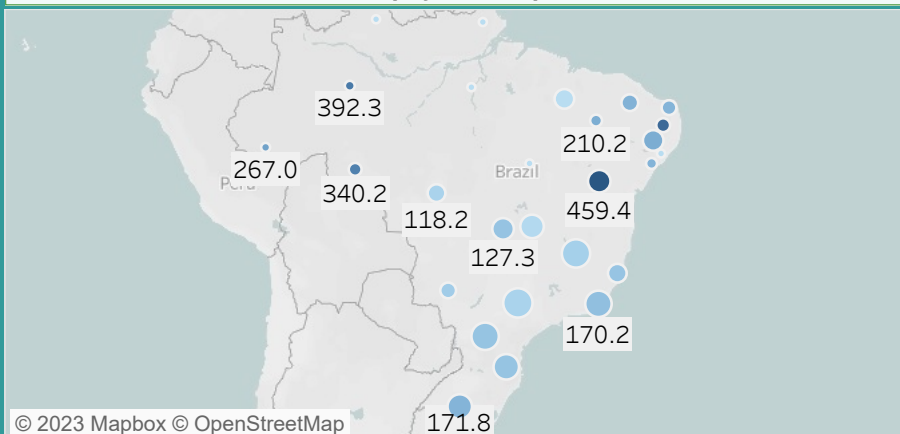
Payment type wise payment and price details



Product Category details

Product Category ..	Avg. Payment Value (Olist..	Avg. Price (Olist Order Ite..
pcs	1,269	1,104
portateis_casa_fo..	657	628
eletrodomesticos_2	465	460
agro_industria_e..	471	333
eletroportateis	322	287
instrumentos_mu..	325	294
portateis_cozinha..	289	265
telefonica_fixa	764	228
construcao_ferra..	330	211
moveis_escritorio	364	161
climatizacao	302	185
moveis_quarto	253	175

State wise payment & price value





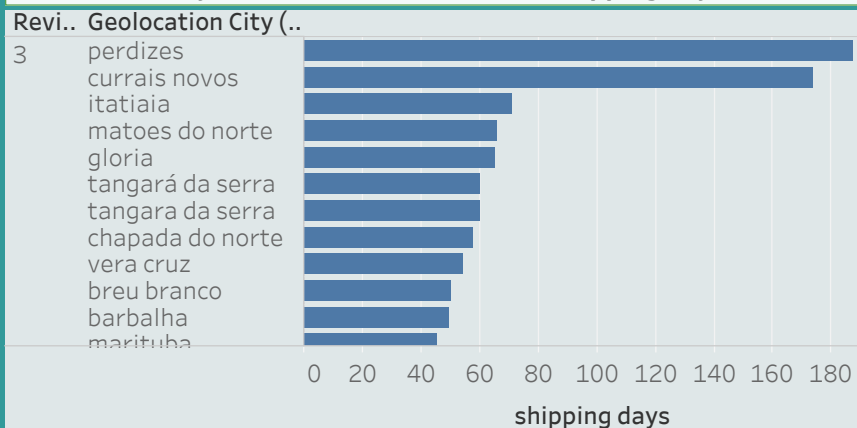
Sub Dashboard 5



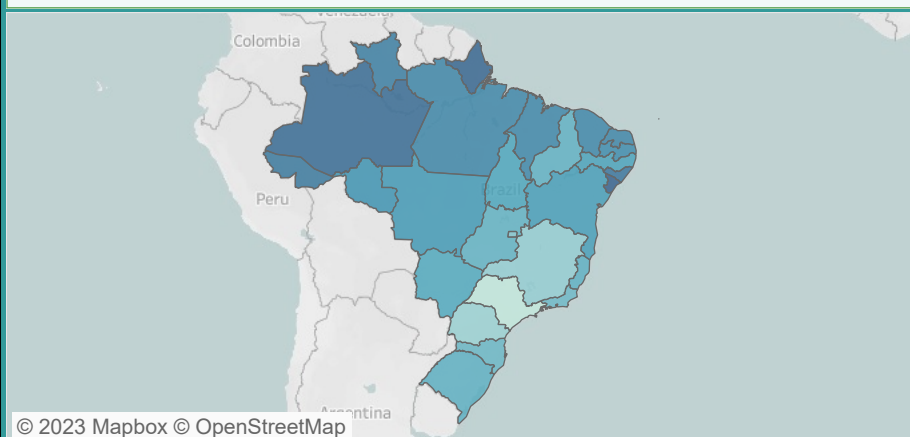
Product Category Details



City wise review scores & no of shipping days



State wise Review scores



Payment Type wise Review Scores

