

DAY-2[06-02-2026] -HTML Form Creation

```
<!DOCTYPE html>

<html>

<head>

    <title>Registration Form</title>

</head>

<body>

    <h2>Internship Registration</h2>

    <form>

        Name: <input type="text"><br><br>

        Email: <input type="email"><br><br>

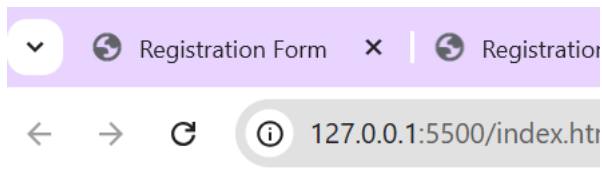
        Password: <input type="password"><br><br>

        <input type="submit" value="Register">

    </form>

</body>

</html>
```



Internship Registration

Name:

Email:

Password:

DAY-2 [06-02-2026]- Form Styling Using CSS

```
<!DOCTYPE html>

<html>

<head>

  <title>Styled Form</title>

  <style>

    body {

      background-color: #f0f0f0;

      font-family: Arial;

    }

    form {

      background-color: white;

      padding: 20px;

      width: 300px;

      margin: auto;

      border-radius: 10px;

    }

  </style>

</head>

<body>


<form>

  <h3>Login Form</h3>

  <input type="text" placeholder="Username"><br><br>

  <input type="password" placeholder="Password"><br><br>

  <button>Login</button>

</form>


</body>

</html>
```

The image shows a simple login form titled "Login Form". It contains two input fields: "Username" and "Password", and a "Login" button. The form is styled with a light gray border and a white background.

DAY-2 [06-02-2026]- JavaScript Form Validation

```
<!DOCTYPE html>
```

```
<html>
```

```
<head>
```

```
  <title>Form Validation</title>
```

```
</head>
```

```
<body>
```

```
<form onsubmit="return validate()">
```

```
  <input type="text" id="name" placeholder="Name"><br><br>
```

```
  <input type="submit" value="Submit">
```

```
</form>
```

```
<script>
```

```
  function validate() {
```

```
    if (document.getElementById("name").value == "") {
```

```
      alert("Name cannot be empty");
```

```
      return false;
```

```
    }
```

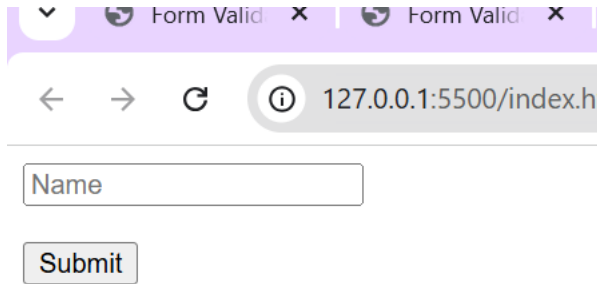
```
    return true;
```

```
  }
```

```
</script>
```

</body>

</html>



The screenshot shows a web browser window with two tabs, both titled 'Form Valid'. The address bar displays '127.0.0.1:5500/index.h'. Below the browser window, a form is visible with a text input field containing the placeholder text 'Name' and a 'Submit' button.

DAY-2 [06-02-2026]- Bootstrap Form

<!DOCTYPE html>

<html>

<head>

<title>Bootstrap Form</title>

<link href="https://cdn.jsdelivr.net/npm/bootstrap@5.3.0/dist/css/bootstrap.min.css" rel="stylesheet">

</head>

<body class="container mt-5">

<form>

<h3 class="mb-3">Student Form</h3>

<input type="text" class="form-control mb-2" placeholder="Name">

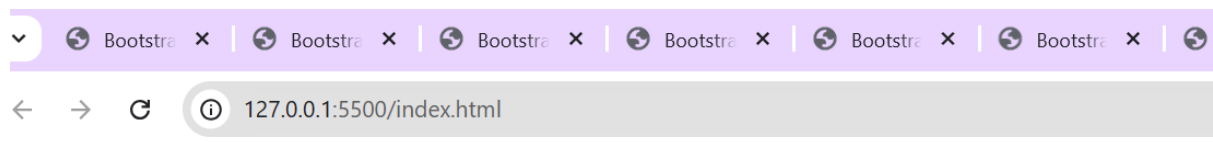
<input type="email" class="form-control mb-2" placeholder="Email">

<button class="btn btn-primary">Submit</button>

</form>

</body>

</html>



Student Form

Submit