





# Keerthi Data Analytics Solutions

## HR Analytics and Attrition dashboard

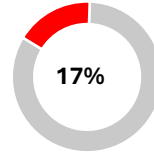
Gender

Female Male

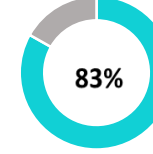
 



Total Employees  
**2,925**




Total Employees  
Attrition Percentage  
**492**



Total Employees  
Active percentage  
**2,433**

Department

HR R&D Sales



### Total Attrition by Performance

High Performers



**79**

Low Performers



**413**

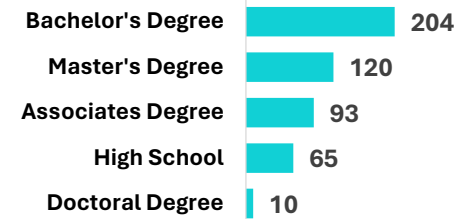
### Total Attrition by work distance



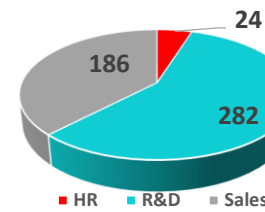
### Total Attrition by Emploess job role



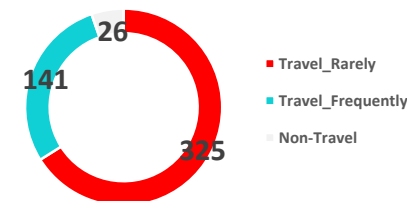
### Total Attrition by Emploess Education



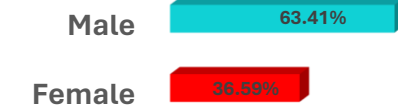
### Total Attrition by Department



### Total Attrition by Emploess Business Travels



### Total Attrition by Gender



### Total Attrition by Employees Age gap and Gender

