

MONTHLY SUPPLIER (COMPANY) GROSS REVENUE

*) from table datamart_monthly_supplier_gross_revenue

	SalesYear_M...	companyName	total_quantity...	monthly_rev...
1.	Jul 1, 1996	Specialty Biscuits Ltd.	70	2,702.4
2.	Jul 1, 1996	Norske Meierier	85	161.5
3.	Jul 1, 1996	PB Knäckebröd AB	6	95.76
4.	Jul 1, 1996	G'day Mate	90	3,350.4
5.	Jul 1, 1996	Pavlova Ltd.	166	2,477
6.	Jul 1, 1996	New Orleans Cajun Deli...	112	1,597.4
7.	Jul 1, 1996	Tokyo Traders	57	384
8.	Jul 1, 1996	Cooperativa de Quesos '...	24	514.56
		Grand total	51,317	1,265,793.22

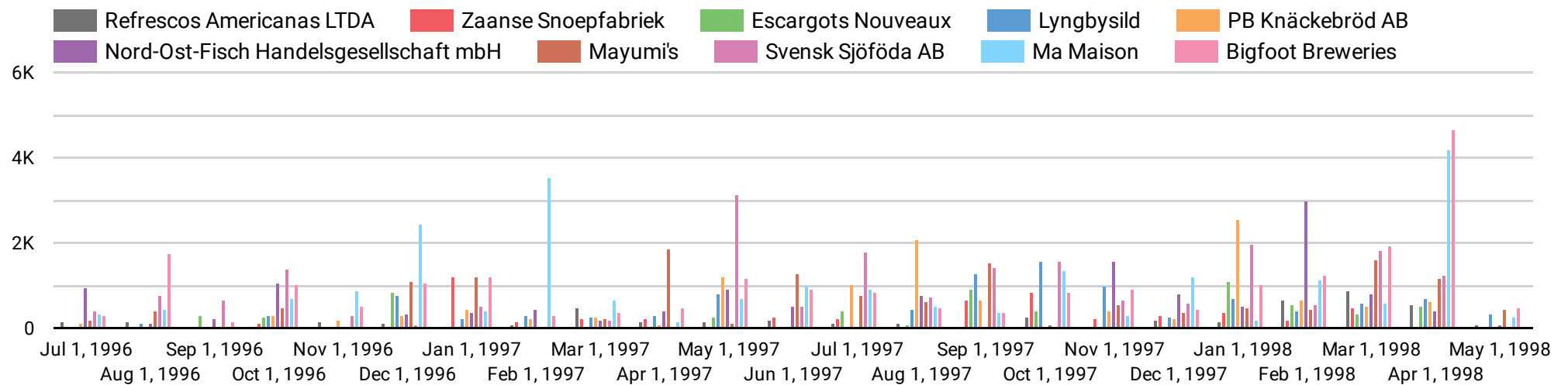
1 - 100 / 603



Top 10 Suppliers Revenue Accumulative All Period



Supplier Gross Revenue of Each Month All Period



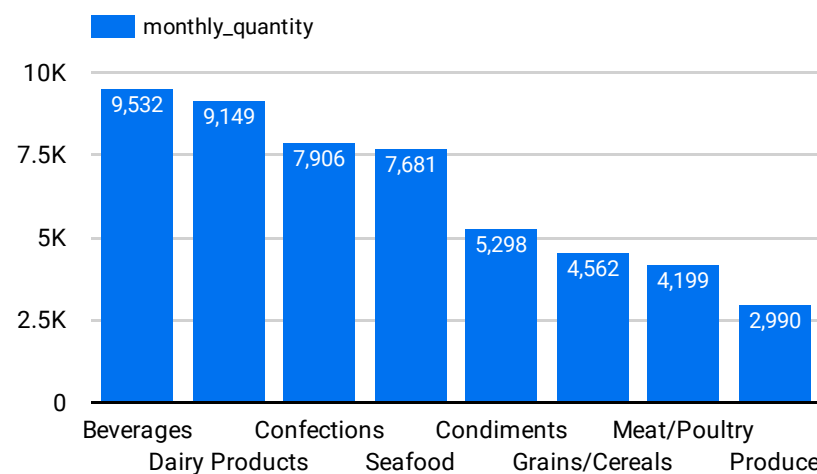
MONTHLY CATEGORY SOLD

*)from table datamart_monthly_category_sold

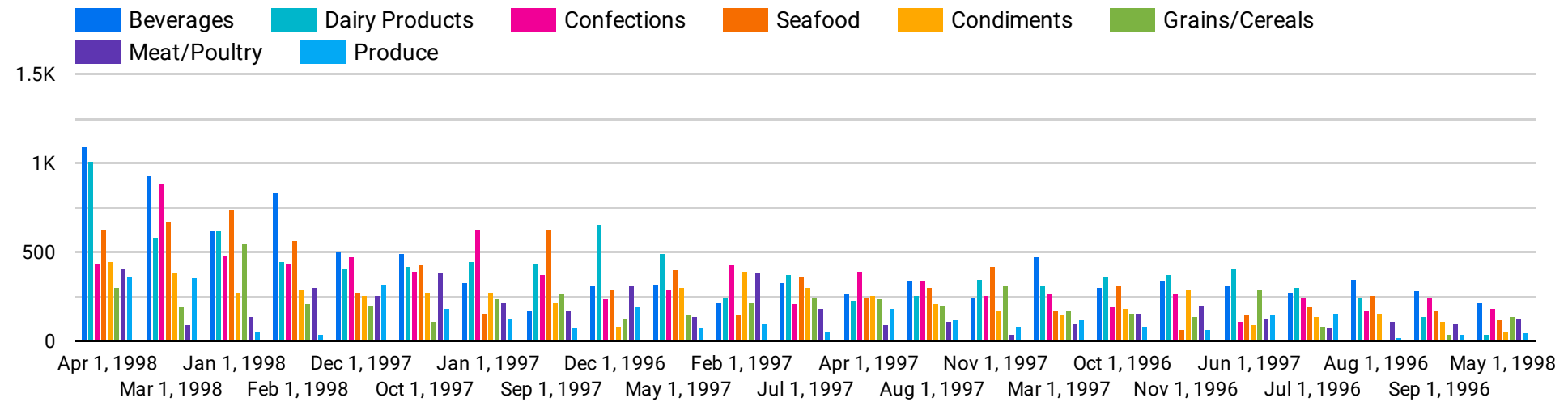
	SalesYear_Month ^	categoryName	monthly_quantity
1.	Jul 1, 1996	Confections	245
2.	Jul 1, 1996	Produce	156
3.	Jul 1, 1996	Meat/Poultry	76
4.	Jul 1, 1996	Beverages	272
5.	Jul 1, 1996	Condiments	139
6.	Jul 1, 1996	Dairy Products	304
7.	Jul 1, 1996	Grains/Cereals	83
8.	Jul 1, 1996	Seafood	187
		Grand total	51,317

1 - 100 / 184 < >

Category Sales by Quantity Accumulative All Period



Category Sold by Quantity of Each Month All Period



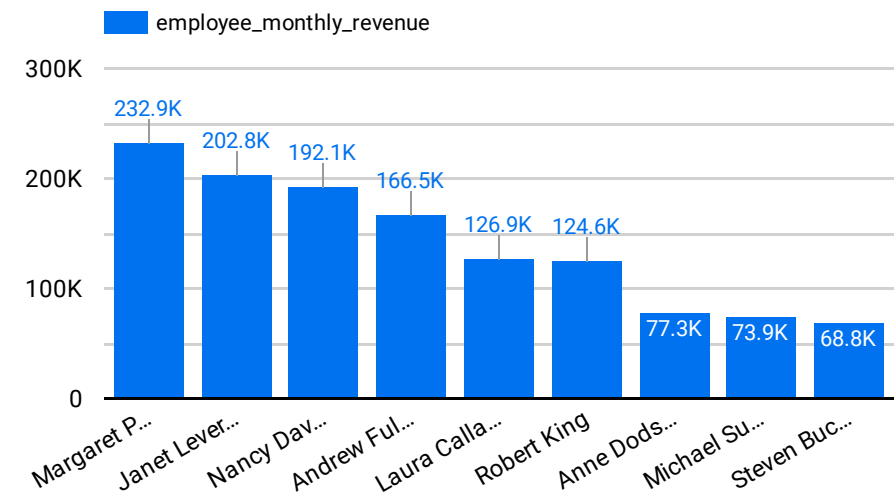
MONTHLY EMPLOYEE GROSS REVENUE

*) from table datamart_monthly_employee_gross_revenue

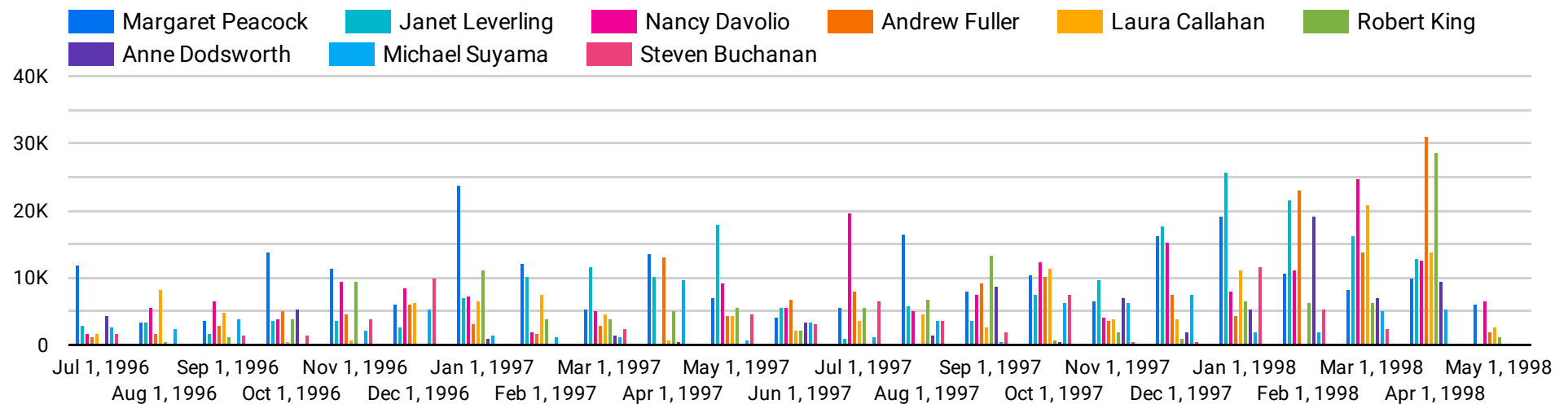
	SalesYear_Month...	employee_name	employee_m...
1.	Jul 1, 1996	Nancy Davolio	1,614.88
2.	Jul 1, 1996	Michael Suyama	2,559.03
3.	Jul 1, 1996	Anne Dodsworth	4,364.3
4.	Jul 1, 1996	Janet Leverling	2,963.22
5.	Jul 1, 1996	Andrew Fuller	1,176
6.	Jul 1, 1996	Laura Callahan	1,685.2
7.	Jul 1, 1996	Steven Buchanan	1,638.82
8.	Jul 1, 1996	Margaret Peacock	11,860.45
		Grand total	1,265,793.15

1 - 100 / 192 < >

Employee Gross Revenue Accumulative All Period



Employee Gross Revenue of Each Month All Period



BEST EMPLOYEE OF EACH MONTH
*)from table datamart_monthly_best_employee

	SalesYear_Month	employee_name	rank	monthly_re...
1.	Feb 1, 1998	Andrew Fuller	1	16,387.5
2.	Mar 1, 1998	Nancy Davolio	1	15,810
3.	Apr 1, 1998	Robert King	1	12,615.05
4.	Jan 1, 1997	Margaret Peacock	1	11,188.4
5.	Jan 1, 1998	Janet Leverling	1	10,952.85
6.	Mar 1, 1997	Janet Leverling	1	10,495.6
7.	May 1, 1997	Janet Leverling	1	10,191.7
8.	Oct 1, 1997	Andrew Fuller	1	10,164.8
9	Apr 1, 1997	Andrew Fuller	1	9,991.2

1 - 23 / 23<>

Best Employee of Each Month All Period

