



People Analytics Report

Non-Travel

Travel_Frequently

Travel_Rarely

Overall Employees

1470

Attrition

237

Attrition Rate

16.1%

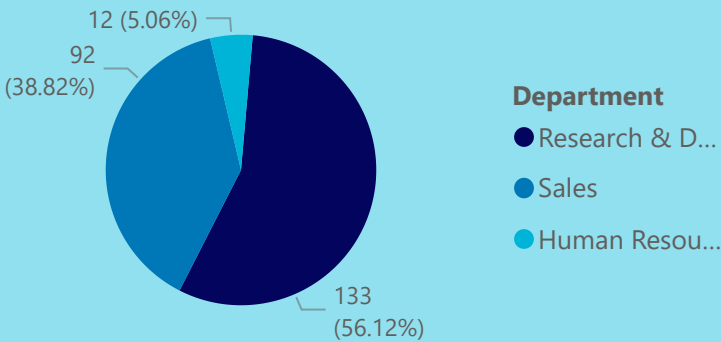
Active Employees

1233

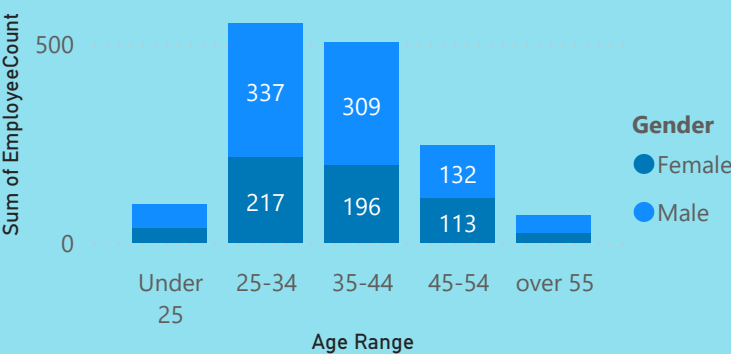
Average Age

37

Sum of Attrition Count by Department



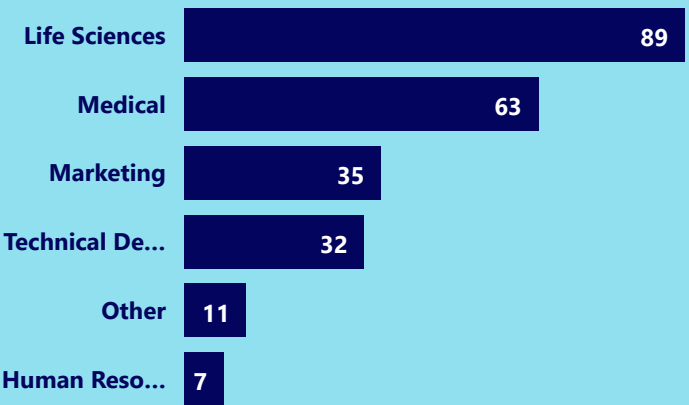
Employee Count By Age Bracket



Job Satisfaction Rating

JobRole	1	2	3	4	Total
Healthcare Representative	26	19	43	43	131
Human Resources	10	16	13	13	52
Laboratory Technician	56	48	75	80	259
Manager	21	21	27	33	102
Manufacturing Director	26	32	49	38	145
Research Director	15	16	27	22	80
Research Scientist	54	53	90	95	292
Total	289	280	442	459	1470

Attrition By Education



Attrition Count By Gender For Different Age Group

