



Sales Analysis For Empirical Pizza Inc.

Prepared By Okechukwu.

817.86K

Total Sales Amount

50K

Quantity Sold

Average Price Sold



Pizza Category

Chicken

Supreme

Classic

Veggie

Quarterly Sales For Year 2015

Qtr 1

Qtr 3

Qtr 2

Qtr 4

Pizza Code	09:00:00	10:00:00	11:00:00	12:00:00	13:00:00	14:00:00	15:00:00	16:00:00	17:00:00	18:00:00
bbq_ckn			130	325	294	175	170	200	284	269
big_meat			94	291	241	143	113	170	221	206
brie_carre			21	84	56	38	38	40	59	47
calabrese		1	54	130	115	63	70	76	100	100
cali_ckn		3	121	327	313	187	139	193	239	255
ckn_alfredo		1	47	134	124	53	71	86	111	94
ckn_pesto		1	63	137	126	69	61	68	97	111
classic_dlx		1	126	337	349	176	163	211	253	288
five_cheese			75	207	188	119	81	104	131	149
four_cheese		2	91	301	241	138	138	161	194	184
green_garden			48	141	113	72	77	77	92	118
hawaiian	1		168	319	317	194	150	213	262	276
ital_garlic		1	97	199	191	112	99	139	152	155

Pizza Size

L

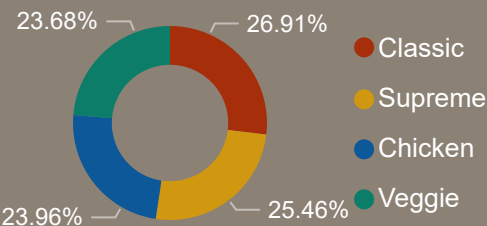
S

XXL

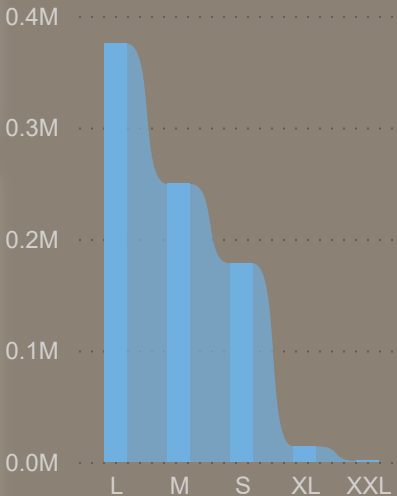
M

XL

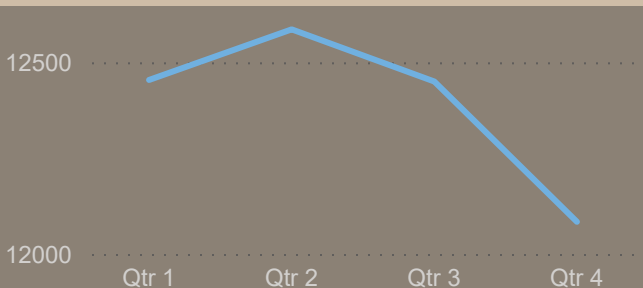
Total Sales By Category



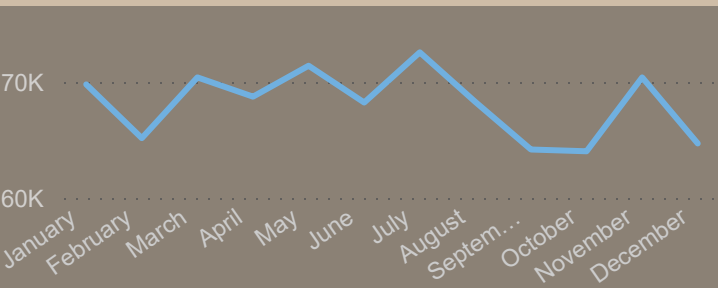
Total Sales By Size



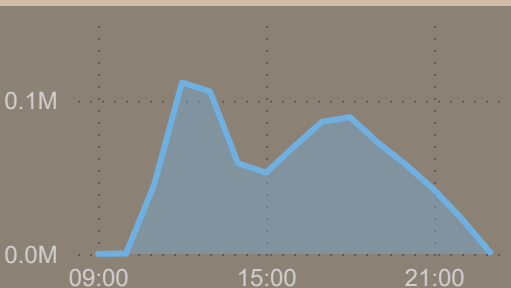
Quantity Sold By Quarter



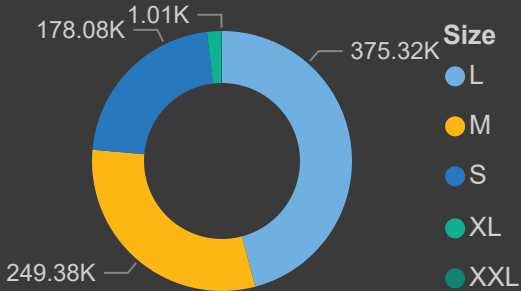
Total Sales By Month



Total Sales By Time

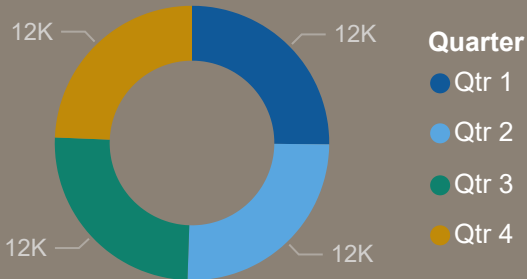


Total Sales by size



Pizza Type	Qty Sold
bbq_ckn	2432
big_meat	1914
brie_carre	490
calabrese	937
cali_ckn	2370
ckn_alfredo	987
ckn_pesto	973
classic_dlx	2453
five_cheese	1409
four_cheese	1902
	887
Total	49574

Total Quantity Sold By Quarter



Pizza Type	Quantity Ordered	Total Revenue
thai_ckn	2371	43,434.2
bbq_ckn	2432	42,768.0
cali_ckn	2370	41,409.5
classic_dlx	2453	38,180.5
spicy_ital	1924	34,831.2
southw_ckn	1917	34,705.7
ital_supr	1884	33,476.7
hawaiian	2422	32,273.2
four cheese	1902	32,265.7
Total	49574	817,860.0