



# BG GROUP SALES DASHBAORD

113M

Total Annual Sales

1M

Avg Annual Sales

3M

Maximun Annual Sales

75M

Sum of Sales

104

Count of Annual Sales

Territory

(Blank)

DE

GA

KY

MD

NC

OH

PA

SC

TN


VA

WV

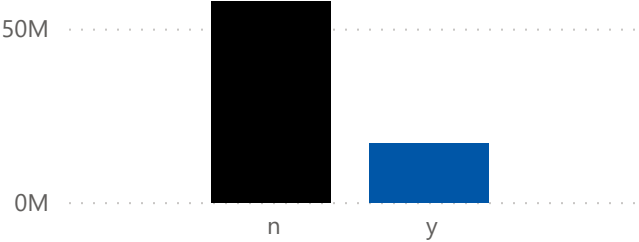
### Top 5 ID's Per Sales Value

IDShop	Sum of Sales
13	2,056,419
505	2,056,419
14	1,790,061
508	1,790,061
28	1,768,459
500	1,768,459

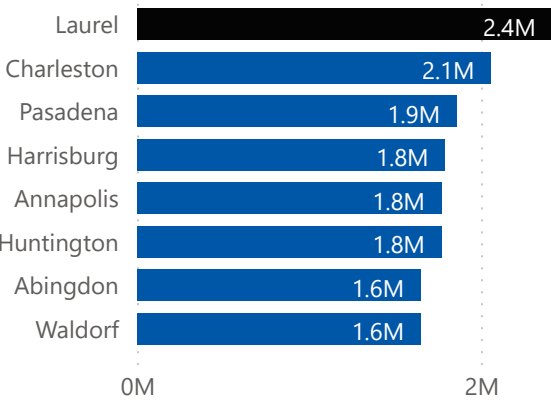
### Sales by Chain



### Sales by Validation



### Total Sales by City



### Top 10 Agents Per Sales Value

Name	Sum of Sales
North	3,577,844
Laurel	2,412,532
Charleston	2,056,419
Pasadena	1,856,182
Harrisburg	1,790,061
Annapolis	1,768,459
Huntington	1,768,459
Bel	1,647,223
Waldorf	1,647,223
Boardman	1,556,264

### Sales by Territory

