

# Download Our Extension

Click the button below to download the zipped extension folder:

[Download Extension Folder](#)

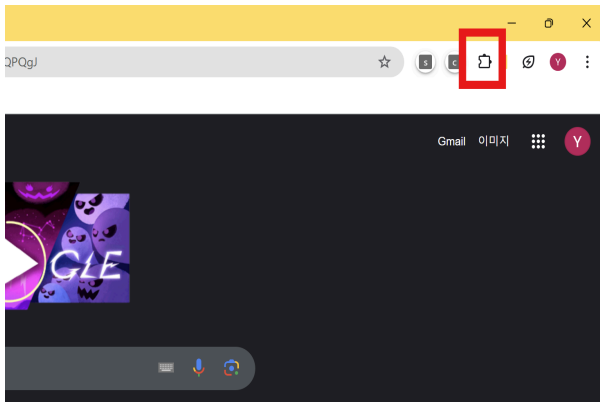
Click the button below to download python:

[Download Extension Folder](#)

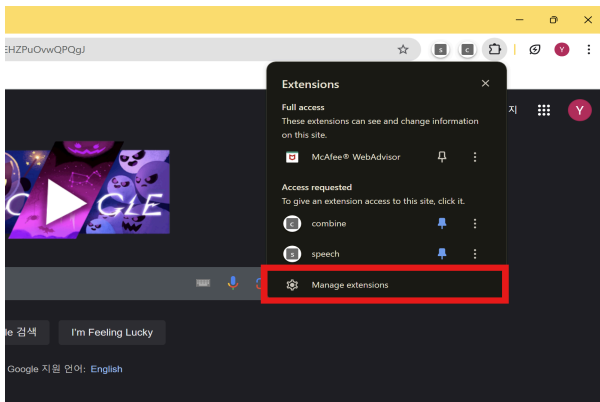
## Setup Instructions

Step1: Download the files provided above to your computer.

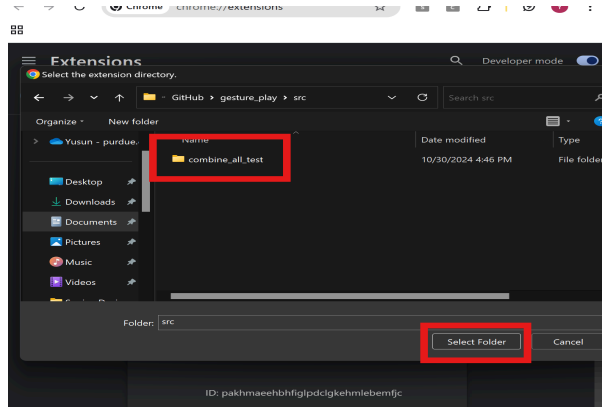
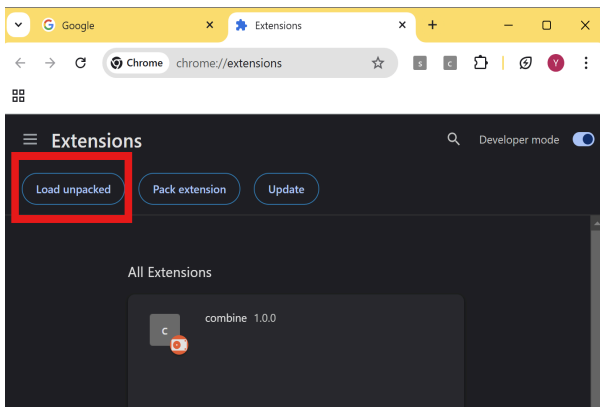
Step 2: Open Google Chrome. In the top right corner of the browser, click the **Extensions** icon (a puzzle piece icon next to the URL bar)



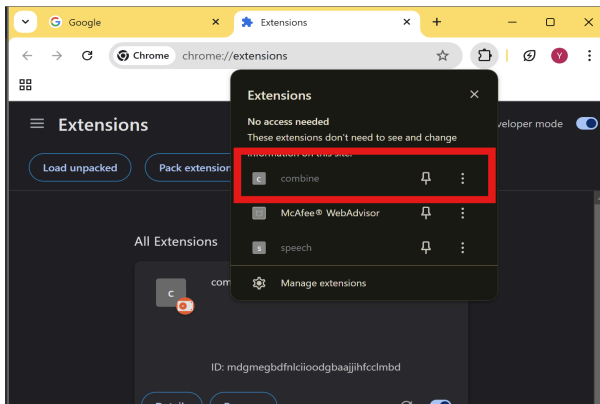
Click the Manage extensions button



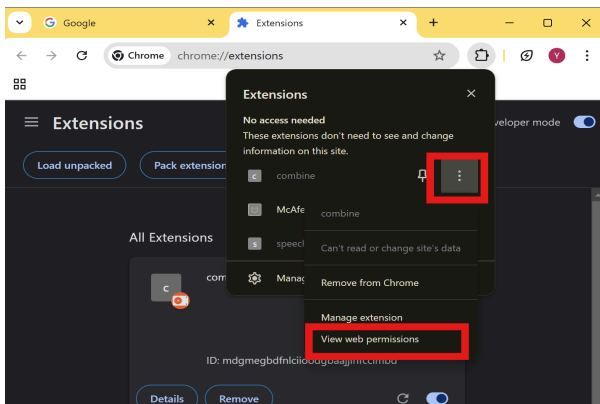
Step 3: Tap "Load unpacked" on the left top corner, and upload combine\_all\_test folder in src.



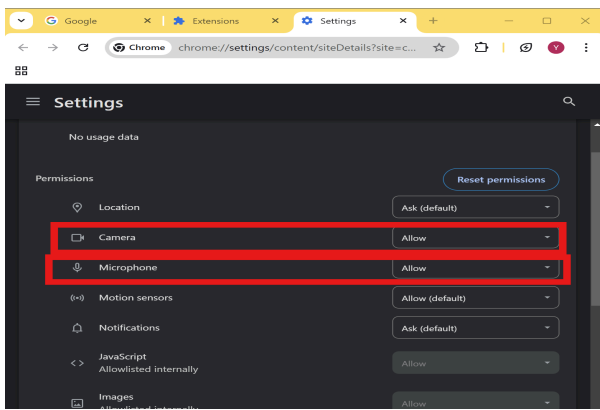
Step 4: On the top right corner, to the right of the URL bar, there is a puzzle piece, click it and our extension "combine" will appear



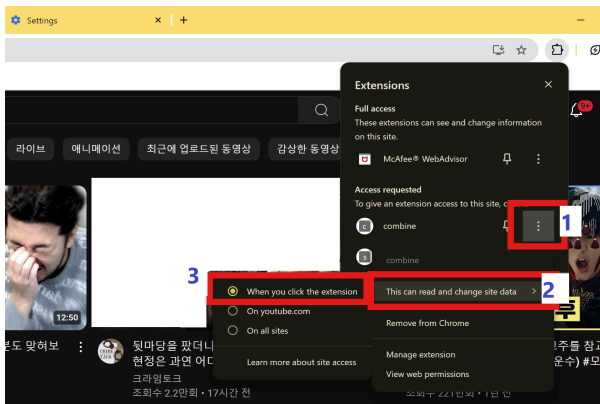
Step 5: Click the three dots for our extension and tap "View Web Permission"



Step 6: Allow the camera permission and the microphone permission"



Step 7: Click the three dots again, tap "This Can Read And Change Data Site" and choose "When You Click the Extension"



Step 8: Go to the website you want to the extension for"

Step 9: Tap the puzzle again, then tap our extension"

Step 10: Start to Use!"