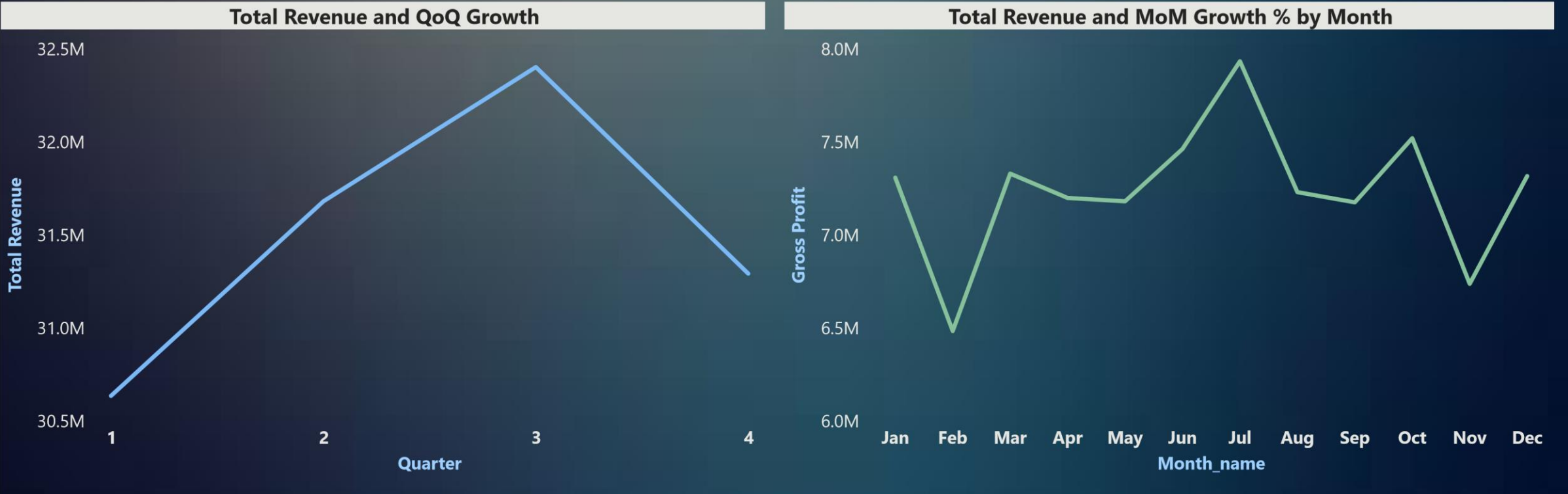
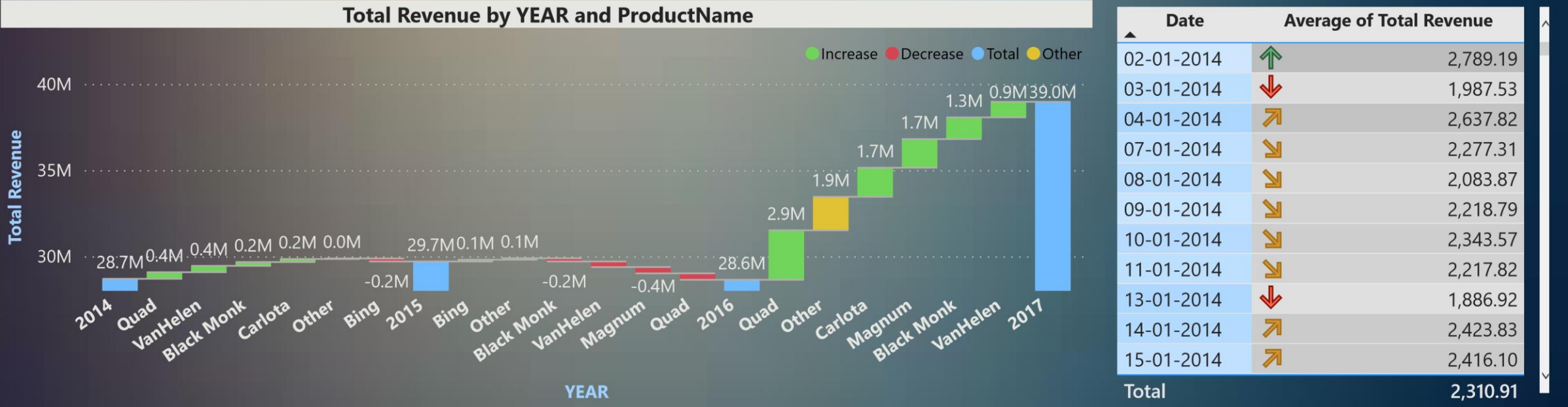
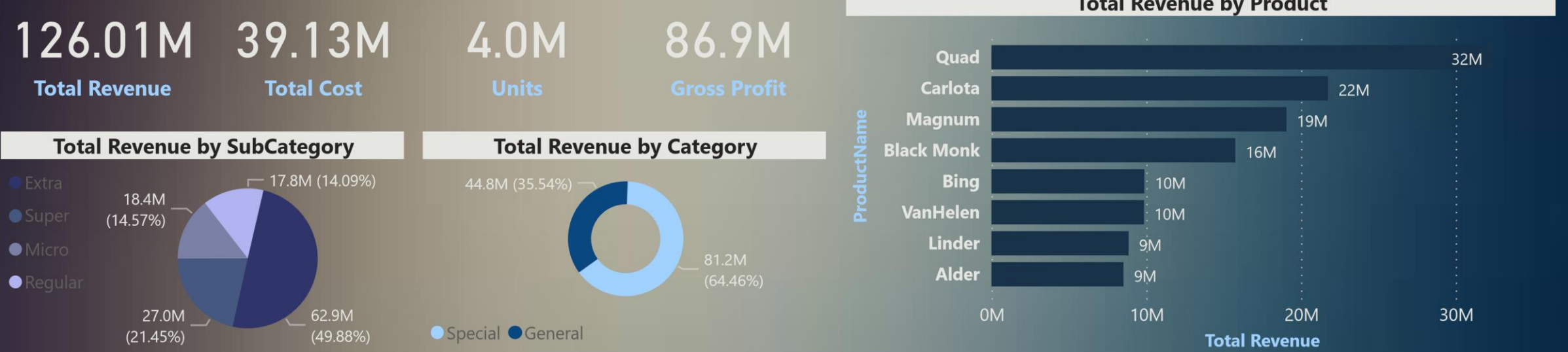


Sales Report

Country		Year		Month											
All		All		Jan	Feb	Mar	Apr	May	Jun	Jul	Aug	Sep	Oct	Nov	Dec

Gross Profit by ProductName

80	Linder	6060439.60	Alder	5838465.60	Quad	22262292.40	Carlota	15101070.40
----	--------	------------	-------	------------	------	-------------	---------	-------------



YEAR ▲	Quarter	Total Rev_m	Previous QTR Rev_M	QoQ Growth
2014	1	71,11,215.30		Infinity
2014	2	75,47,612.20	71,11,215.30	6.14%
2014	3	70,12,245.75	75,47,612.20	-7.09%
2014	4	70,29,059.30	70,12,245.75	0.24%
2015	1	72,91,740.65	70,29,059.30	3.74%
2015	2	70,81,957.65	72,91,740.65	-2.88%
2015	3	79,15,738.55	70,81,957.65	11.77%
2015	4	74,15,636.90	79,15,738.55	-6.32%
2016	1	67,41,970.15	74,15,636.90	-9.08%
2016	2	73,34,374.65	67,41,970.15	8.79%
2016	3	76,19,455.60	73,34,374.65	3.89%
2016	4	69,44,515.30	76,19,455.60	-8.86%
2017	1	94,90,990.40	69,44,515.30	36.67%
2017	2	97,17,648.65	94,90,990.40	2.39%
2017	3	98,55,950.75	97,17,648.65	1.42%
2017	4	99,03,900.35	98,55,950.75	0.49%
Total		12,60,14,012.15		Infinity

YEAR	Month_name	Gross Profit_M	Previous Month GrossProf	MoM Growth %
2014	Jan	16,55,209.60		Infinity
2014	Feb	14,18,857.10	16,55,209.60	-14.28%
2014	Mar	18,29,450.30	14,18,857.10	28.94%
2014	Apr	18,81,467.60	18,29,450.30	2.84%
2014	May	16,26,603.10	18,81,467.60	-13.55%
2014	Jun	16,97,036.00	16,26,603.10	4.33%
2014	Jul	18,96,424.50	16,97,036.00	11.75%
2014	Aug	14,83,707.70	18,96,424.50	-21.76%
2014	Sep	14,54,128.20	14,83,707.70	-1.99%
2014	Oct	17,53,017.60	14,54,128.20	20.55%
2014	Nov	14,03,476.90	17,53,017.60	-19.94%
2014	Dec	16,90,493.80	14,03,476.90	20.45%
2015	Jan	17,65,150.40	16,90,493.80	4.42%
2015	Feb	16,39,391.80	17,65,150.40	-7.12%
2015	Mar	16,23,552.80	16,39,391.80	-0.97%
2015	Apr	15,48,668.40	16,23,552.80	-4.61%
2015	May	15,99,531.70	15,48,668.40	3.28%
2015	Jun	17,34,819.50	15,99,531.70	8.46%
2015	Jul	20,47,150.00	17,34,819.50	18.00%
2015	Aug	16,33,850.30	20,47,150.00	-20.19%
2015	Sep	17,76,826.30	16,33,850.30	8.75%
2015	Oct	18,67,258.10	17,76,826.30	5.09%
2015	Nov	14,46,110.40	18,67,258.10	-22.55%
2015	Dec	18,00,167.20	14,46,110.40	24.48%
2016	Jan	16,07,653.30	18,00,167.20	-10.69%
2016	Feb	13,17,999.70	16,07,653.30	-18.02%
Total		8,68,87,854.40		Infinity