



Overall



Vehicle Type



Revenue



Cancellation



Ratings

Date

01-07-2024



31-07-2024



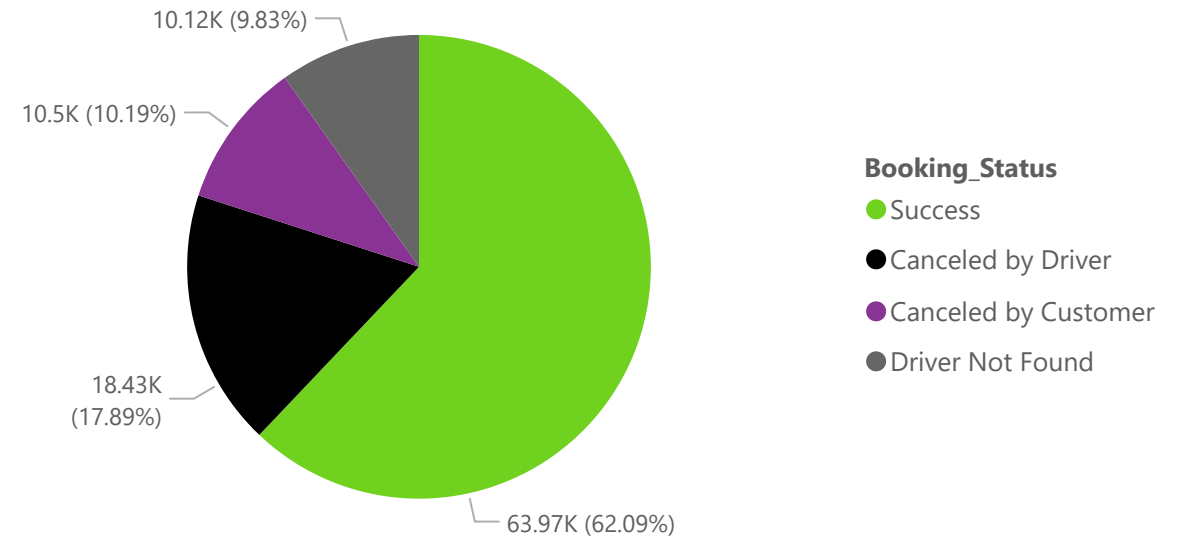
Total Bookings

103.02K

Total Bookings Value

35M

Booking Status Breakdown



Ride Volume Over Time





Overall



Vehicle Type



Revenue



Cancellation



Ratings

01-07-2024



31-07-2024



Vehicle Type	Total Booking Value	Success Booking Value	Avg. Distance Travelled	Total Distance Travelled
 Prime Sedan	8.30M	5.22M	25.01	234.5K
 Prime SUV	7.93M	4.88M	24.88	223.8K
 Prime Plus	8.05M	5.02M	25.03	227.2K
 Mini	7.99M	4.89M	24.98	225.7K
 Auto	8.09M	5.05M	10.04	92.0K
 Bike	7.99M	4.97M	24.93	227.7K
 E-Bike	8.18M	5.05M	25.15	230.8K



Overall



Vehicle Type



Revenue

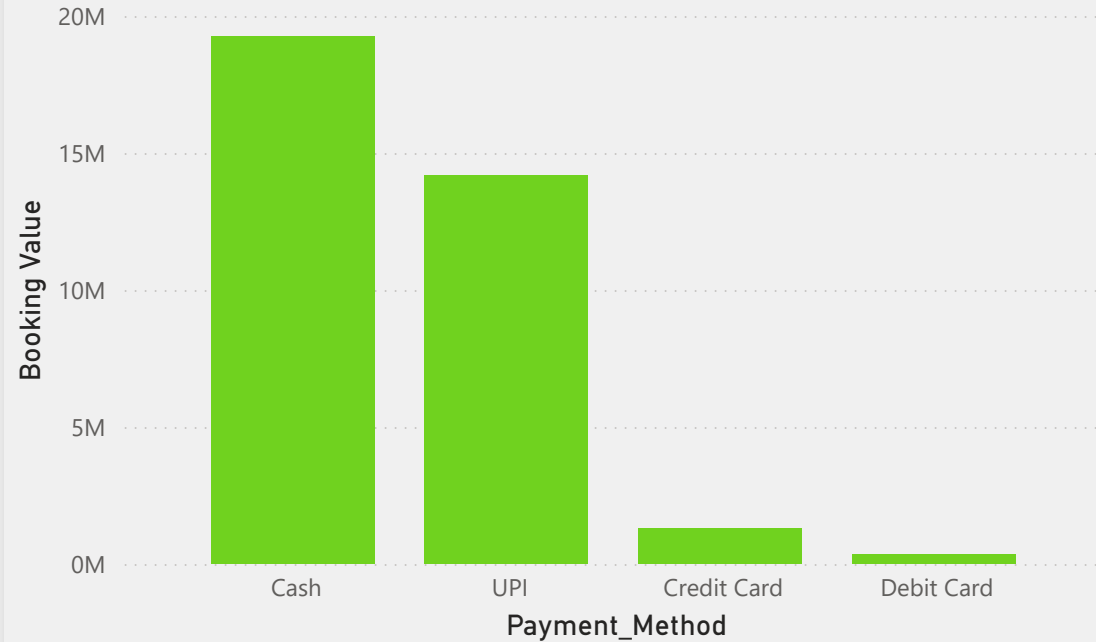


Cancellation



Ratings

Revenue By Payment Method



Date

01-07-2024



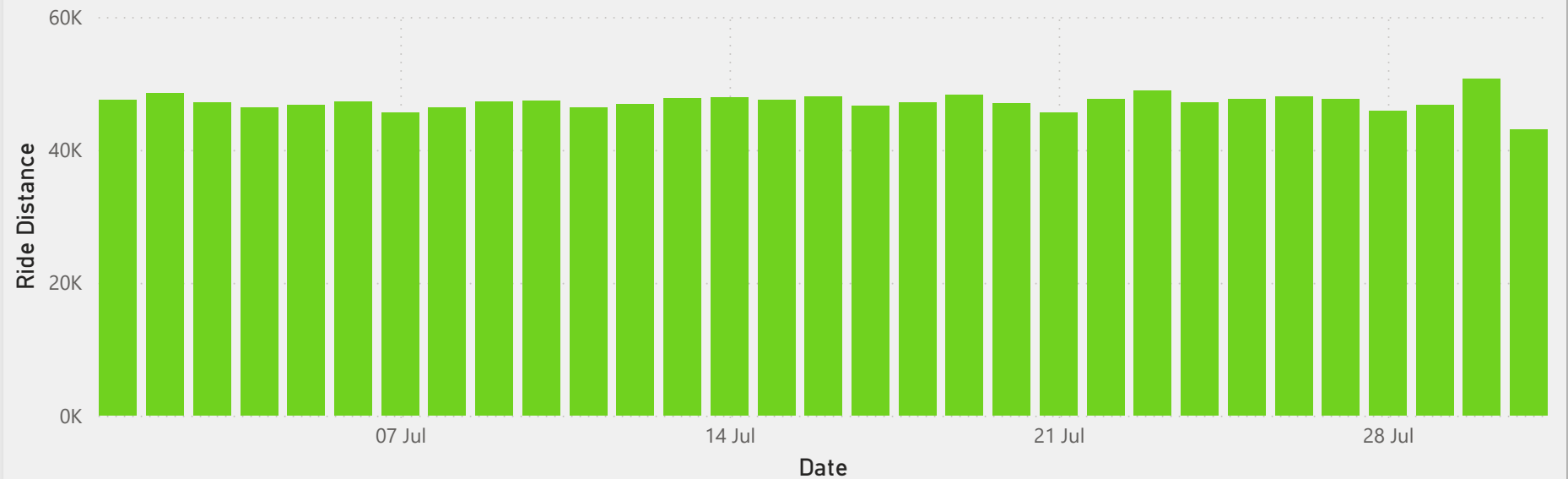
31-07-2024



Top 5 Customers

Customer_ID	Sum of Booking_Value
CID308763	6281
CID353074	6110
CID734557	6177
CID785112	8025
CID836942	6019
Total	32612

Revenue By Payment Method





Overall



Vehicle Type



Revenue



Cancellation



Ratings

Date

01-07-2024



31-07-2024



Total Bookings

1,03,024

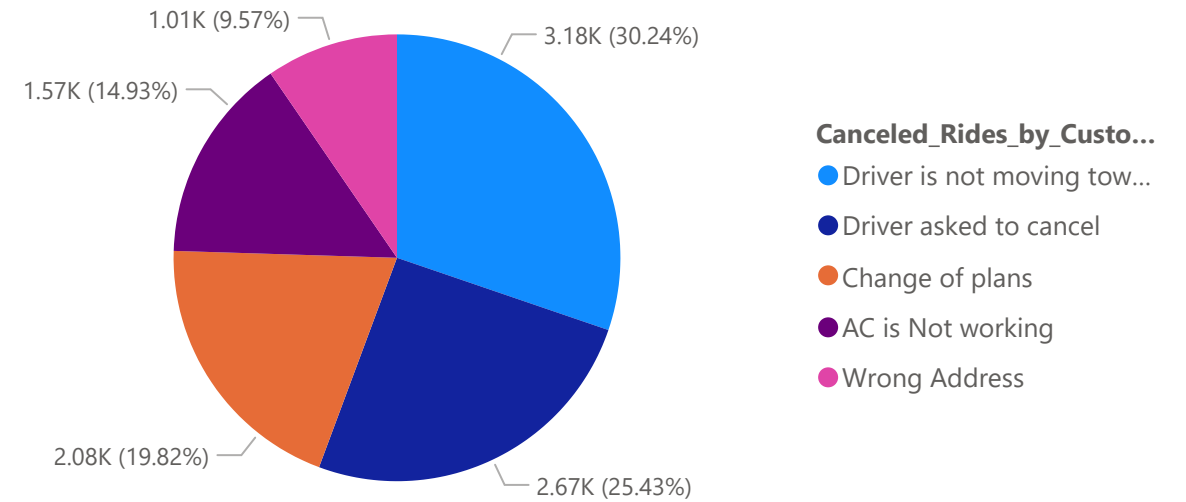
Succeeded Bookings

63967

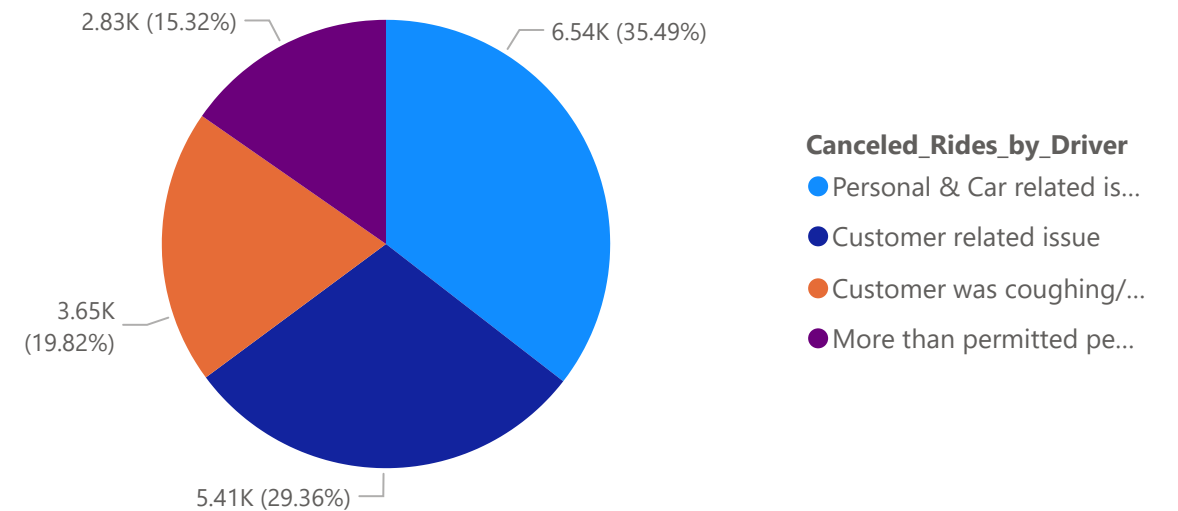
Cancelled Bookings

28933

## Cancelled Rides By Customers



## Cancelled Rides By Drivers





Overall



Vehicle Type



Revenue



Cancellation



Ratings

## DRIVER RATINGS

Apply all slicers

Date

01-07-2024

31-07-2024

Prime Sedan	Prime SUV	Prime Plus	Mini	Auto	Bike	E-Bike
3.99	4.01	4.00	3.99	4.00	3.98	4.01

## CUSTOMER RATINGS

Prime Sedan	Prime SUV	Prime Plus	Mini	Auto	Bike	E-Bike
4.00	4.00	4.01	4.00	4.00	3.99	3.99