



BANK LOAN REPORT | SUMMARY

SUMMARY

OVERVIEW

DETAILS

STATES

All

GRADE

All

PURPOSE

All

<div>TOTAL LOAN APPLICATIONS</div> <div>38.6K</div> <div>MTD 4.3K MoM 6.9%</div>	<div>TOTAL FUNDED AMOUNT</div> <div>435.8M</div> <div>MTD \$54.0M MoM 13.0%</div>	<div>TOTAL AMOUNT RECEIVED</div> <div>\$473.1M</div> <div>MTD \$58.1M MoM 15.8%</div>	<div>AVG INTEREST RATE</div> <div>12.0%</div> <div>MTD 12.4% MoM 3.5%</div>	<div>AVG DTI</div> <div>13.3%</div> <div>MTD 13.7% MoM 2.7%</div>
--	---	---	---	---

<div>GOOD LOAN ISSUED</div> <div><div>86.2%</div></div> <div><div>Good Loan Applications</div><div>33.2K</div><div>Good Loan Funded Amount</div><div>\$370.2M</div><div>Good Loan Recivied Amount</div><div>\$435.8M</div></div>	<div>BAD LOAN ISSUED</div> <div><div>13.8%</div></div> <div><div>Bad Loan Applications</div><div>5.3K</div><div>Bad Loan Funded Amount</div><div>\$65.5M</div><div>Bad Loan Recivied Amount</div><div>\$37.3M</div></div>
--	---

LOAN STATUS							
Loan_status	Total loan Applications	Funded Amount	Amount Received	MTD Funded Amount	MTD Amount Received	Avg Interest Rate	Avg DTI
Fully Paid	32145	35,13,58,350	\$41,15,86,256	\$4,13,02,025	\$4,78,15,851	11.64%	13.17%
Charged Off	5333	6,55,32,225	\$3,72,84,763	\$87,32,775	\$53,24,211	13.88%	14.00%
Current	1098	1,88,66,500	\$2,41,99,914	\$39,46,625	\$49,34,318	15.10%	14.72%
Grand Total	38576	43,57,57,075	\$47,30,70,933	\$5,39,81,425	\$5,80,74,380	12.05%	13.33%



BANK LOAN REPORT | OVERVIEW

SUMMARY

OVERVIEW

DETAILS

SELECT MEASURE

Total loan Ap... ▾

STATES

All ▾

GRADE

All ▾

GOOD VS BAD LOAN

All ▾

TOTAL LOAN APPLICATIONS

38.6K

MTD

4.3K

MoM

6.9%

TOTAL FUNDED AMOUNT

435.8M

MTD

\$54.0M

MoM

13.0%

TOTAL AMOUNT RECEIVED

\$473.1M

MTD

\$58.1M

MoM

15.8%

AVG INTEREST RATE

12.0%

MTD

12.4%

MoM

3.5%

AVG DTI

13.3%

MTD

13.7%

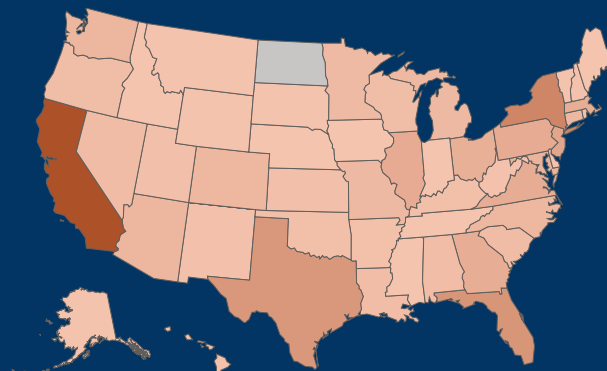
MoM

2.7%

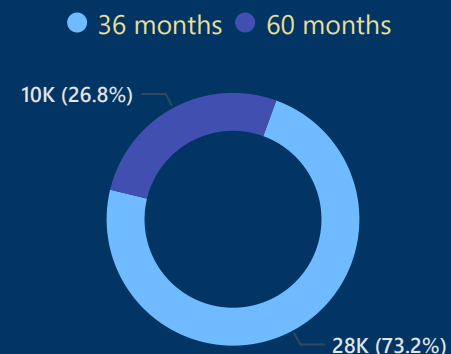
Total loan Applications by Month



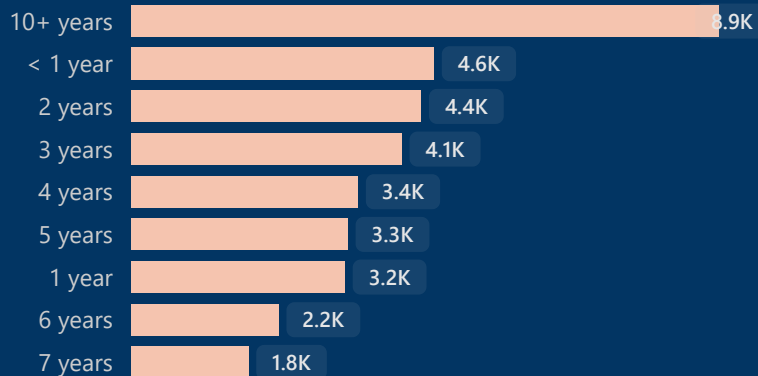
Total loan Applications by State



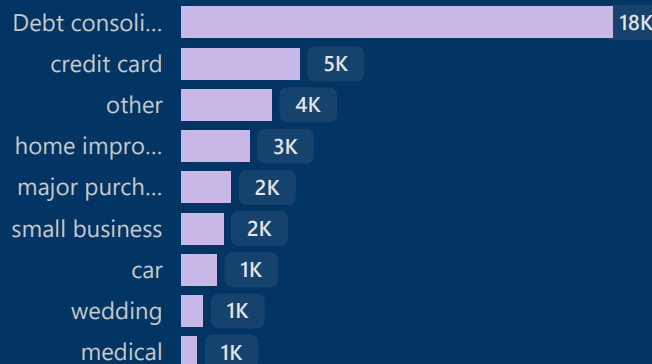
Total loan Applications by Term



Total loan Applications by Employee Length



Total loan Applications by Purpose



Total loan Applications by Home Ownership





BANK LOAN REPORT | DETAILS

TOTAL LOAN APPLICATIONS

38.6K

MTD

4.3K

MoM

6.9%

TOTAL FUNDED AMOUNT

435.8M

MTD

\$54.0M

MoM

13.0%

TOTAL AMOUNT RECEIVED

\$473.1M

MTD

\$58.1M

MoM

15.8%

AVG INTEREST RATE

12.0%

MTD

12.4%

MoM

3.5%

AVG DTI

13.3%

MTD

13.7%

MoM

2.7%

SUMMARY

OVERVIEW

DETAILS

STATES

All



GRADE

All



GOOD VS BAD LOAN

All



ID	Purpose	Home Ownership	Grade	Sub_grade	Issue_date	Funded Amount	Int_rate	Installment	Amount Received
54734	Debt consolidation	RENT	B	B4	09 August 2021	25,000	0.12	829.10	\$29,330
55742	credit card	RENT	B	B5	08 May 2021	7,000	0.11	228.22	\$8,216
57245	Debt consolidation	OWN	C	C2	10 March 2021	1,200	0.13	40.50	\$1,458
57416	Debt consolidation	RENT	C	C3	09 November 2021	10,800	0.14	366.86	\$13,208
58915	Debt consolidation	RENT	B	B3	08 April 2021	7,500	0.10	162.34	\$5,844
59006	credit card	MORTGAGE	C	C5	09 September 2021	3,000	0.14	102.92	\$3,705
61390	credit card	MORTGAGE	A	A5	10 February 2021	4,000	0.08	125.13	\$4,452
61419	Debt consolidation	RENT	D	D2	10 February 2021	5,600	0.15	194.02	\$6,475
62102	Debt consolidation	RENT	B	B1	10 April 2021	3,200	0.10	103.08	\$3,414
65426	car	MORTGAGE	B	B1	09 August 2021	4,000	0.11	131.22	\$2,755
65640	home improvement	MORTGAGE	C	C2	08 May 2021	5,000	0.11	87.19	\$3,154
66431	Debt consolidation	RENT	B	B5	09 February 2021	2,525	0.12	84.12	\$3,028
66749	Debt consolidation	MORTGAGE	C	C4	08 December 2021	10,625	0.13	360.43	\$12,975
66943	Debt consolidation	RENT	B	B4	10 August 2021	2,800	0.11	61.57	\$3,144
66964	Debt consolidation	MORTGAGE	D	D3	08 June 2021	7,500	0.13	253.58	\$9,129
67503	Debt consolidation	MORTGAGE	A	A4	09 October 2021	10,000	0.09	316.11	\$11,280
68163	small business	MORTGAGE	A	A3	10 February 2021	3,000	0.07	92.82	\$3,342
68381	Debt consolidation	RENT	A	A5	08 March 2021	6,625	0.09	209.54	\$7,542
68817	major purchase	MORTGAGE	C	C1	08 March 2021	10,000	0.11	327.53	\$11,709