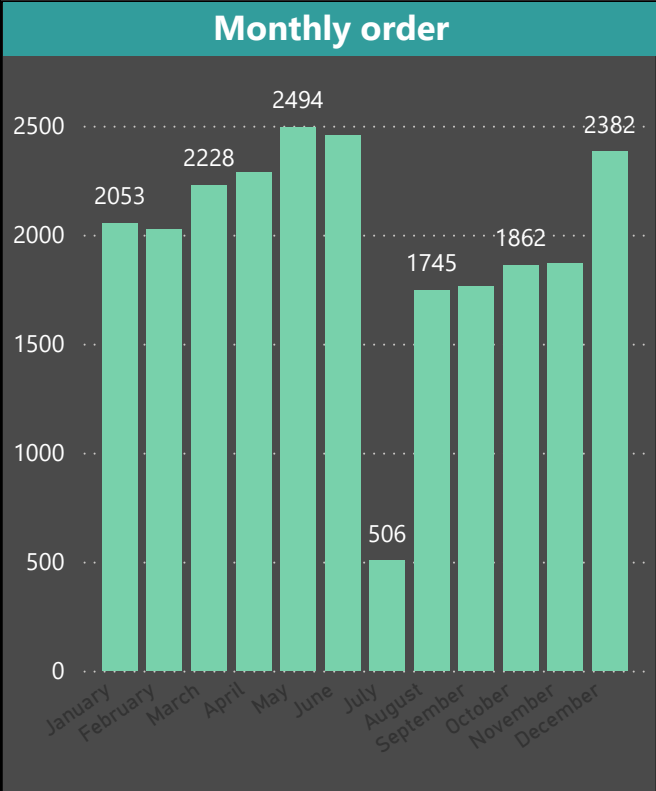
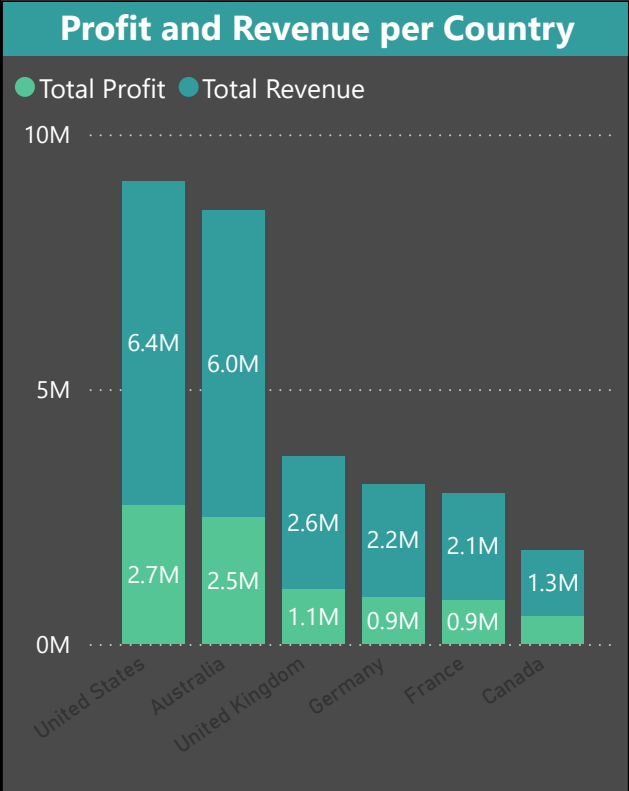
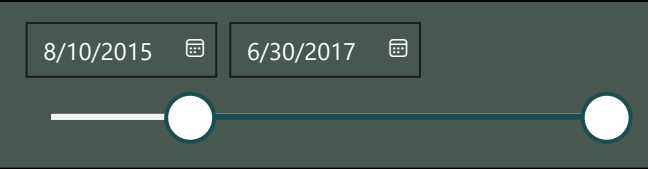


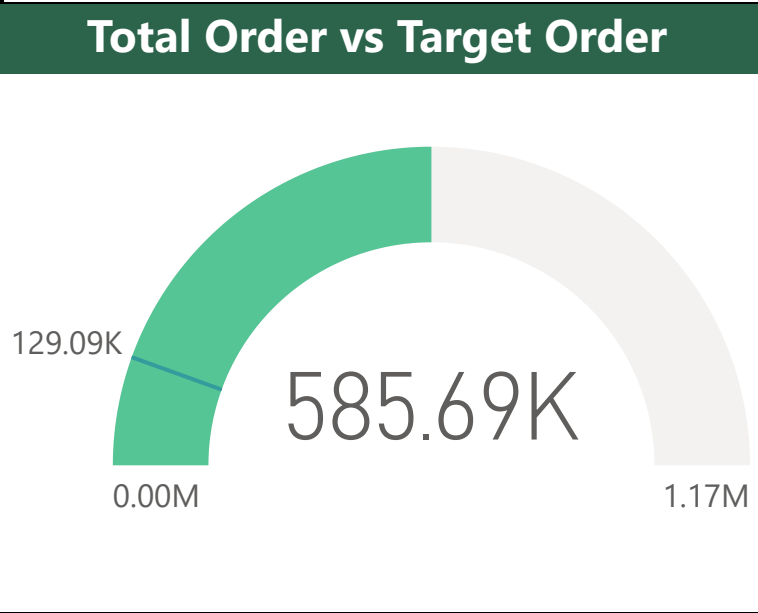
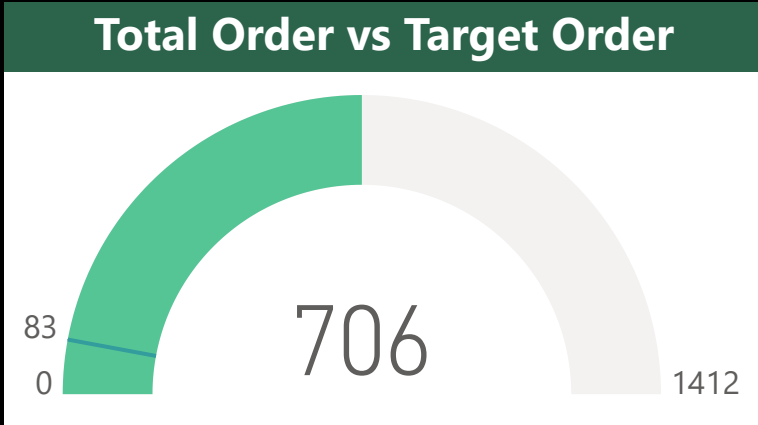
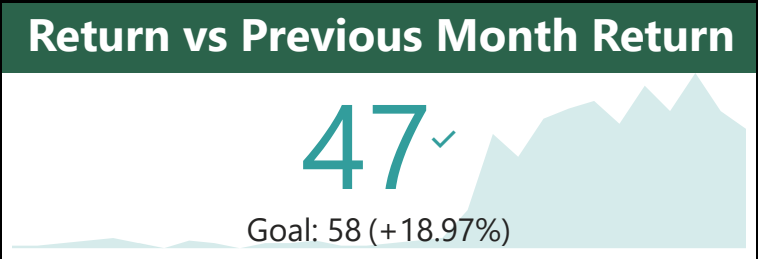
Total Revenue	Total Profit
20.54M	8.69M

Total Order	Total Return
24K	1779

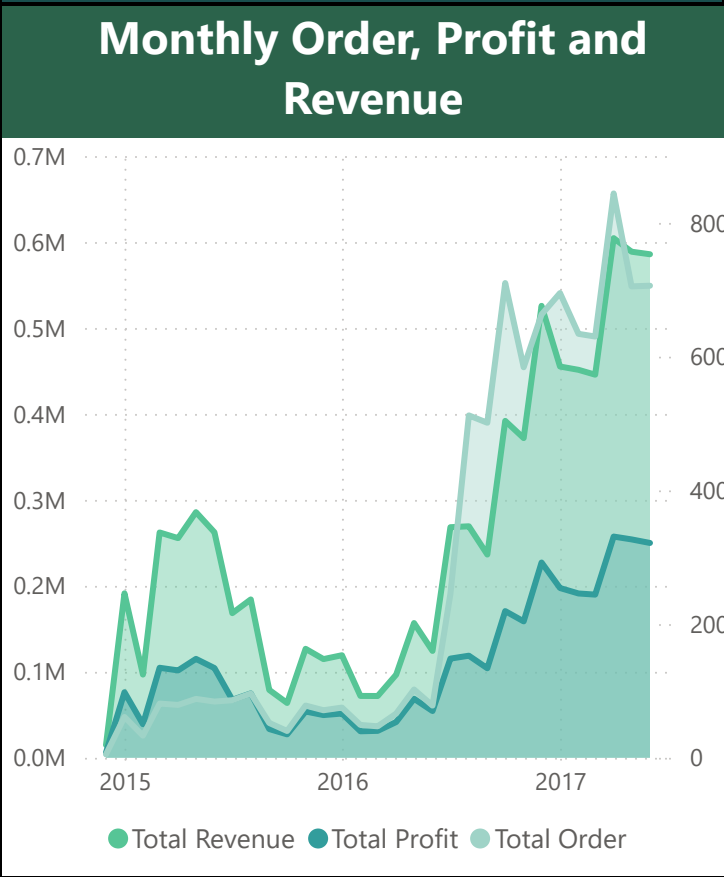
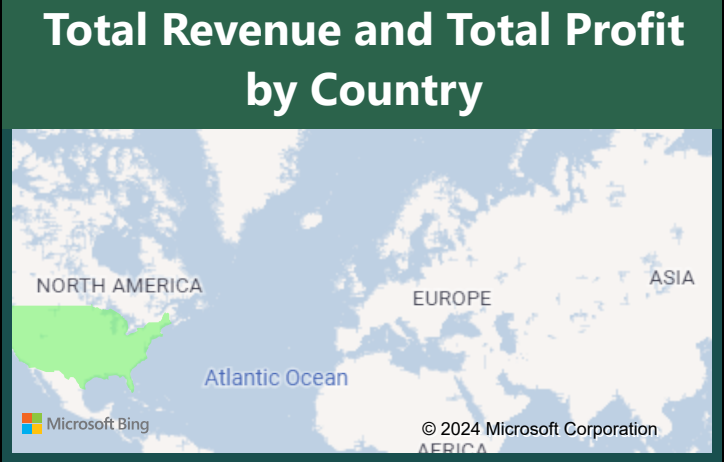
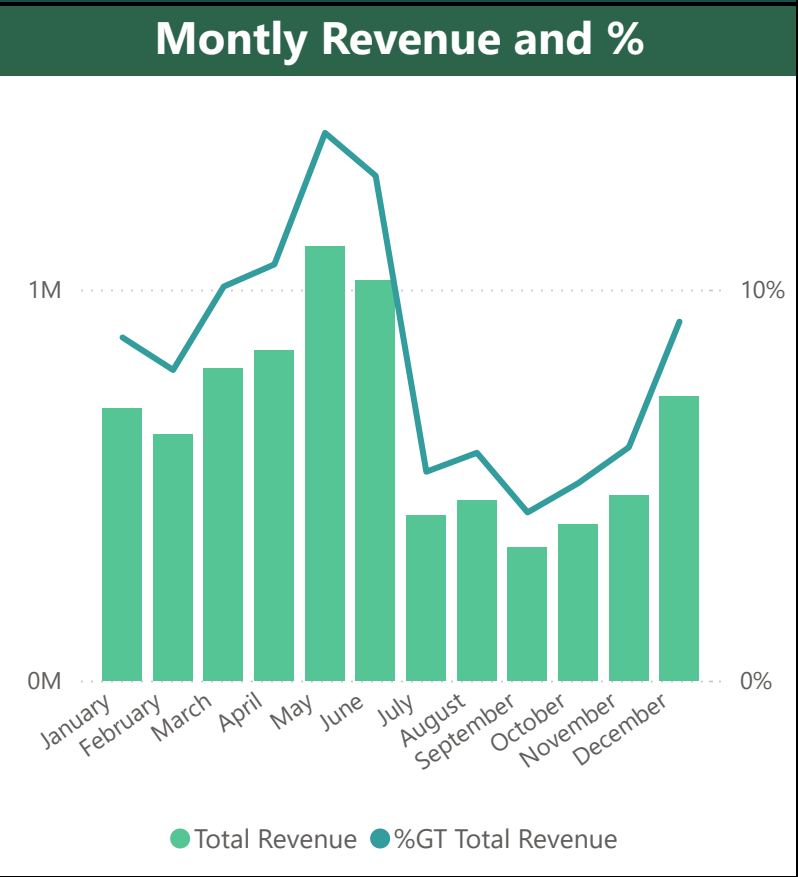


Subcategory With Highest Revenue	Product With Highest Revenue
Road Bikes	Mountain-200 Black, 46

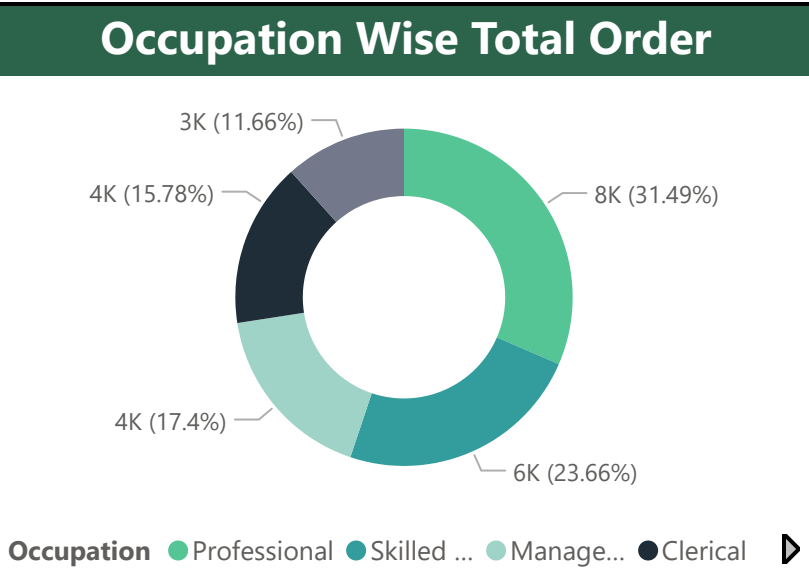
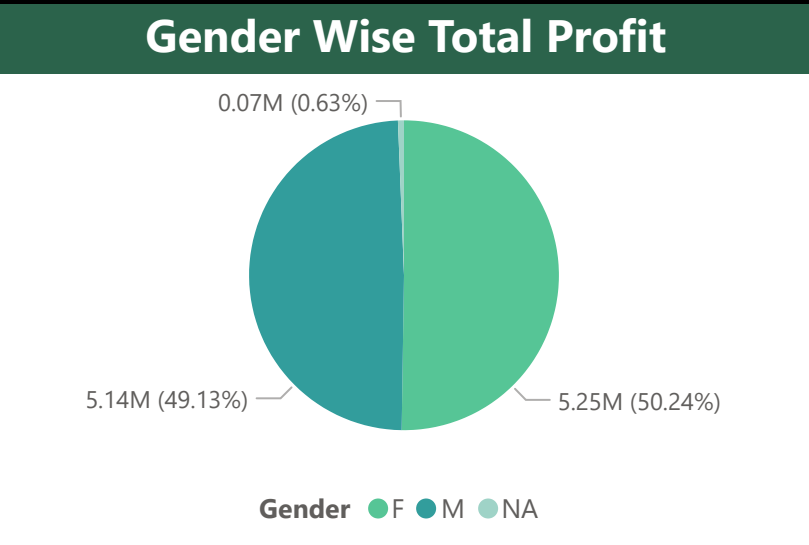
SubcategoryName	Total Revenue	% of Order
Road Bikes	7,785,247.73	▲ 23.41%
Mountain Bikes	7,706,259.46	▲ 17.57%
Touring Bikes	3,771,564.66	▲ 8.44%
Tires and Tubes	380,826.68	▲ 36.10%
Helmets	205,833.94	▲ 23.98%
Jerseys	158,564.94	▲ 12.37%
Bottles and Cages	107,744.94	▲ 17.82%
Total	20,535,163.57	94.07%



Australia	Germany
Canada	United Kingdom
France	United States



Total Order	Total Revenue
25K	24.91M



Full Name	Total Order	Total Revenue	Total Profit
MR. DALTON PEREZ	26	1,513.14	870.16
MR. FERNANDO BARNES	26	1,839.01	1,081.60
MR. RYAN THOMPSON	26	1,596.61	936.66
MRS. HAILEY PATTERSON	26	1,615.66	954.36
MRS. SAMANTHA JENKINS	26	1,739.58	997.67
MR. JASON GRIFFIN	25	1,613.88	917.42
MRS. ASHLEY HENDERSON	25	1,716.76	995.51
MR. CHARLES JACKSON	24	1,776.69	1,064.88
MR. DANIEL DAVIS	24	1,403.85	855.37
MR. HENRY GARCIA	24	1,442.96	848.68
MR. MASON ROBERTS	24	1,526.03	889.00
MRS. JENNIFER SIMMONS	24	1,464.79	848.09
MS. APRIL SHAN	24	1,424.49	844.31
MRS. NANCY CHAPMAN	23	1,111.23	648.88
MR. LUIS DIAZ	17	1,002.05	549.95
MRS. ANA PERRY	17	1,335.85	770.30
MR. ANTONIO BENNETT	16	1,001.38	570.88
MR. JOSÉ HERNANDEZ	16	904.53	518.87
Total	25164	24,914,586.82	10,457,715.43

