

Credit Card Transaction Report - By Keval

Medium Low High

F M

Q2 Q3 Q1 Q4

Revenue

Total Transaction

55.32M

45M

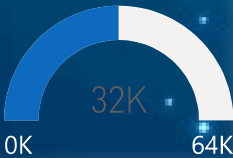
Total Transaction Count

Interest Earned

656K

7.84M

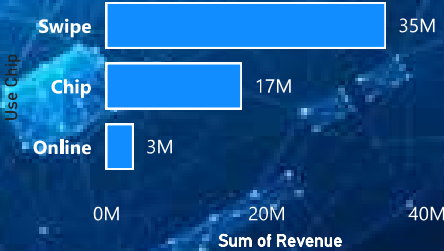
Customer Satisfaction Score



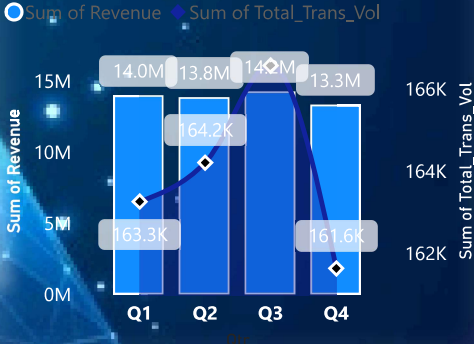
All

Card_Category	Sum of Total_Trans_Amt	Sum of Interest_Earned	Sum of Revenue
Blue	36957875	64,95,887.74	4,61,39,397.74
Gold	2024078	3,73,784.16	24,54,072.16
Platinum	953314	1,61,629.05	11,35,608.05
Silver	4586746	8,12,081.28	55,86,332.28
Total	44522013	78,43,382.23	5,53,15,410.23

Revenue by using Chip



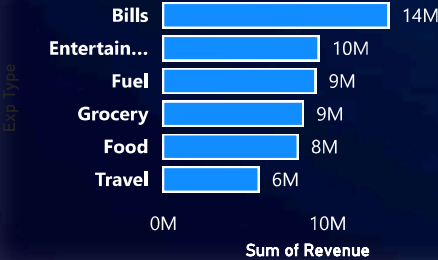
Revenue and Sum of Total Transaction By Quater



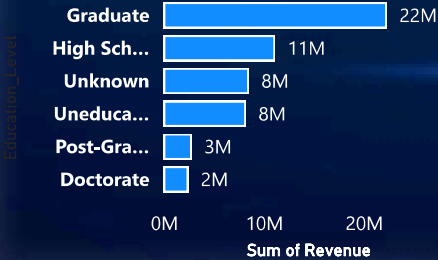
Revenue by Card Type



Revenue by Exp Type



Revenue by Education



Revenue by Job



Revenue by Age Group

