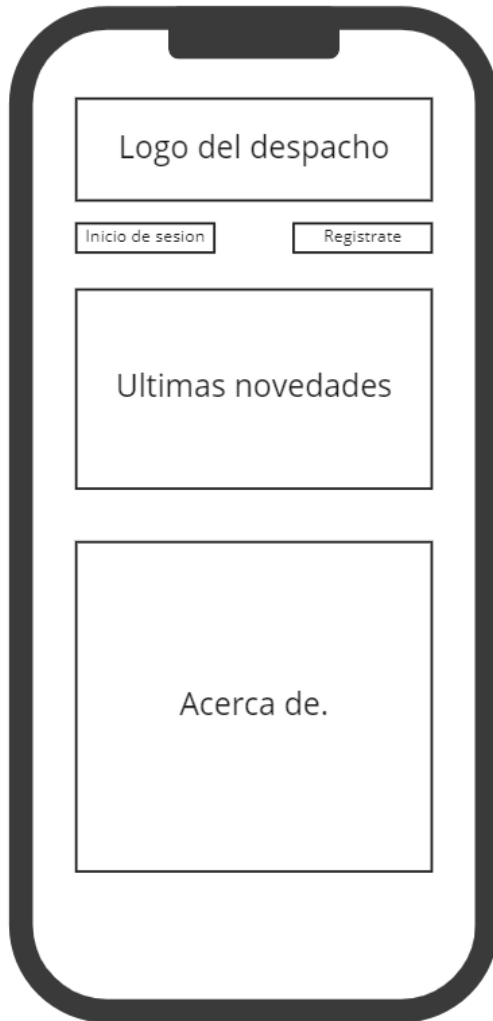


## HOME



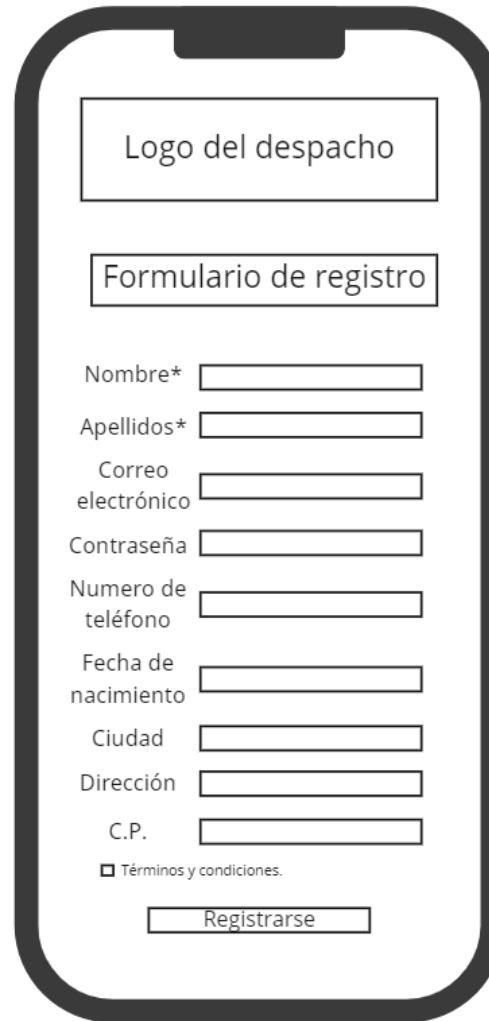
Logo del despacho

[Inicio de sesion](#) [Registrate](#)

Ultimas novedades

Acerca de.

## REGISTRO



Logo del despacho

Formulario de registro

Nombre\*

Apellidos\*

Correo electrónico

Contraseña

Numero de teléfono

Fecha de nacimiento

Ciudad

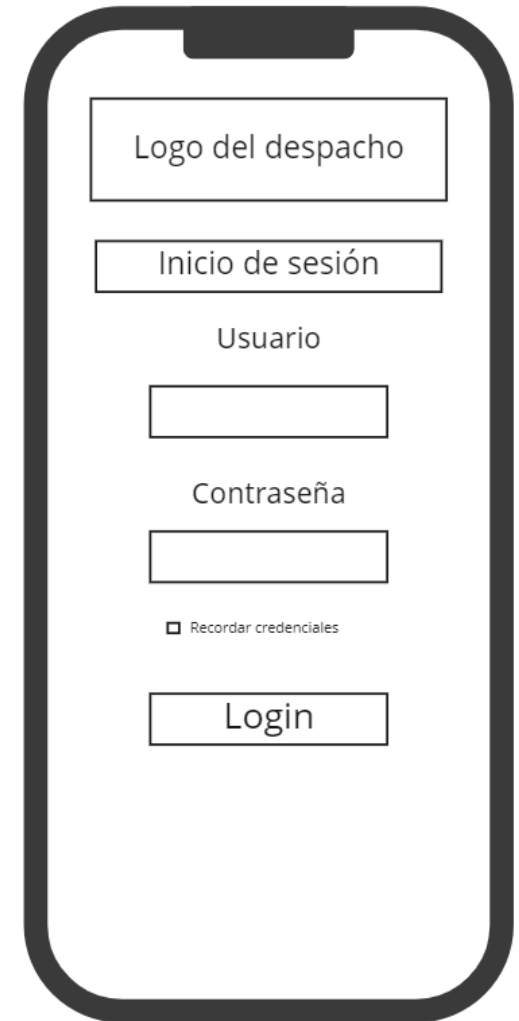
Dirección

C.P.

☐ Términos y condiciones.

[Registrarse](#)

## INICIO DE SESIÓN



Logo del despacho

[Inicio de sesión](#)

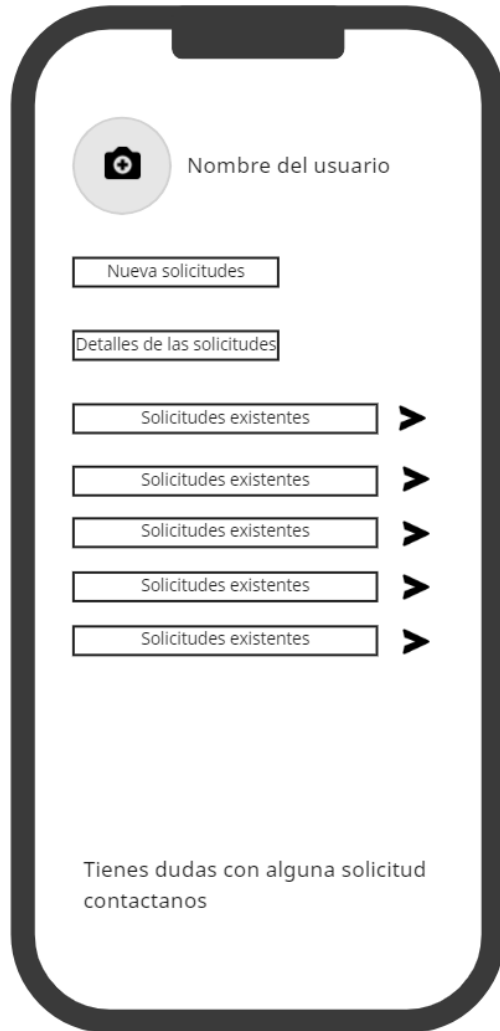
Usuario

Contraseña

☐ Recordar credenciales

[Login](#)

## Dashboard usuario



UI Mockup of a User Dashboard. It features a profile section with a camera icon and the text 'Nombre del usuario'. Below this is a list of menu items: 'Nueva solicitudes', 'Detalles de las solicitudes', and five instances of 'Solicitudes existentes', each followed by a right-pointing chevron. At the bottom, there is a text prompt: 'Tienes dudas con alguna solicitud contactanos'.

Nombre del usuario

Nueva solicitudes

Detalles de las solicitudes

Solicitudes existentes ➤

Solicitudes existentes ➤

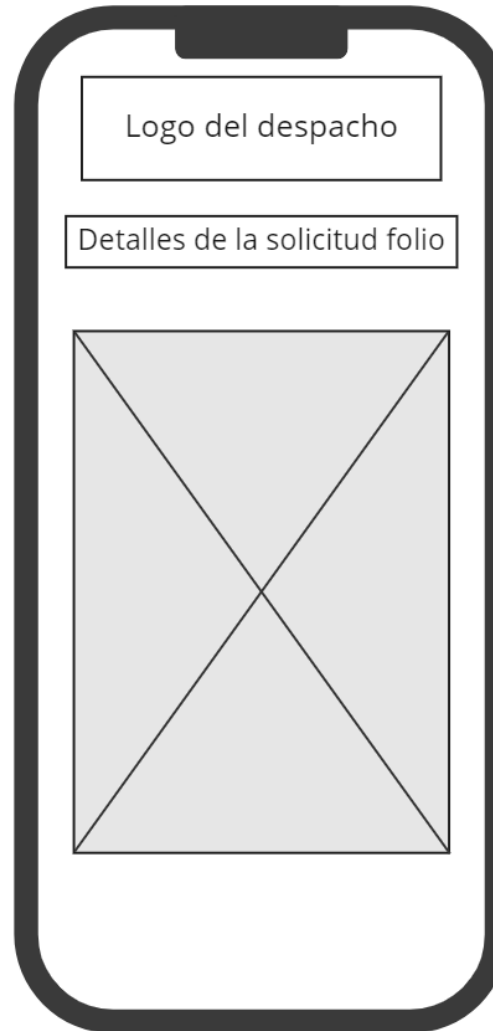
Solicitudes existentes ➤

Solicitudes existentes ➤

Solicitudes existentes ➤

Tienes dudas con alguna solicitud contactanos

## Detalles de solicitudes

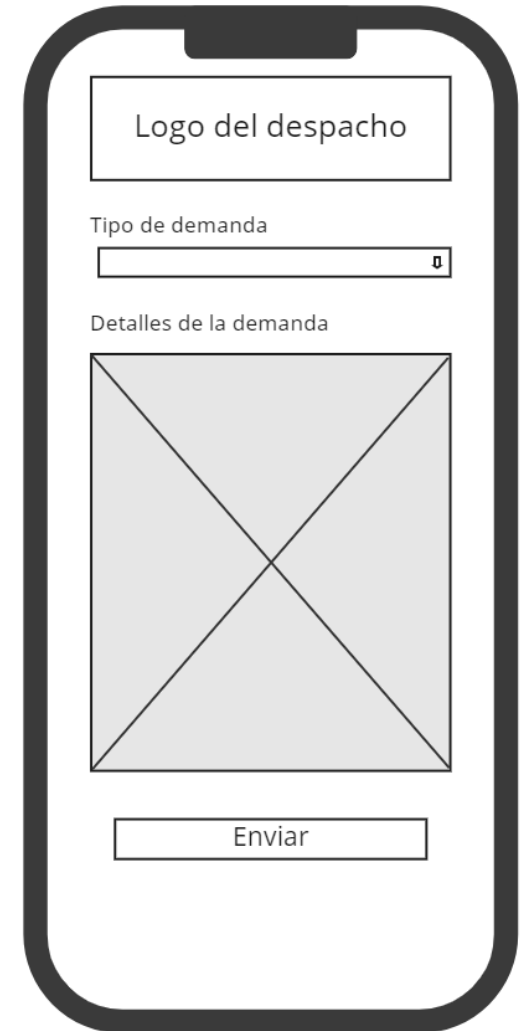


UI Mockup of a Request Details screen. It contains a 'Logo del despacho' at the top, followed by a header 'Detalles de la solicitud folio'. The main content area is a large rectangle with a light gray background and a black 'X' across it, indicating a missing image or a placeholder.

Logo del despacho

Detalles de la solicitud folio

## Nueva solicitud



UI Mockup of a New Request screen. It starts with a 'Logo del despacho', followed by a 'Tipo de demanda' label and a text input field. Below that is a 'Detalles de la demanda' label and a large rectangle with a light gray background and a black 'X', serving as a placeholder for an image. At the bottom is an 'Enviar' button.

Logo del despacho

Tipo de demanda

Detalles de la demanda

Enviar

Detalles de pago

Logo del despacho

Método de pago

Nombre del propietario

N° de tarjeta

MM/AAAA CVV

Monto a pagar

Detalles

Pagar

This screen displays a payment form. It includes a header for the company logo, followed by input fields for the payment method, owner's name, and card number. Below these are fields for the expiration date (MM/AAAA) and the CVV. A 'Monto a pagar' (Amount to pay) field is also present. A 'Detalles' (Details) section is indicated by a placeholder box, and a 'Pagar' (Pay) button is at the bottom.

Confirmacion email

Logo del despacho

Email a cliente

This screen shows the email confirmation step. It features the company logo at the top and a large placeholder box for the email content, labeled 'Email a cliente'.

Dashboard Administrador

Logo del despacho

Ingresos recibidos: \$0,000,000.00

Solicitudes en proceso

Nuevas Solicitudes

This screen is the administrator's dashboard. It starts with the company logo and shows the total revenue received: 'Ingresos recibidos: \$0,000,000.00'. Below this are two main sections: 'Solicitudes en proceso' (Requests in process) and 'Nuevas Solicitudes' (New Requests), each represented by a placeholder box.

## Detalles de solicitudes

Logo del despacho

Status: No iniciado

[Ver detalles en WORD](#)

Comentarios



Iniciar solicitud

## Envia Mail Cliente

Logo del despacho

Mail Cambio de status

