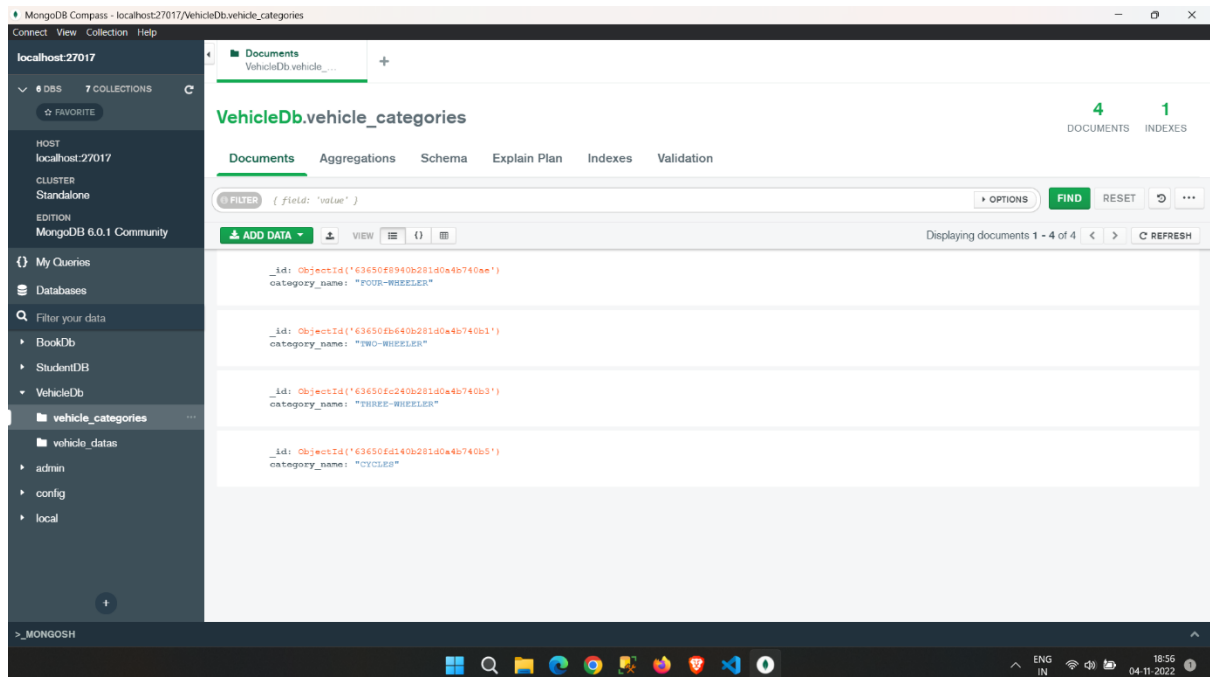


❖ internal exam question Output :=

Category :=



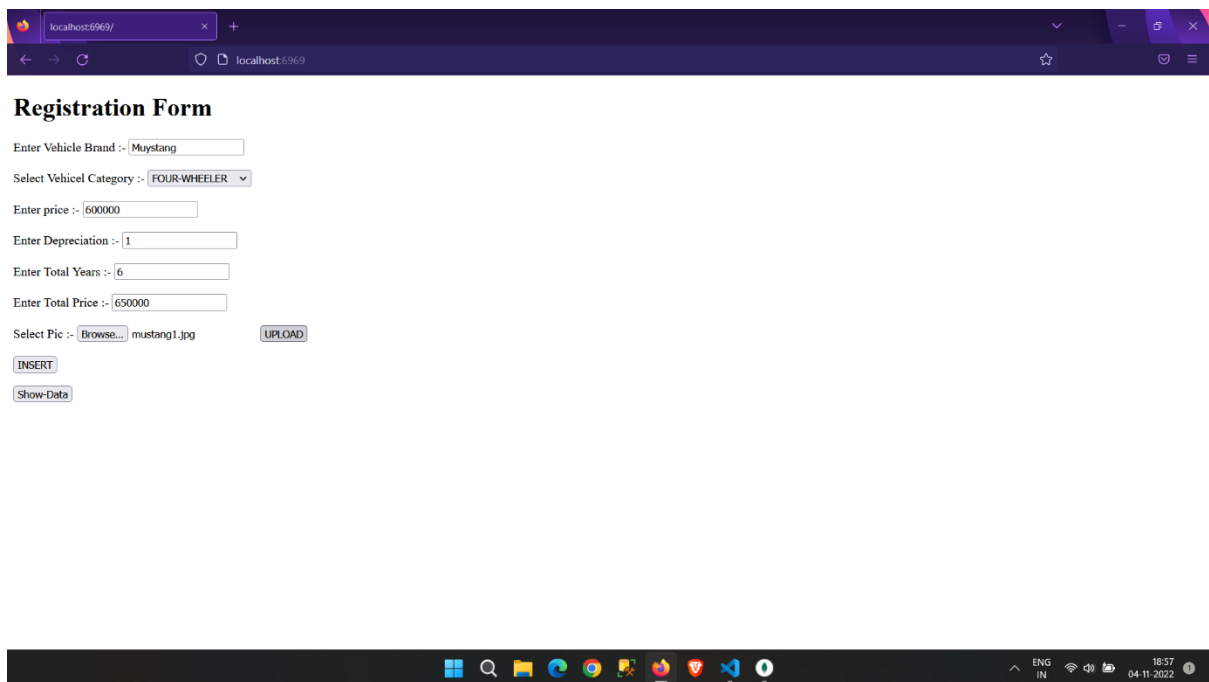
Form Design Interface :=

The screenshot shows a web browser window with the URL `localhost:5969/`. The page title is "Registration Form". The form contains the following fields and controls:

- Enter Vehicle Brand :-
- Select Vehicel Category :- FOUR-WHEELER (dropdown menu)
- Enter price :-
- Enter Depreciation :-
- Enter Total Years :-
- Enter Total Price :-
- Select Pic :- Browse... No file selected. UPLOAD
- INSERT button
- Show-Data button

The bottom status bar shows the command prompt with the prompt `>_MONGOSH`.

Insert vehicle data :=



Registration Form

Enter Vehicle Brand :-

Select Vehicel Category :-

Enter price :-

Enter Depreciation :-

Enter Total Years :-

Enter Total Price :-

Select Pic :-

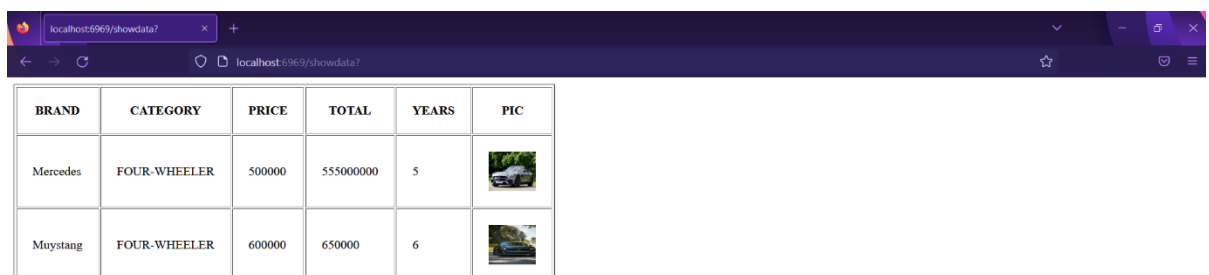
Image-Upload Successfully :=




Data-Inserted Successfully :=



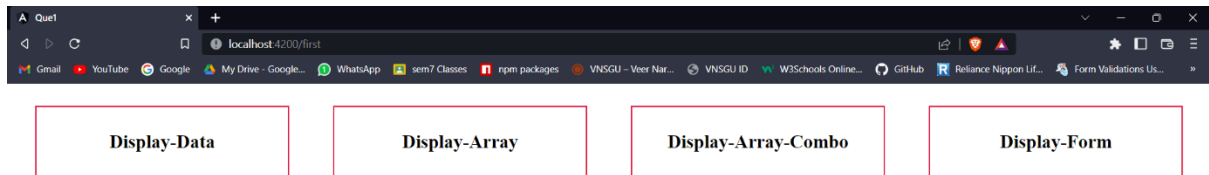
Show Vehicle Data :=



BRAND	CATEGORY	PRICE	TOTAL	YEARS	PIC
Mercedes	FOUR-WHEELER	500000	555000000	5	
Mustang	FOUR-WHEELER	600000	650000	6	

❖ Q-1) Angular Output :=

Display Data :=



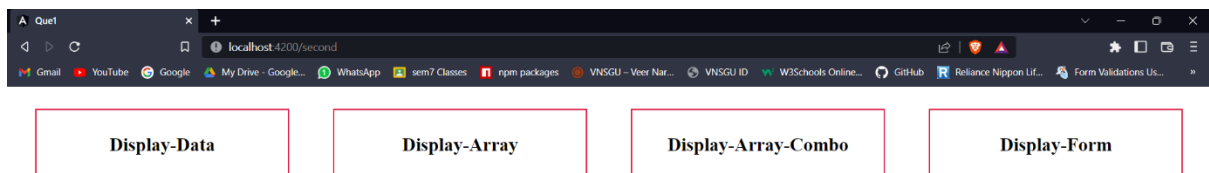
Integer Value --> 42

String Value --> Kevin Patel

Date Value --> Sat Nov 05 2022 19:25:41 GMT+0530 (India Standard Time)



Display Array Values :=




==>Array Values are :-

- 1
- 2
- 3
- 4
- 5



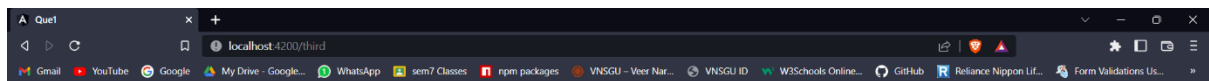
Combo = textbox :



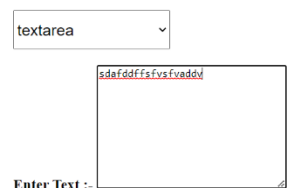
==>Combo Selection :-



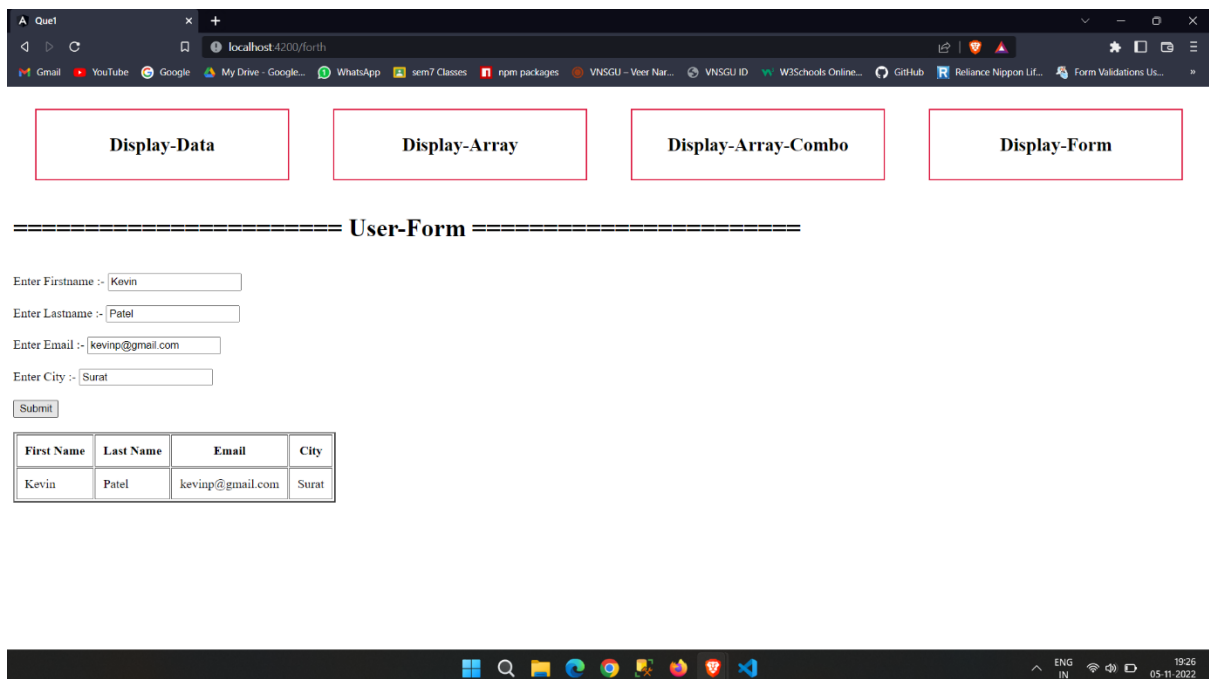
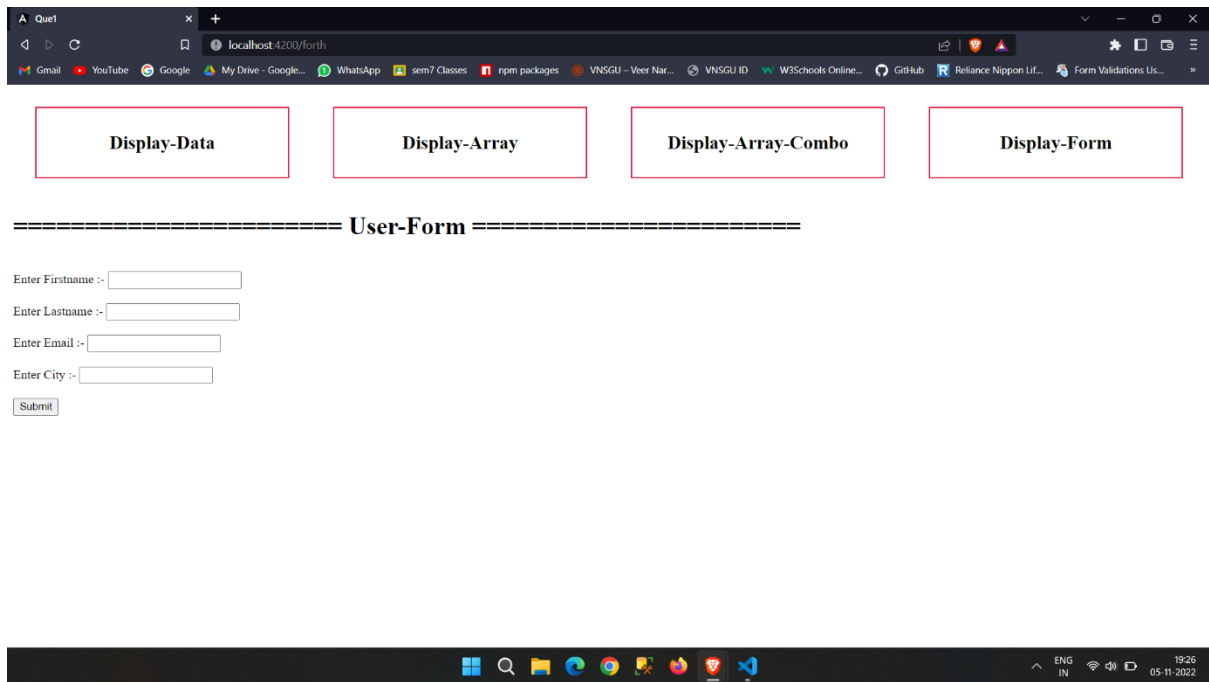
Combo = TextArea :



==>Combo Selection :-



Display Form Values :=



❖ Q-2) MEAN Output :=

The screenshot shows a web browser window with the URL `localhost:4200/add-product`. The page has a navigation bar with links: [Product](#), [Home](#), [Add-Product](#), and [List Product](#). The main heading is **Add-Product**. Below the heading is a form with the following fields:

- Product-Name
- Product-Price
- Product-Category
- Manufacturer
-

The Windows taskbar at the bottom shows the time as 19:13 on 05-11-2022.

The screenshot shows a web browser window with the URL `localhost:4200`. The page has a navigation bar with links: [Product](#), [Home](#), [Add-Product](#), and [List Product](#). The main heading is **Product List**. Below the heading is a table with the following data:

Product-Name	Product-Price	Manufacturer	Product-Category	Edit Delete
chair	23000	hjhikhn	aaa	<input type="button" value="Edit"/> <input type="button" value="Delete"/>

The Windows taskbar at the bottom shows the time as 19:14 on 05-11-2022.

Product Home Add-Product List Product

Edit-Product

Product-Name
chair

Product-Price
23000

Product-Category
furniture

Manufacturer
hjhkhkh

Submit Form

Type here to search 32°C Clear 19:14 05-11-2022