

Summary

31-01-2018

31-03-2021

Case_Type

All

Speciality_Name

All

709K

Latest Month Wait List

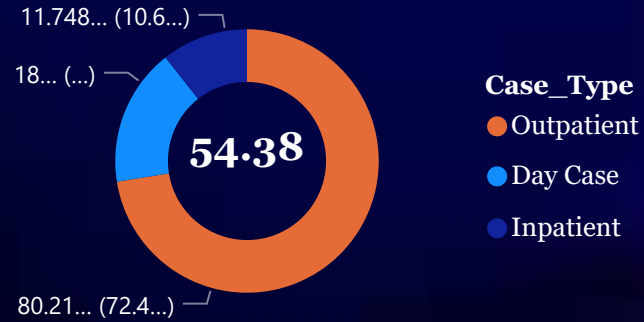
640K

PY Latest Month Wait List

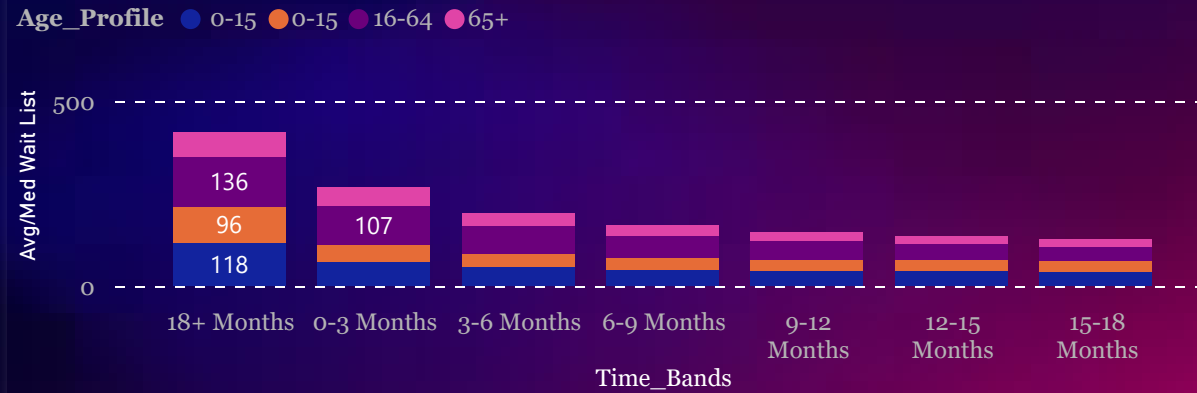
Average

Median

Avg/Med Wait List by Case_Type



Avg/Med Wait List by Time_Bands and Age_Profile



Paediatric ENT

272.15
Avg/Med Wait List

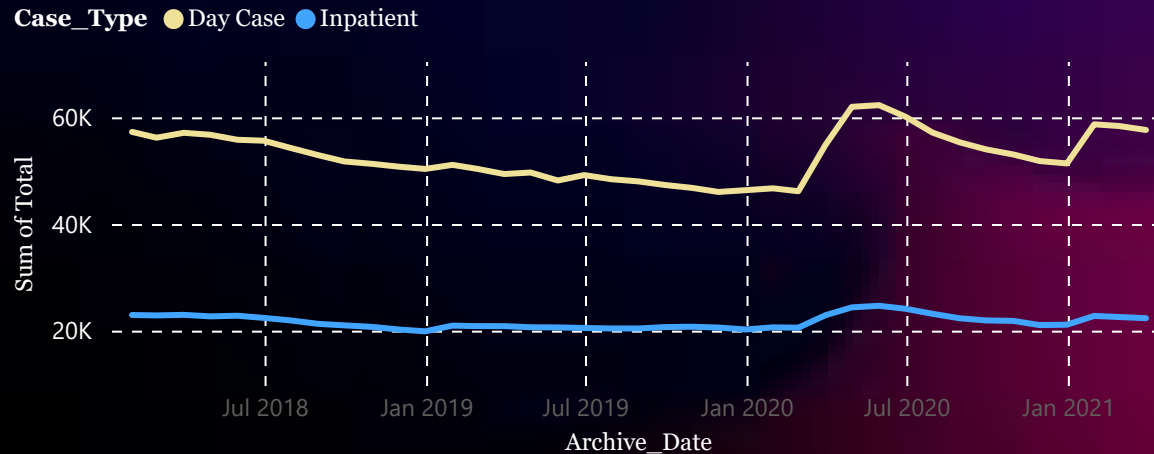
Paed Orthopaedic

264.45
Avg/Med Wait List

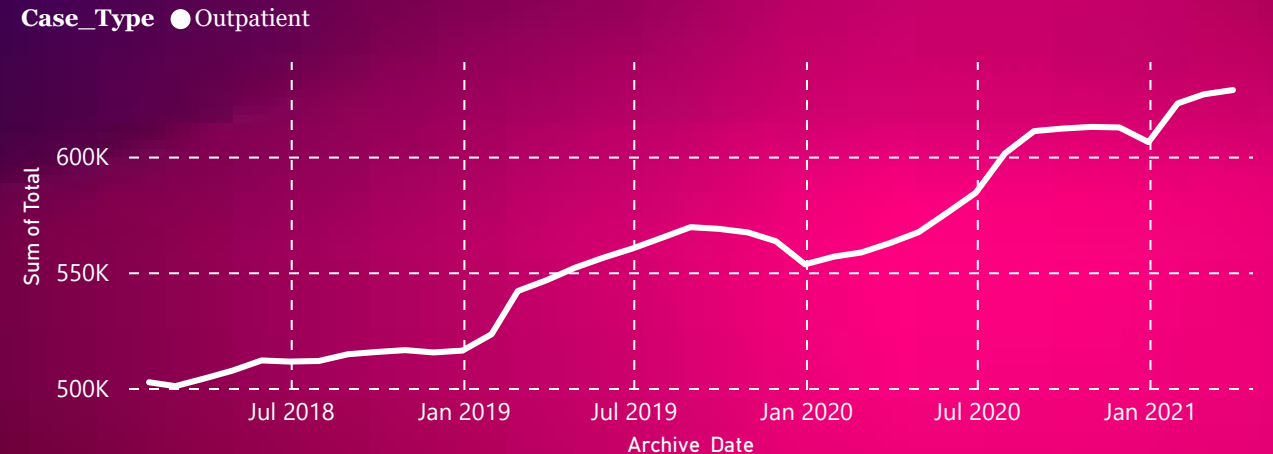
Paediatric Dermatology

233.15

Sum of Total by Archive_Date and Case_Type



Sum of Total by Archive_Date and Case_Type



Detailed View

Archive_Date

31-01-2018

31-03-2021

Case_Type

All

Speciality_Name

All

Age_Profile

All

Time_Bands

All

Archive_Date	Day Case	Inpatient	Outpatient	Total
31 March 2021	57631	22342	628756	708729
Vascular Surgery			14108	14108
65+			5736	5736
9-12 Months			398	398
6-9 Months			825	825
3-6 Months			993	993
18+ Months			1411	1411
15-18 Months			387	387
12-15 Months			511	511
0-3 Months			1211	1211
16-64			8351	8351
9-12 Months			546	546
6-9 Months			1103	1103
3-6 Months			1207	1207
Total	2059882	845348	21735739	2464096