



Design Document



Web Creation Boot Camp

DGM 6501

Yuan-Chun Su

Table of Contents

Introduction	2
Goal.....	2
Audience	2
Success.....	2
Navigation	3
Home Page.....	3
Main Page of Animation Movies/TV Series	3
Detail Pages of Animation Movies/TV Series	3
Studio Page	4
About Page.....	4
Sitemap.....	4
Directory Structure	5
Wireframes.....	6
Home Page.....	6
Main Page of Movies	7
Detail Pages of Different Movies.....	8
Main Page of TV Series	9
Detail Pages of Different TV Series	10
Studio Page	11
About Page.....	12
Selecting Font	13
Selecting Color Scheme.....	13
Conclusion	13
References and Sources	14

AniFan

A Website That Introduces Animation Movies and TV Series

Introduction

Goal

I'm always a big fan of animations, so the goal of creating this website is to share some animation movies and TV series. This website will include pages that introduce plots, characters, and images of each animation. In addition, the website will also provide information about the studios that made the animations shared on this website.

Audience

The target audience of this website are people who are interested but new to animations. This site can give beginners some good choices to start with. Furthermore, other animation fans are also welcome to visit and explore contents that might fit their interests.

Success

Since this website is only for sharing information, I consider my website to be successful when there are over 500 visitors every week. Also, over 90% of the feedbacks and comments are positive will be seen as a part of success.

Navigation

In my website, I provide multiple navigations that leads users to different pages. The main way is the navigation bar I put in the header of my website and the logo that can link to the home page. Also, by looking at the navigation bar, the tab with a blue background tells users which page they are on. The second part is the sitemap I put in the footer with links to different pages.

In addition, here are the content of the pages in my website and some ways to visit these pages.

Home Page

Shows the mission (sharing animation movies and series) of this website, poster images of movies and TV series with links that can lead to the main page of animation movies/TV series, and images of upcoming movies. Users can come to this page by clicking the logos or the home tag in the header.

Main Page of Animation Movies/TV Series

A main page that shows brief information of each animation movies/TV series and provide links to detail pages that give more detail introduction. Users can come to this page by clicking the movies/TV series tag or the explore more button in the home page.

Detail Pages of Animation Movies/TV Series

Pages that are more interactive and introduce more about the plots and character of each movies/TV series. Users can also choose to go to a specific movie/TV series page directly using links in the navigation bar. Users can come to this page by choosing the animation name in the drop down menu in the header

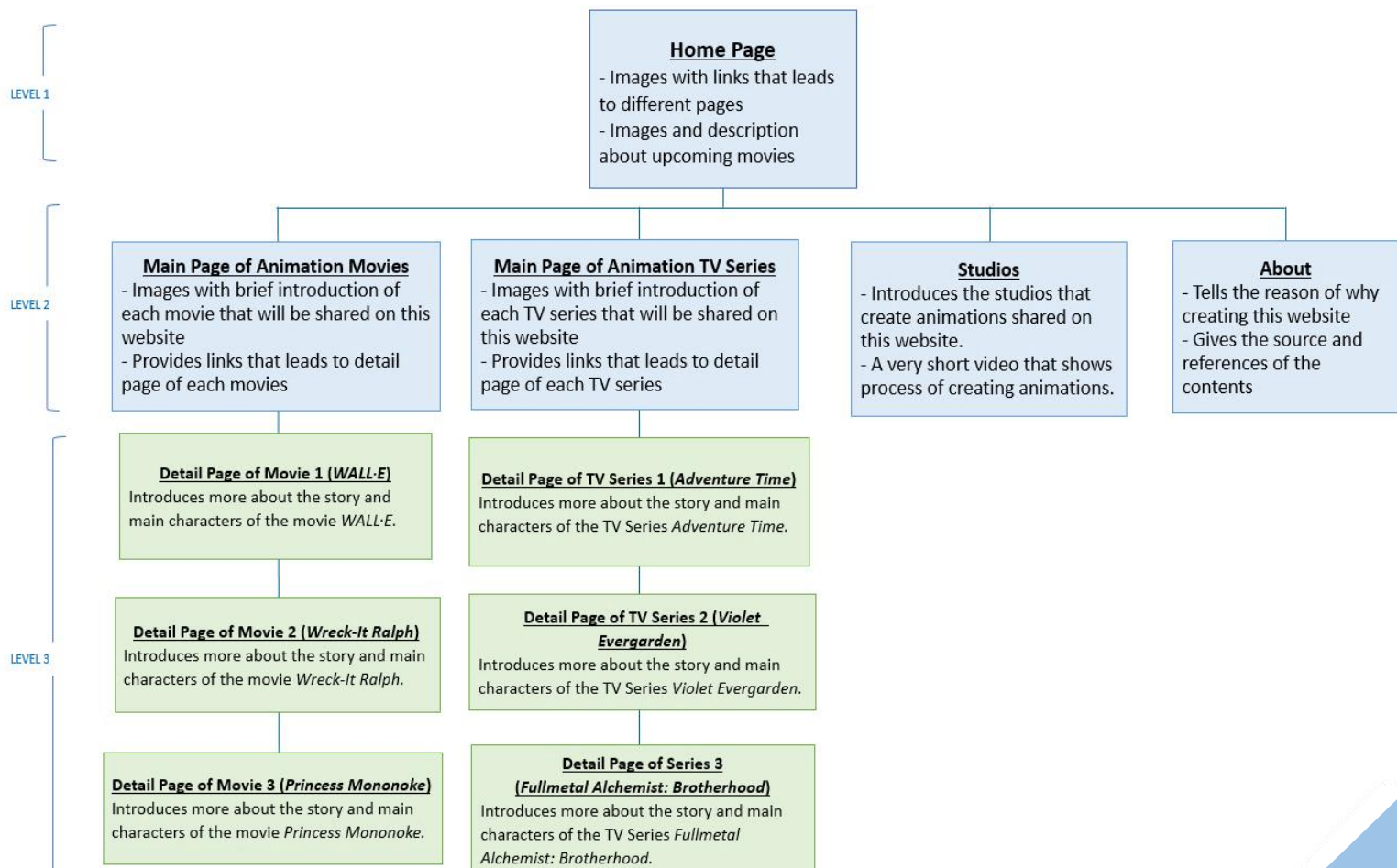
Studio Page

Introduce the studios that made the animations shared on this website. Users can come to this page by clicking the studio tag in the header.

About Page

Tells about why is this website created and the references used for creating this website. Users can come to this page by clicking about tag in the header.

Sitemap

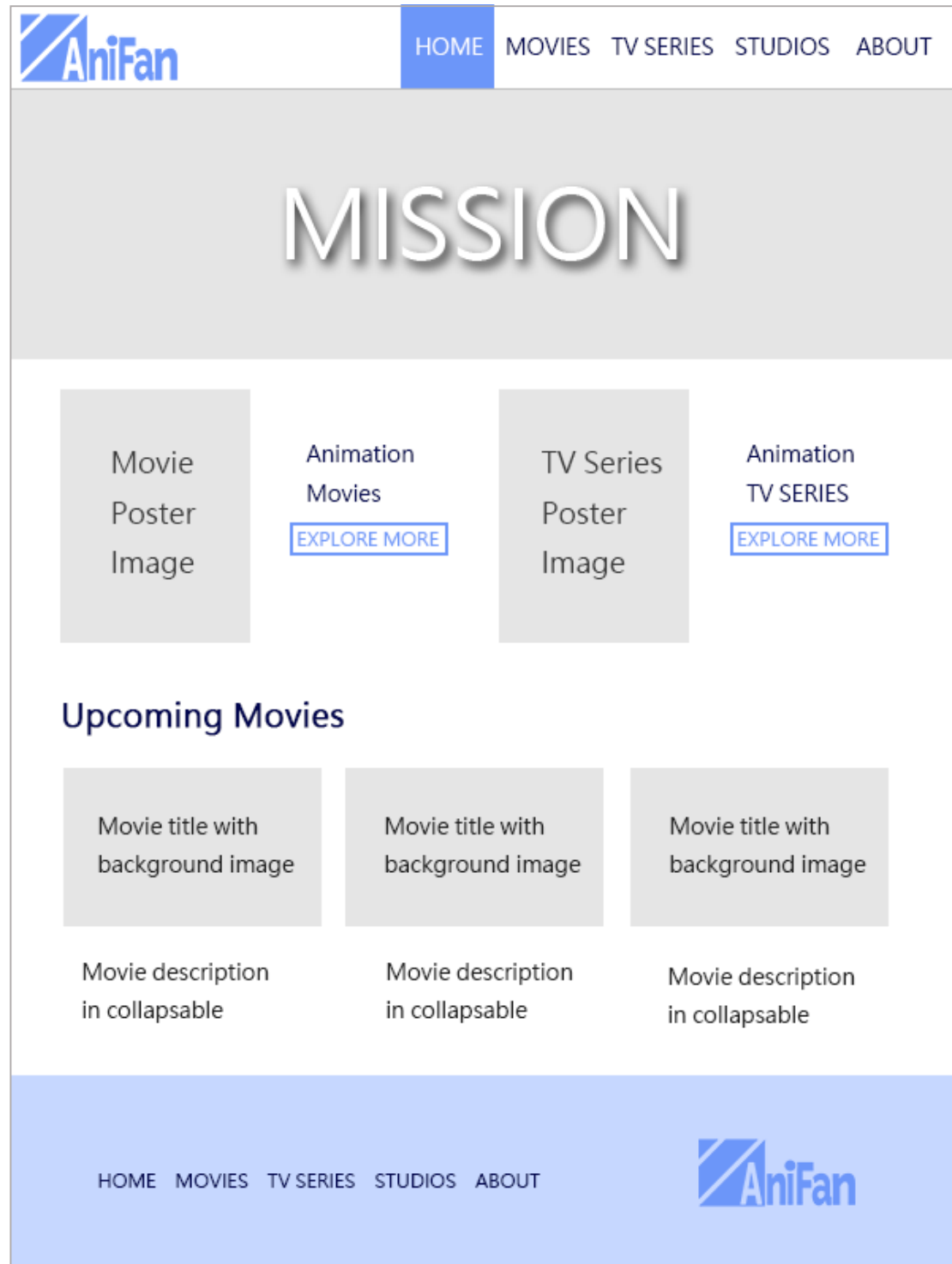


Directory Structure




Wireframes

Home Page



Main Page of Movies

HOME MOVIES TV SERIES STUDIOS ABOUT

Movies

First
Movie
Poster
Image

First Movie Name
Brief Information
of first movie
[See Plot &
Characters](#)

Second
Movie
Poster
Image


Second Movie Name
Brief Information
of second movie
[See Plot &
Characters](#)

Third
Movie
Poster
Image

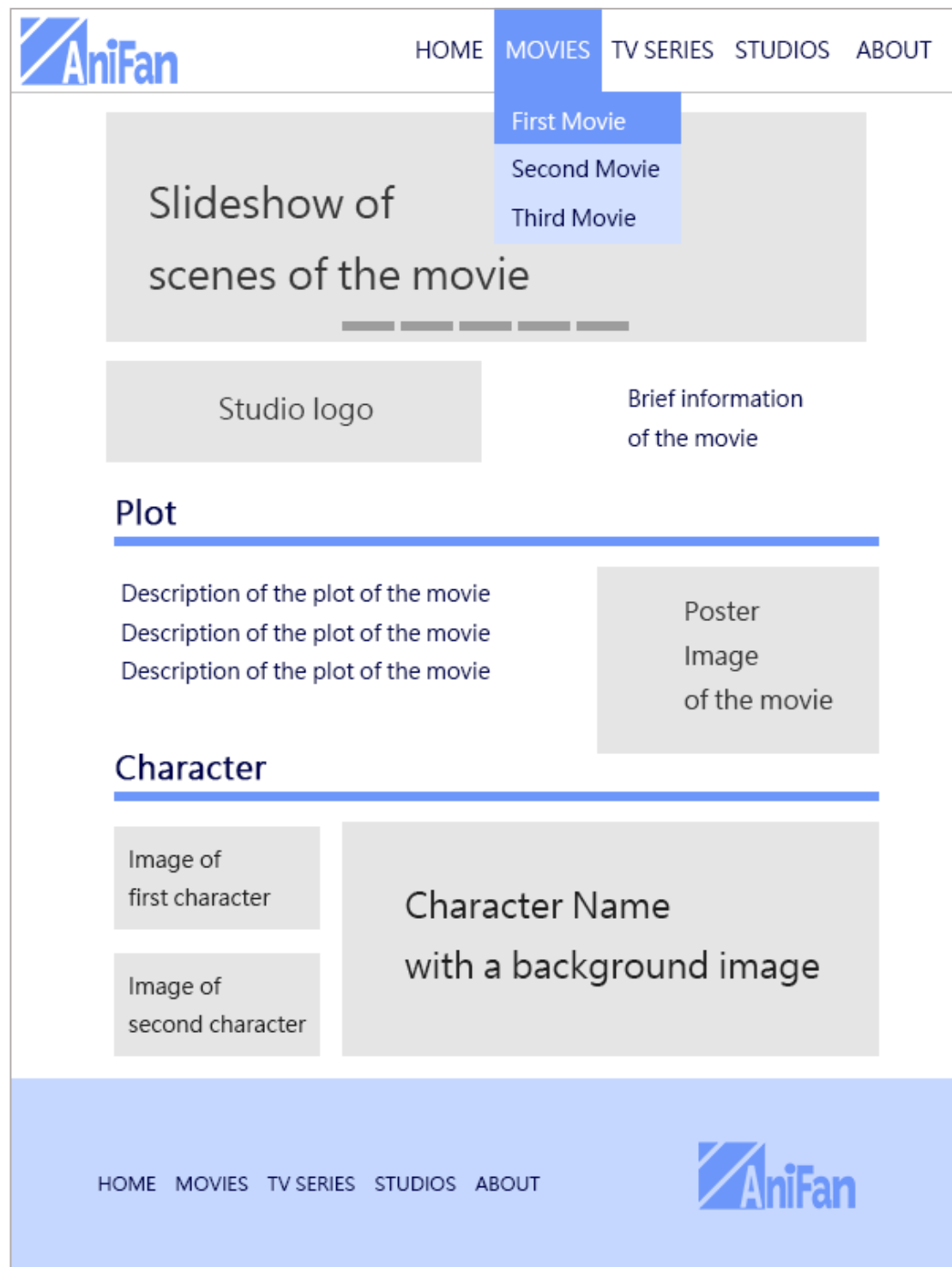
Third Movie Name
Brief Information
of third movie
[See Plot &
Characters](#)

Coming
Soon

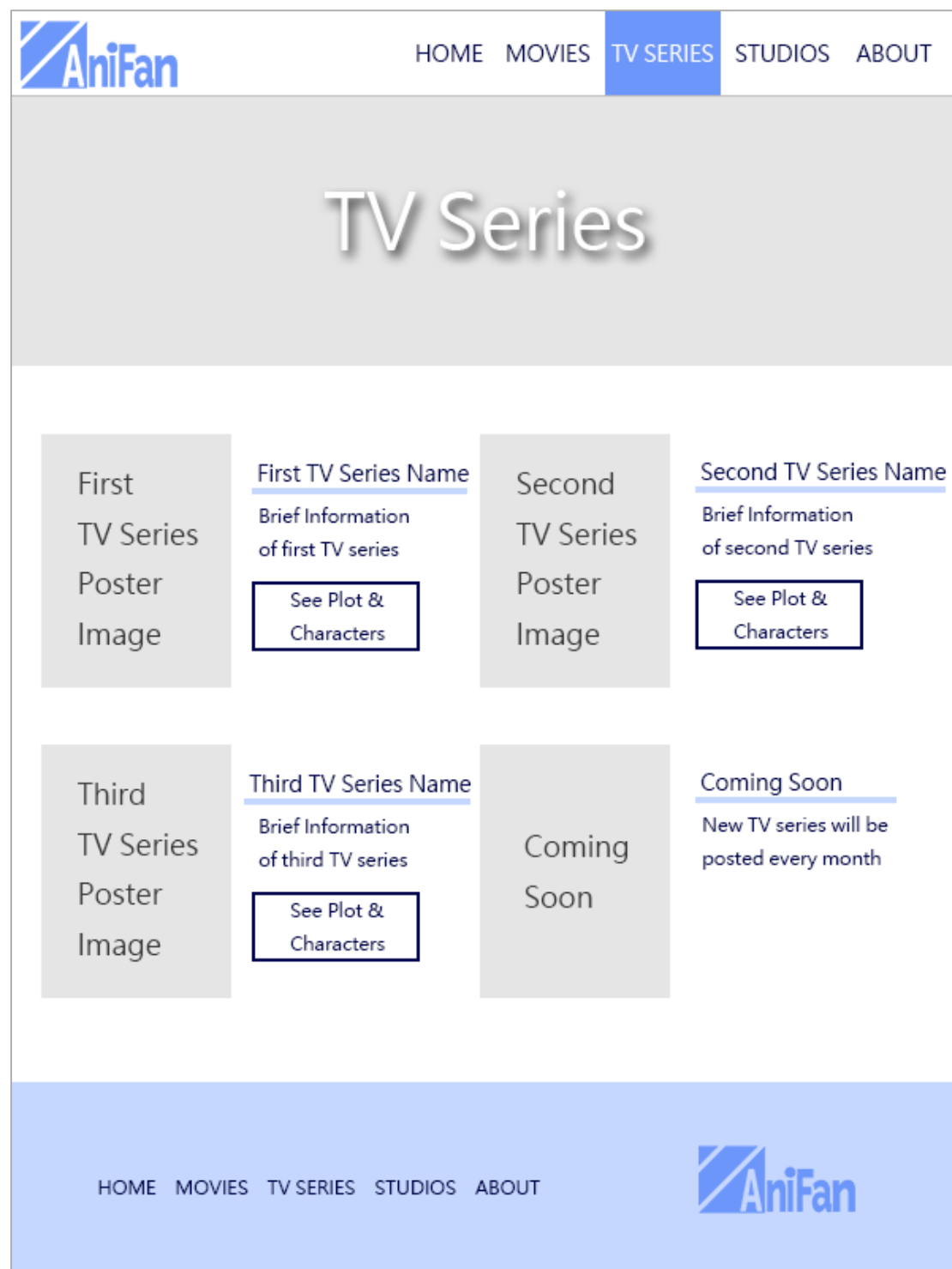
Coming Soon
New movies will be
posted every month

HOME MOVIES TV SERIES STUDIOS ABOUT

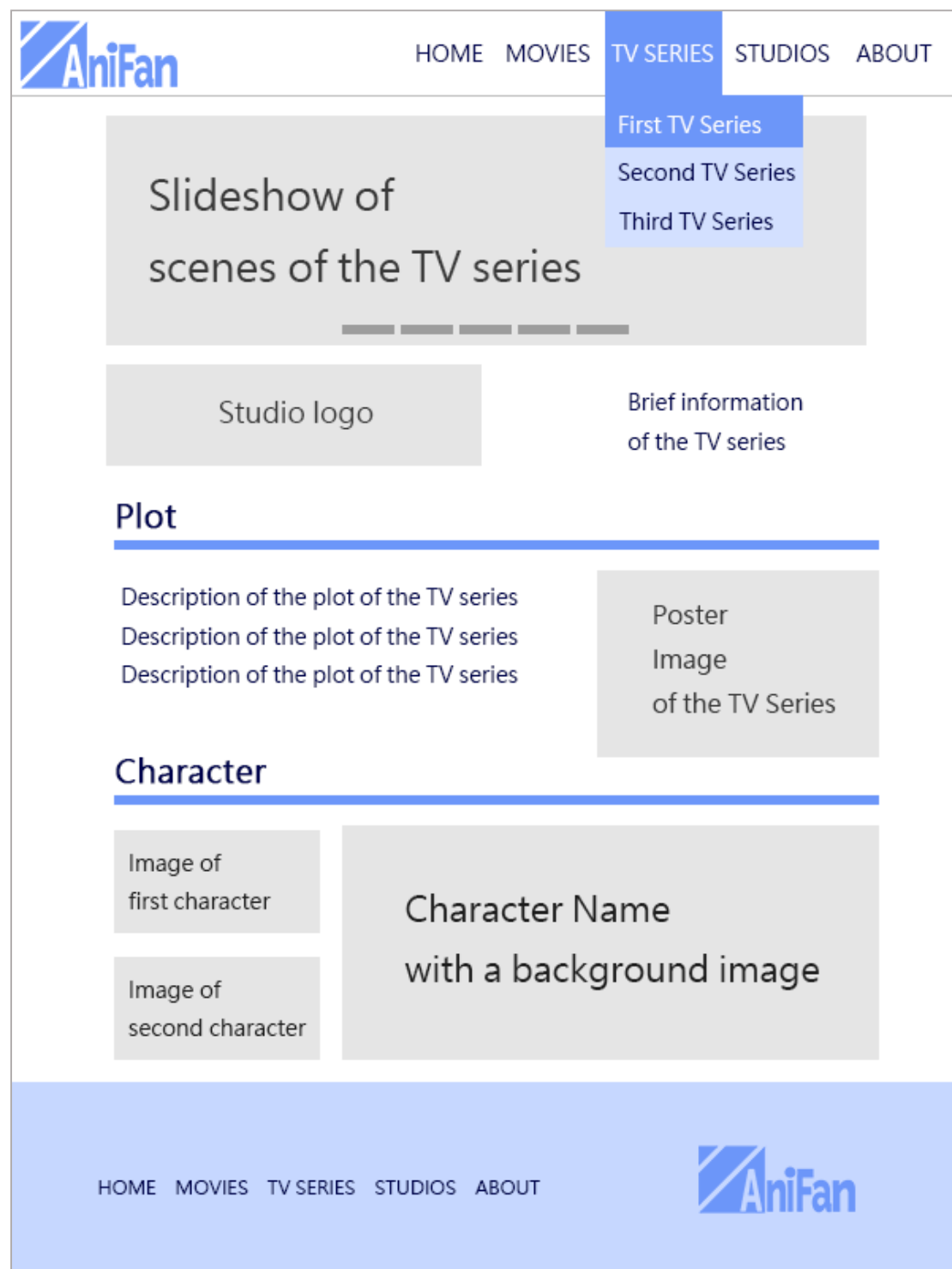
Detail Pages of Different Movies




Main Page of TV Series



Detail Pages of Different TV Series



Studio Page

HOME MOVIES TV SERIES **STUDIOS** ABOUT

ANIMATION STUDIOS

Caption of the video

A video of creating an animation

[A link to original video](#)


Studios

Image of first studio


First Studio Name
Description of first studio
Description of first studio

Second Studio Name
Description of second studio
Description of second studio


Image of second studio

HOME MOVIES TV SERIES STUDIOS ABOUT

About Page

HOME MOVIES TV SERIES STUDIOS **ABOUT**

About AniFan



AniFan
Introduction of this website
Introduction of this website
Introduction of this website

References

Link to resource page >>


Link to resource page >>

Link to resource page >>

Link to resource page >>

Link to resource page >>

Link to resource page >>

HOME MOVIES TV SERIES STUDIOS ABOUT

Selecting Font

I choose to use **Nunito** from Google Fonts for my website.

Nunito is a sans serif typeface with a consistent stroke width and rounded edge. Since my website is introducing animations which are made of moving drawings, I wanted the text in this site to be smooth and vivid.

I think the rounded edge of **Nunito** best fits my expectation and brings energy to my website. Furthermore, the well balanced stroke width provides a modern style and can cooperate nicely with the CSS transitions I used in my website.

Selecting Color Scheme

I used **white, light blue, and dark blue** as the main colors of my website.

I made most of the background color of my website white because the purity of white can collaborate well with the colorful images of different animations shared on my website.

Also, I choose different kinds of blue for the elements like my logo, the links in navigation bar, and the footer. Blue is the color of the sky and sea, it often associates with freedom, imagination, and inspiration, so I think it great fits the content of my website which is creating stories and animations.

Conclusion

For this final project, I tried to use the all the materials I learned from every week's course to create my website.

I enjoyed a lot while studying new techniques about HTML and CSS and adding them to my work. The most interesting part for me

is to add transitions to images or buttons and creating animations using different elements because these effects brings life to my website and create lots more interactive design to it.

On the other hand, the challenging part is to add responsive design such as the hamburger menu or to rearrange the elements while users changing the size of their window or using different devices. To consider how to maintain the performance in different conditions took me a lot of works and researches.

At last, since we were only learning HTML and CSS in this course, I think there's a lot more I can improve my website using JavaScript. Also I will be learning more about usability in other courses so my goal is to build a more interactive and user friendly website by combining the knowledge I will be learning in the future.

References and Sources

- Bones Inc. Official Website: <https://www.bones.co.jp/>
- Cartoon Network Studios Official Website: <https://www.cartoonnetworkstudios.com/>
- Studio Ghibli Official Website: <https://www.ghibli.jp/>
- Kyoto Animation Official Website: <http://www.kyotoanimation.co.jp/en/>
- Pixar Animation Studios Official Website: <https://www.pixar.com/>
- Walt Disney Animation Studios Official Website: <https://www.disneyanimation.com/>
- IMDb: Ratings, Reviews, and Where to Watch the Best Movies & TV Shows: <https://www.imdb.com/>
- Bones Inc. - Wikipedia: [https://en.wikipedia.org/wiki/Bones_\(studio\)](https://en.wikipedia.org/wiki/Bones_(studio))
- Cartoon Network Studios - Wikipedia: https://en.wikipedia.org/wiki/Cartoon_Network_Studios
- Studio Ghibli - Wikipedia: https://en.wikipedia.org/wiki/Studio_Ghibli
- Kyoto Animation - Wikipedia: https://en.wikipedia.org/wiki/Kyoto_Animation
- Pixar Animation Studios - Wikipedia: <https://en.wikipedia.org/wiki/Pixar>
- Walt Disney Animation Studios - Wikipedia: https://en.wikipedia.org/wiki/Walt_Disney_Animation_Studios