

Cucumber Report

28-Apr-2022, 1:49:58 pm

Start : Apr 28, 1:49:22.879 pm

End : Apr 28, 1:49:56.536 pm

Duration : 33.657 s

Features

Scenarios

Steps

PASSED - 0

FAILED - 1

SKIPPED - 0

PASSED - 2

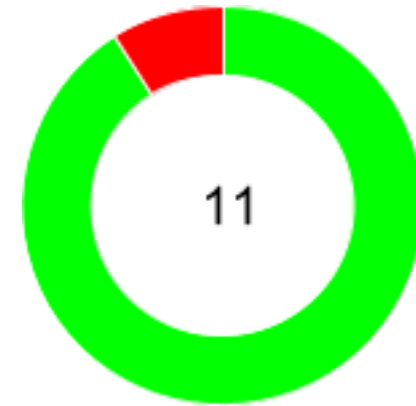
FAILED - 1

SKIPPED - 0

PASSED - 10

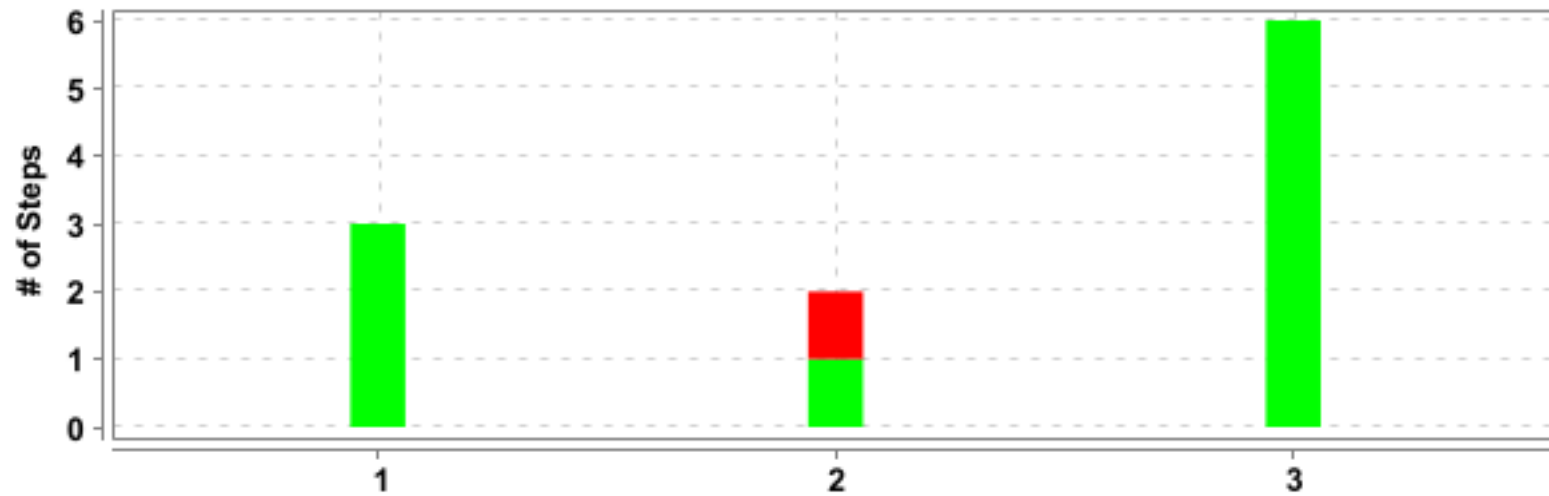
FAILED - 1

SKIPPED - 0




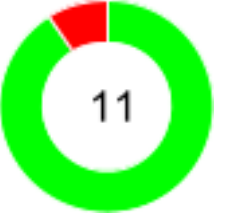


#	Feature Name	T	P	F	S	Duration
1	Login Page Feature	3	2	1	0	33.657 s

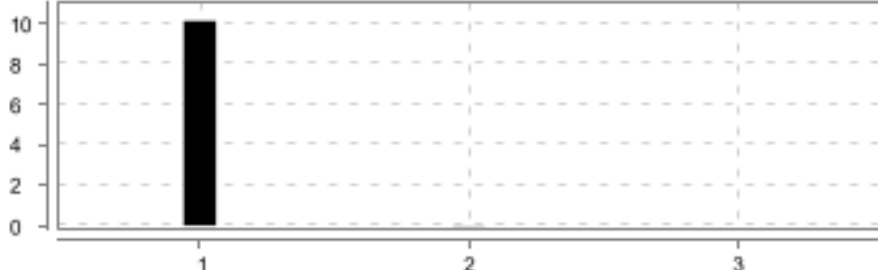
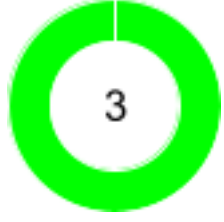


#	Feature Name	Scenario Name	T	P	F	S	Duration
1	Login Page Feature	Login page title	3	3	0	0	13.909 s
2	Login Page Feature	Forgot password link	2	1	1	0	8.087 s
3	Login Page Feature	Login with correct credentials	6	6	0	0	11.587 s

(F)- Login Page Feature



FAILED	DURATION - 33.657 s	Scenarios		Steps	
/ 1:49:22.879 pm // 1:49:56.536 pm /		Total - 3		Total - 11	
		Pass - 2		Pass - 10	
		Fail - 1		Fail - 1	
		Skip - 0		Skip - 0	

(S)- Login page title

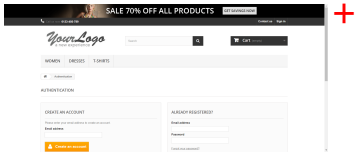
<div>PASSED</div> <div>DURATION - 13.909 s</div>		<div></div>	<div>Steps</div> <div>Total - 3</div> <div>Pass - 3</div> <div>Fail - 0</div> <div>Skip - 0</div>	<div></div>
<div>/ 1:49:22.883 pm // 1:49:36.792 pm /</div>				
<div>Login Page Feature</div>				
<div>@Smoke @Login</div>				

#	Step / Hook Details	Status	Duration
1	Given user is on login page	PASSED	10.108 s
2	When user gets the title of the page	PASSED	0.010 s
3	Then page title should be "Login - My Store"	PASSED	0.003 s

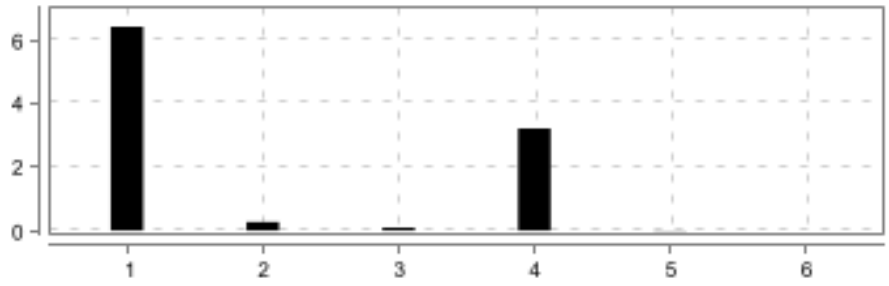

(S)- Forgot password link

<div><div>FAILED</div><div>DURATION - 8.087 s</div></div>			<div>Steps</div> <div>Total - 2</div> <div>Pass - 1</div> <div>Fail - 1</div> <div>Skip - 0</div>	
/ 1:49:36.841 pm // 1:49:44.928 pm /				
Login Page Feature				
@Smoke @Login				

#	Step / Hook Details	Status	Duration
1	Given user is on login page	PASSED	5.996 s

#	Step / Hook Details	Status	Duration
2	<p>Then forgot your password link should be displayed</p> <p>org.openqa.selenium.NoSuchElementException: no such element: Unable to locate element: {"method":"xpath","selector":"//a[normalize-space()='Forgot your password111?']"} (Session info: chrome=100.0.4896.127) For documentation on this error, please visit: https://www.seleniumhq.org/exceptions/no_such_element.html Build info: version: '3.141.59', revision: 'e82be7d358', time: '2018-11-14T08:17:03' System info: host: 'AFROZUDDIN', ip: '192.168.29.45', os.name: 'Windows 11', os.arch: 'amd64', os.version: '10.0', java.version: '17.0.2' Driver info: org.openqa.selenium.chrome.ChromeDriver Capabilities {acceptInsecureCerts: false, browserName: chrome, browserVersion: 100.0.4896.127, chrome: {chromedriverVersion: 100.0.4896.60 (6a5d10861ce8..., userDataDir: C:\Users\KHAJAA~1\AppData\Local\..., goog:chromeOptions: {debuggerAddress: localhost:62237}, javascriptEnabled: true, networkConnectionEnabled: false, pageLoadStrategy: normal, platform: WINDOWS, platformName: WINDOWS, proxy: Proxy(), setWindowRect: true, strictFileInteractability: false, timeouts: {implicit: 0, pageLoad: 300000, script: 30000}, unhandledPromptBehavior: dismiss and notify, webauthn:extension:credBlob: true, webauthn:extension:largeBlob: true, webauthn:virtualAuthenticators: true} Session ID: a13f05a7cadf0ab5dead2066771f37d3 *** Element info: {Using=xpath, value=//a[normalize-space()='Forgot your password111?']}</p> <p>at java.base/jdk.internal.reflect.NativeConstructorAccessorImpl.newInstance0(Native Method) at java.base/jdk.internal.reflect.NativeConstructorAccessorImpl.newInstance(NativeConstructorAccessorImpl.java:77) at java.base/jdk.internal.reflect.DelegatingConstructorAccessorImpl.newInstance(DelegatingConstructorAccessorImpl.java:45) at java.base/java.lang.reflect.Constructor.newInstanceWithCaller(Constructor.java:499) at java.base/java.lang.reflect.Constructor.newInstance(Constructor.java:480) at org.openqa.selenium.remote.http.W3CHttpResponseCodec.createException(W3CHttpResponseCodec.java:187) at org.openqa.selenium.remote.http.W3CHttpResponseCodec.decode(W3CHttpResponseCodec.java:122) at org.openqa.selenium.remote.http.W3CHttpResponseCodec.decode(W3CHttpResponseCodec.java:49) at org.openqa.selenium.remote.HttpCommandExecutor.execute(HttpCommandExecutor.java:158) at org.openqa.selenium.remote.service.DriverCommandExecutor.execute(DriverCommandExecutor.java:83) at org.openqa.selenium.remote.RemoteWebDriver.execute(RemoteWebDriver.java:552) at org.openqa.selenium.remote.RemoteWebDriver.findElement(RemoteWebDriver.java:323) at org.openqa.selenium.remote.RemoteWebDriver.findElementByXPath(RemoteWebDriver.java:428) at org.openqa.selenium.By\$ByXPath.findElement(By.java:353) at org.openqa.selenium.remote.RemoteWebDriver.findElement(RemoteWebDriver.java:315) at com.pages.LoginPage.isForgotPwdLinkExist(LoginPage.java:29) at stepdefinitions.LoginPageSteps.forgot_your_password_link_should_be_displayed(LoginPageSteps.java:38) at ?.forgot your password link should be displayed(file:///D:/Eclipse%20Workspace/ECommerceLogo_POM/src/test/resources/AppFeatures/LoginPage.feature:13)</p> <p>* Not displayable characters are replaced by '?'. </p>	FAILED	0.072 s
	AFTER - appHooks.ApplicationHooks.tearDown(io.cucumber.java.Scenario)	PASSED	0.504 s
	Forgot_password_link		
			

(S)- Login with correct credentials

PASSED	DURATION - 11.587 s		Steps Total - 6 Pass - 6 Fail - 0 Skip - 0	
/ 1:49:44.949 pm // 1:49:56.536 pm /				
Login Page Feature				
@Skip @Regression @Login				

#	Step / Hook Details	Status	Duration
1	Given user is on login page	PASSED	6.410 s
2	When user enters username "zakianimation04@gmail.com"	PASSED	0.269 s
3	And user enters password "testanimation123"	PASSED	0.096 s
4	And user clicks on Login button	PASSED	3.210 s
5	Then user gets the title of the page	PASSED	0.006 s
6	And page title should be "My account - My Store"	PASSED	0.000 s

(Step) AFTER - appHooks.
ApplicationHooks.tearDown(io.cucumber.
java.Scenario)

[\(S\) Forgot password link](#)

[\(F\) Login Page Feature](#)

The screenshot shows a web application interface. At the top, a black banner features a woman's face on the left, the text "SALE 70% OFF ALL PRODUCTS" in the center, and a "GET SAVINGS NOW" button on the right. Below the banner, a dark grey bar contains a phone icon and "Call us now 0123-456-789" on the left, and "Contact us" and "Sign in" links on the right. The main content area has a white background. It starts with a logo "Your Logo" and the tagline "a new experience". To the right of the logo is a search bar with a magnifying glass icon. Further right is a shopping cart icon labeled "Cart (empty)". Below these are three category buttons: "WOMEN", "DRESSES", and "T-SHIRTS". A breadcrumb trail shows a home icon followed by "Authentication". The "AUTHENTICATION" section contains two columns. The left column, titled "CREATE AN ACCOUNT", includes the text "Please enter your email address to create an account.", an "Email address" label, an input field, and an orange "Create an account" button with a person icon. The right column, titled "ALREADY REGISTERED?", includes an "Email address" label, an input field, a "Password" label, another input field, and a "Forgot your password?" link.

Call us now 0123-456-789

Contact us Sign in

Your Logo
a new experience

Search

Cart (empty)

WOMEN DRESSES T-SHIRTS

Authentication

AUTHENTICATION

CREATE AN ACCOUNT

Please enter your email address to create an account.

Email address

Create an account

ALREADY REGISTERED?

Email address

Password

Forgot your password?