

ProgName

1-101X

[Home](#) | [Live-Plot](#) | [Help](#)IGP: 7.77E-01 Torr | CG1P: 7.77E-01 Torr | CG2P: 7.77E-01 Torr | Status: **Connected** ● | Feliment: **OFF** ✓Save Data To:  current time as file name ✓ (?)Data Buffering: ☒ Buffer Max Size: MB (?)Device Port: [Connect/Disconnect](#) Status: **Connected** ● (?)IG: Save in File: ☒ Plot it: ☒

Pressure Unit: (?) Torr ✓	Time Unit: (?) sec ✓	Custom Function: (?) i.e: $\lambda x : 45 * x$	Pressure Line Style: <input type="text"/> (?)	Grid Plot: <input checked="" type="checkbox"/>
-------------------------------------	--------------------------------	---	---	--

CG1: Save in File: ☒ Plot it: ☒

Pressure Unit: (?) Torr ✓	Time Unit: (?) sec ✓	Custom Function: (?) i.e: $\lambda x : 45 * x$	Pressure Line Style: <input type="text"/> (?)	Grid Plot: <input checked="" type="checkbox"/>
-------------------------------------	--------------------------------	---	---	--


CG2: Save in File: ☒ Plot it: ☒

Pressure Unit: (?) Torr ✓	Time Unit: (?) sec ✓	Custom Function: (?) i.e: $\lambda x : 45 * x$	Pressure Line Style: <input type="text"/> (?)	Grid Plot: <input checked="" type="checkbox"/>
-------------------------------------	--------------------------------	---	---	--

Max Runtime

Note:


max runtime is in seconds
0 to run forever
max-timer is 1 week

Time Latency

Note:


time latency is in mili-seconds
minimum is 5ms
maximum is 5s

 [Start Live Plot](#)[Save Settings](#)

Save Log:

☒

>m[0]: GUI is on

 ProgName

1-101x

Home | Live-Plot | Help

IGP: 7.77E-01 Torr | CG1P: 7.77E-01 Torr | CG2P: 7.77E-01 Torr | Status: **Connected** ● | Feliment: **OFF** ✓

Key:

— IG pressure [Torr]

Stop Live Plot

Screenshot Plot

>m[0]: GUI is on

>m[1]: Feliment safe to turn on

>m[2]: Feliment turned on

>m[3]: Live Plot on

IG: Save in File: ☒ Plot it: ☒

Pressure Unit: ?

Torr ✓

Time Unit: ?

sec ✓

Custom Function: ?

i.e: lambda x : 45*x

Pressure Line Style: ?Custom Func Line Style: Grid Plot: ☒CG1: Save in File: ☒ Plot it: ☒

Pressure Unit: ?

Torr ✓

Time Unit: ?

sec ✓

Custom Function: ?

i.e: lambda x : 45*x

Pressure Line Style: ?Custom Func Line Style: Grid Plot: ☒CG2: Save in File: ☒ Plot it: ☒

Pressure Unit: ?

Torr ✓

Time Unit: ?

sec ✓

Custom Function: ?

i.e: lambda x : 45*x

Pressure Line Style: ?Custom Func Line Style: Grid Plot: ☒



ProgName

| - | □ | X

[Home](#) | [Live-Plot](#) | [Help](#)

IGP: 7.77E-01 Torr | CG1P: 7.77E-01 Torr | CG2P: 7.77E-01 Torr | Status: **Connected** ● | Feliment: **OFF** ✓

About:

...

Help:

...

Warnings and Safety:

...

Contact:

...

created by: Khaled Agbaryah