



Market Sales Dashboard



Payment Mode

All



Sale Type

All



Year

☐ 2021

☐ 2022



Month

☐ Jan

☐ Feb

☐ Mar

☐ Apr

☐ May

☐ Jun

☐ Jul

☐ Aug

☐ Sep

☐ Oct

☐ Nov

☐ Dec

Total Sales

401K



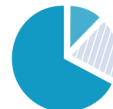
Total Profits

69K



Profits %

21%



Top Product

23K

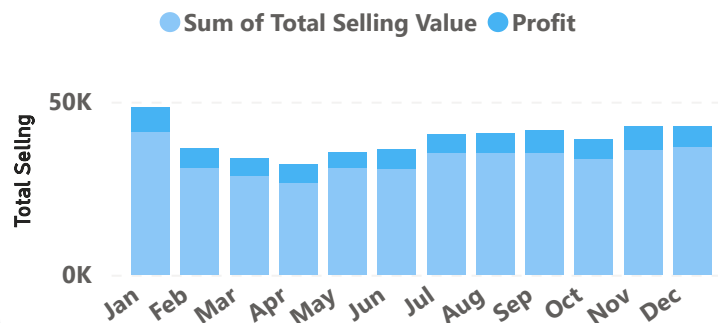


Top Category

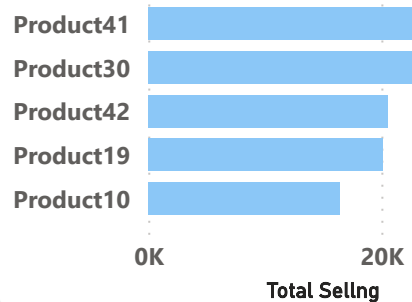
95K




Monthly



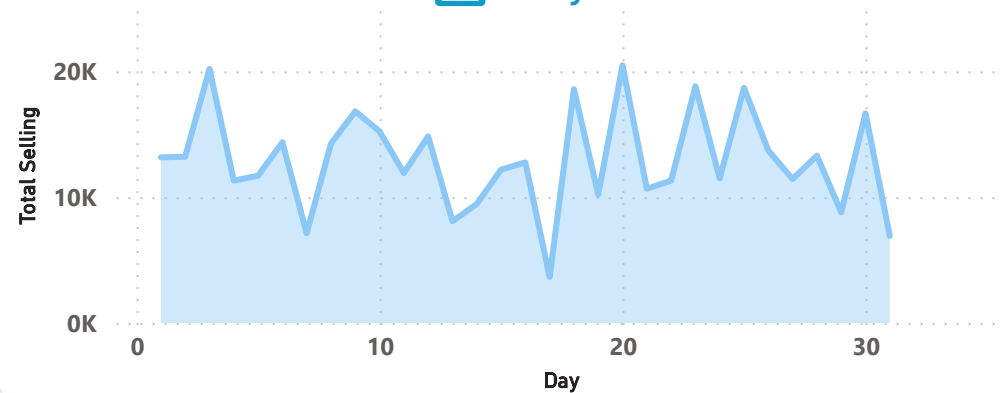
Product



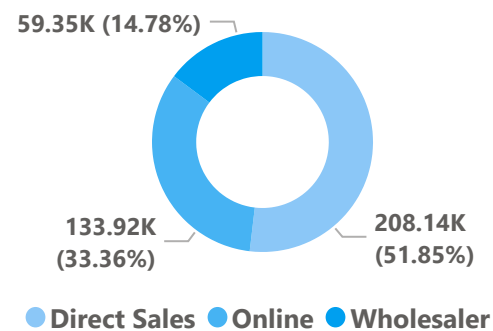
Category



Daily



Sales Type



Payment Mode

