

hotel  
☐ City Hotel

country  
☐ ABW

\$39.26M

Sum of Revenue

\$104.45

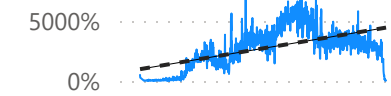
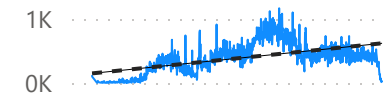
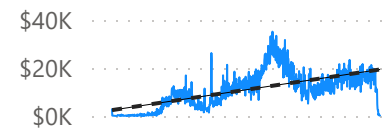
Average of adr

367.89K

Total Nights

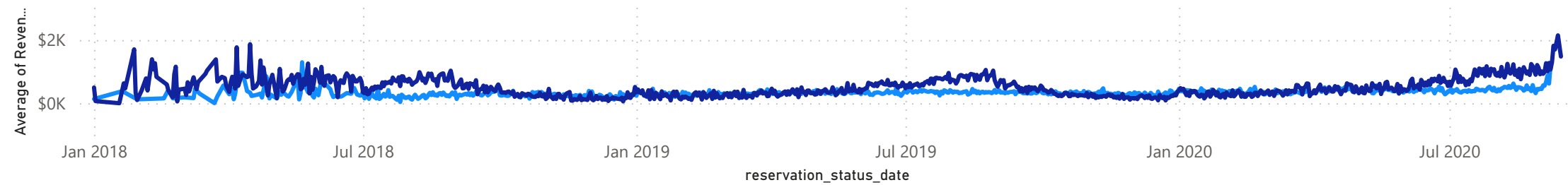
25.80%

Average of Discount



### Average of Revenue by reservation\_status\_date and hotel

hotel ● City Hotel ● Resort Hotel



### Hotel Revenue, Parking Spaces, and Utilization (2018-2020)

Year	Sum of Revenue	Sum of required_car_parking_spaces	parking percentage
2018	\$4,946,782.01	1,283.00	2.49%
City Hotel	\$1,764,756.41	185.00	0.95%
Resort Hotel	\$3,182,025.60	1,098.00	3.43%
2020	\$13,379,641.83	2,248.00	2.05%
City Hotel	\$7,469,526.77	532.00	0.88%
Resort Hotel	\$5,910,115.06	1,716.00	3.51%
2019	\$20,932,683.01	5,161.00	2.50%
City Hotel	\$11,251,293.33	1,384.00	1.29%
Resort Hotel	\$9,681,389.68	3,777.00	3.80%
Total	\$39,259,106.85	8,692.00	2.36%

### Revenue by hotel

