

Coffee Shop Sales



\$6,98,812.33
Total Sales

149116
Total Footfall

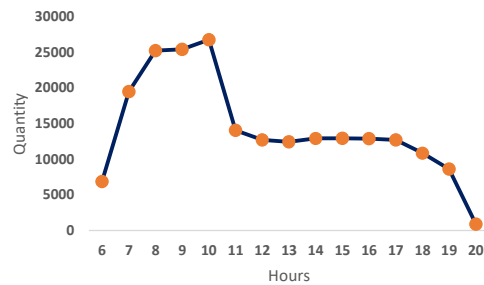
4.69
Avg Bill per Person

1.44
Avg Order per Person

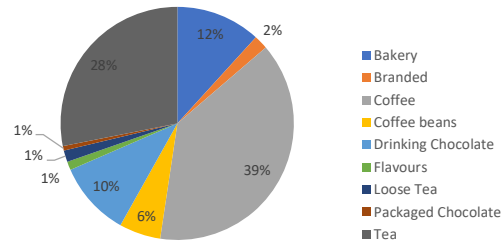
Day Name

Sunday
Monday
Tuesday
Wednesday
Thursday
Friday
Saturday

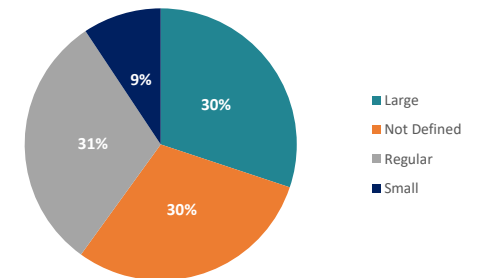
Quantity Ordered Based on Hours



Categories % Distribution Based on Sales



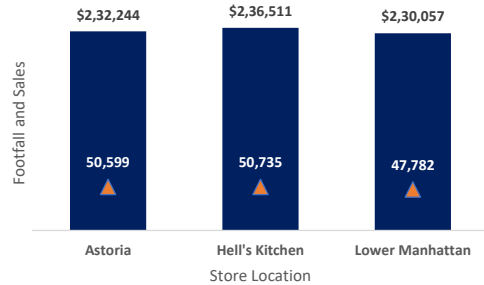
% of Size Distribution Based on Orders



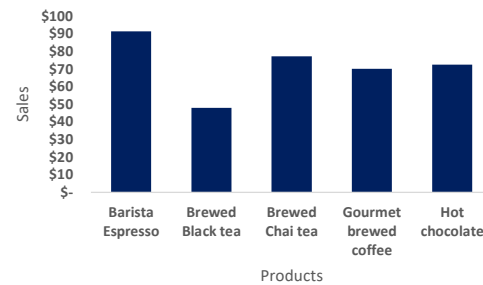
Month Name

January
February
March
April
May
June

Footfall and Sales over various Store Location



Top 5 Product by Sales (\$000)



Orders on Weekdays

