

Finance Dashboard



Home



Date



Refresh



Tout

Sélectio...

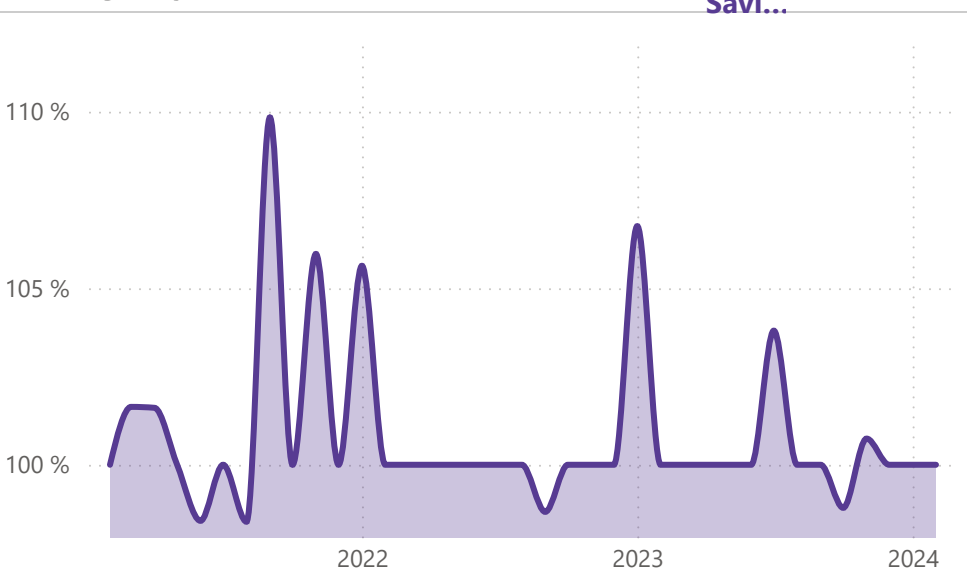
2021

2022

2023

2024

Savings By Date Expenses Income Savi... Target



0 %

\$3M

Income



0 %

\$1M

Expenses



140 %

64 %

Savings%

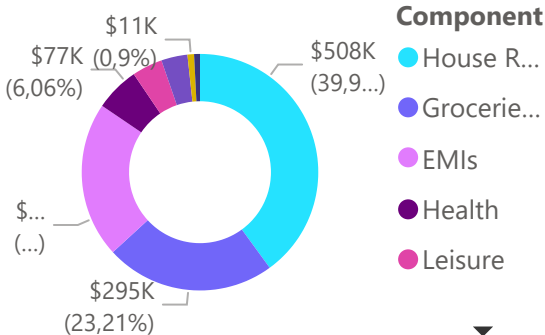


0 %

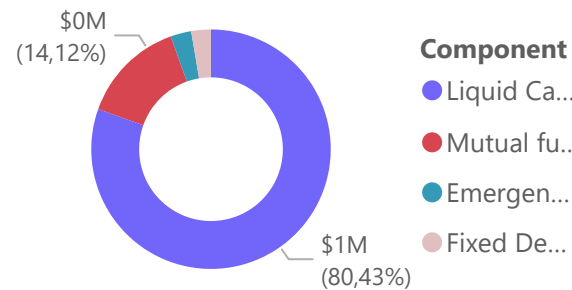
\$2M

Savings

Expenses



Savings



Type	2021	2022	2023	2024
Expense	\$303 333	\$364 318	\$514 090	\$...
EMIs	\$44 800	\$78 000	\$124 000	\$...
Groceries & Food	\$74 000	\$91 000	\$112 000	\$...
Health	\$12 000	\$22 000	\$37 000	\$...
House Rent	\$132 000	\$152 000	\$192 000	\$...
Leisure	\$17 600	\$12 600	\$19 600	\$...
Other	\$3 733	\$2 218	\$3 590	\$...
Total	\$1 618 736	\$1 871 222	\$2 017 994	\$3...