

## HR Attrition Project - Faisal Khan

Attrition Dashboard

Decomposition Chart

Q&A

HR Analytics Dashboard - Faisal Khan

Human Resources

Research & Development

Sales

63

Employee count

12

Attrition Count

19.05%

Attrition rate

38

Average of Age

6.65K

Average Salary

7

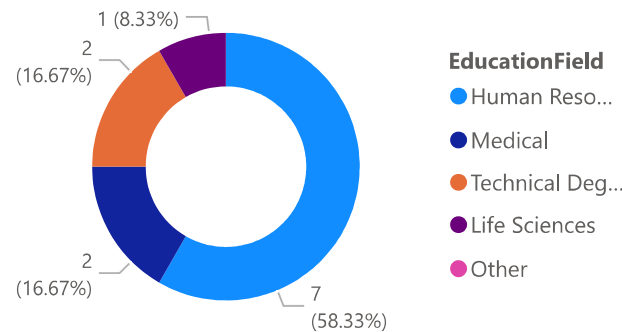
Average of Years

Sum of Attrition\_count and Attrition\_rate by Gender

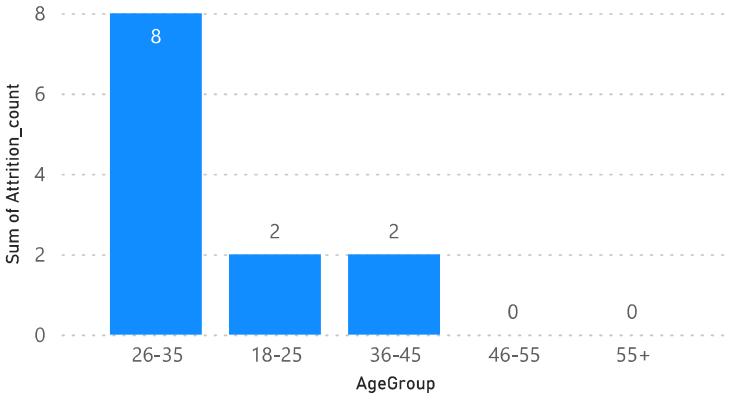
Female

Male

Sum of Attrition\_count by EducationField

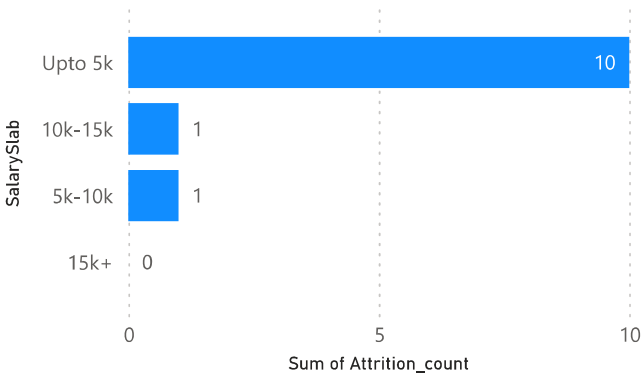


Sum of Attrition\_count by AgeGroup

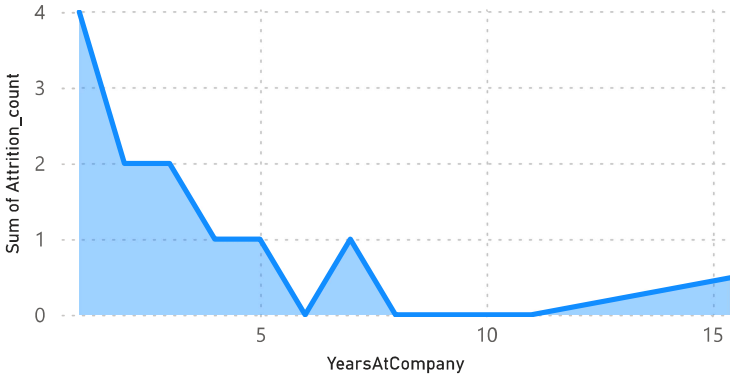


JobRole	1	2	3	4	Total
Human Resources	5	2	3	2	12
Manager	0	0	0	0	0
Total	5	2	3	2	12

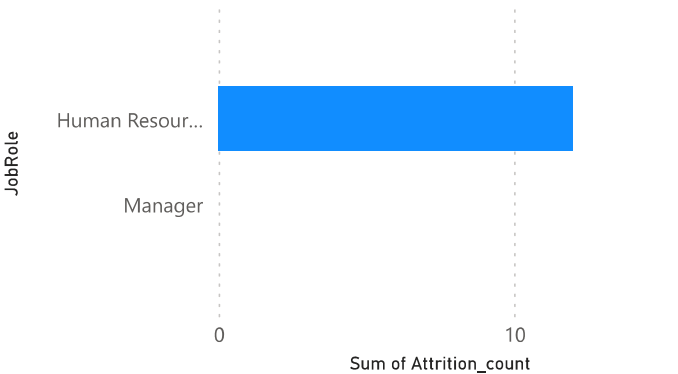
Sum of Attrition\_count by SalarySlab



Sum of Attrition\_count by YearsAtCompany



Sum of Attrition\_count by JobRole



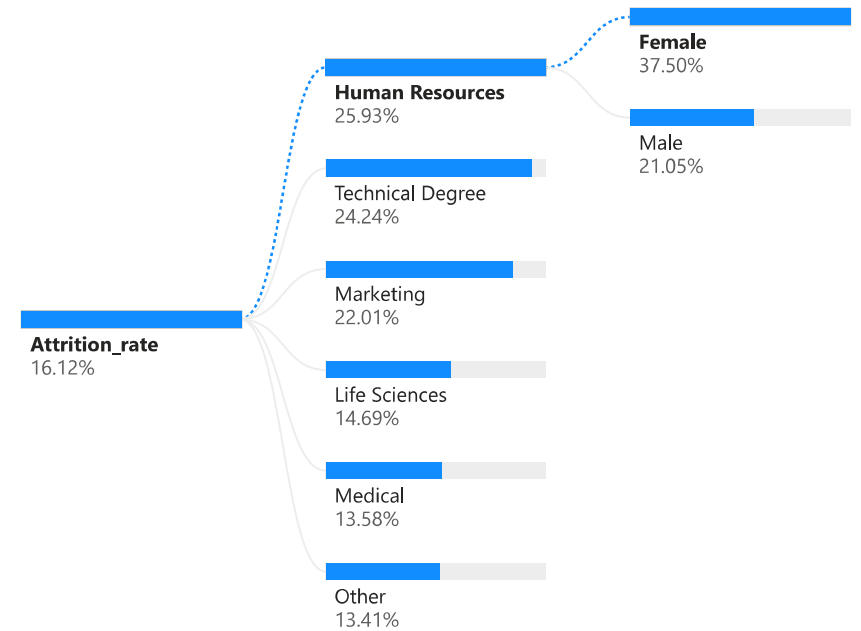
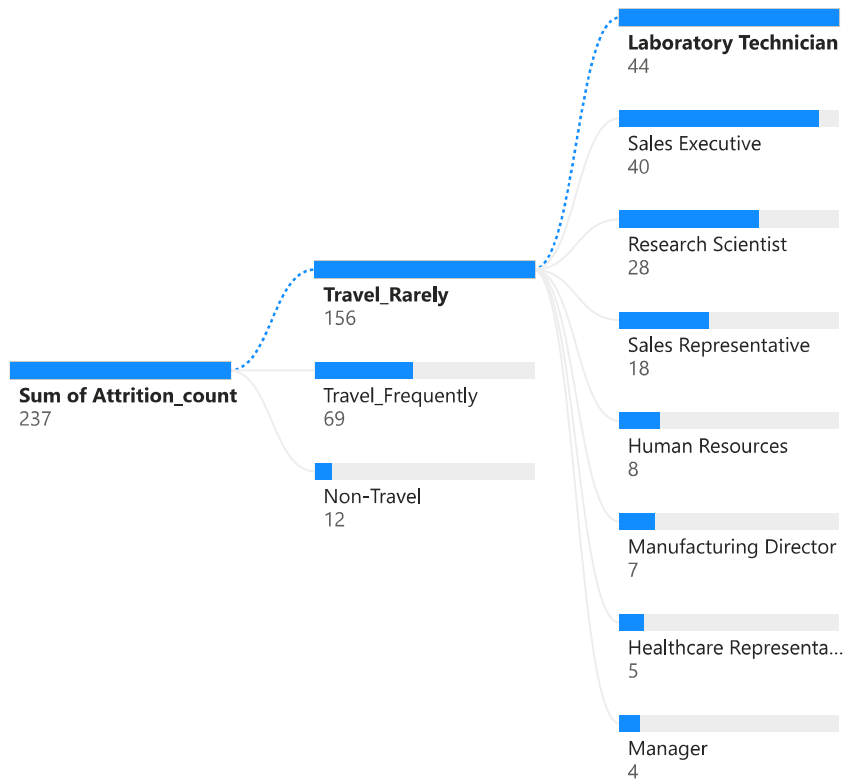
## HR Decomposition Chart

BusinessTravel x  
Travel\_Rarely

JobRole x

EducationField x  
Human Resources

Gender x



## Q&A



Attrition\_count by department and job role



Showing results for Department, job role, and total attrition count



**JobRole** ● Healthcare Representative ● Human Resources ● Laboratory Technician ● Manager ● Manufacturing Director ● Research Director ● Research Scientist ● Sales Executive ● Sales Representative

