

Credit Card Transaction Report

Revenue

55M

Amount

8M

Total Interest

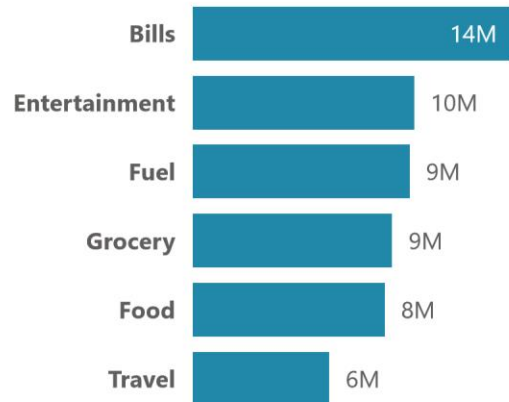
45M

Count

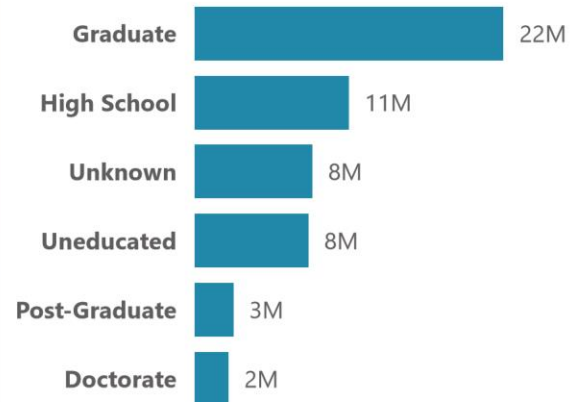
656K

Card_Category	Sum of Revenue	Sum of Total_Trans_Amt	Sum of Interest_Earned
Blue	46139398	36957875	6495888
Gold	2454072	2024078	373784
Platinum	1135608	953314	161629
Silver	5586332	4586746	812081
Total	55315410	44522013	7843382

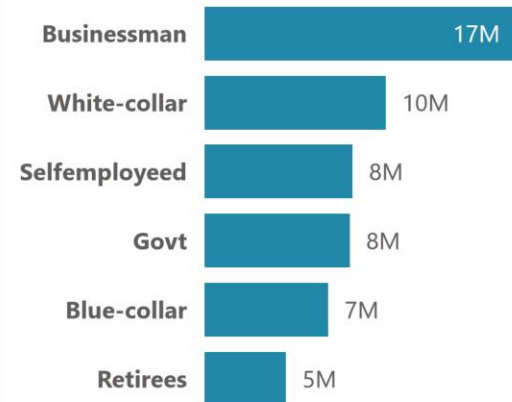
Revenue by Expenditure Type




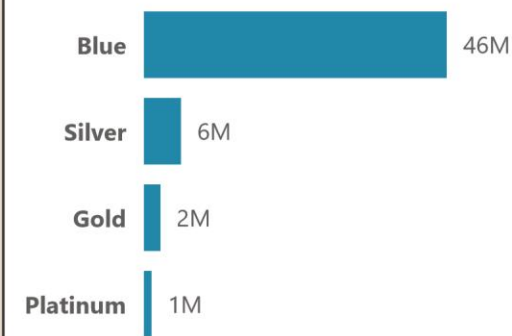
Revenue by Education




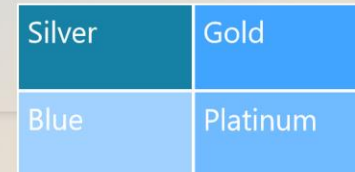

Revenue by Customer



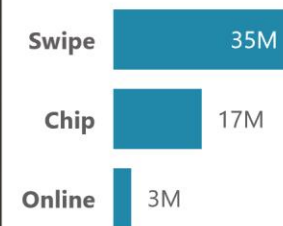
Revenue by Card category



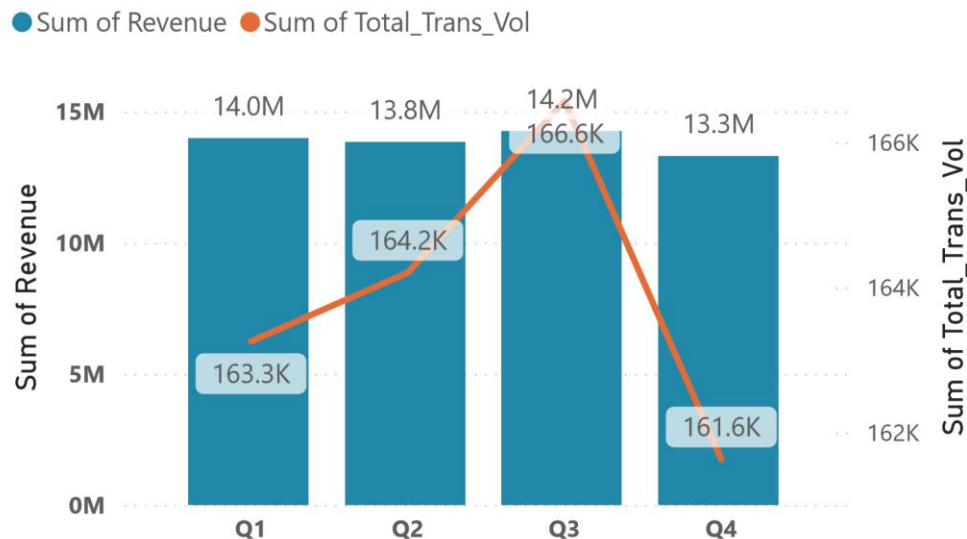
Week_Start_D...
All



Revenue by Chip



QTR Revenue and Total Trans Vol



Credit Card Transaction Report

Revenue

55M

Total Interest

8M

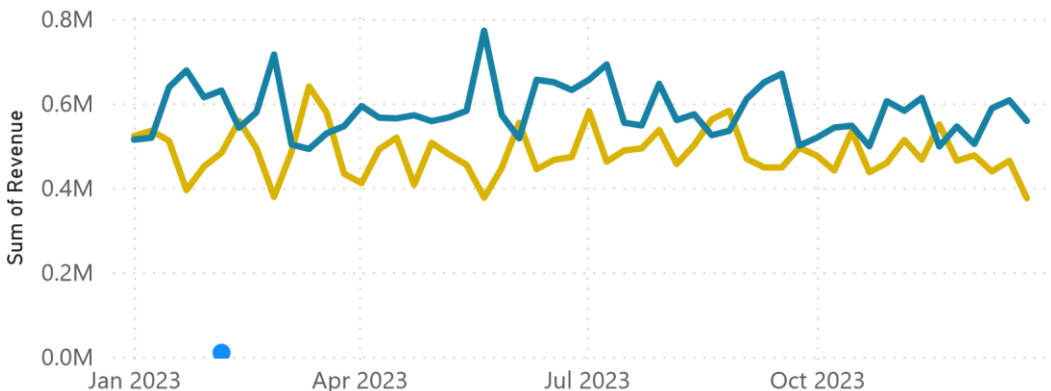
Income

576M

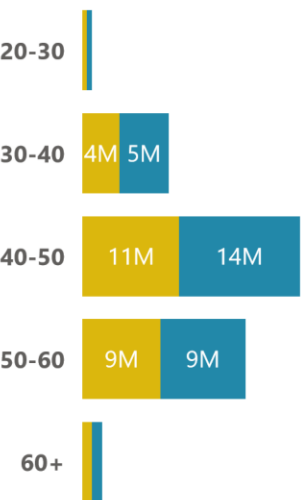
CSS

3.19

Revenue by Week



Revenue by age Group



Week_Start_Date

All

M

30M

F

25M

Silver

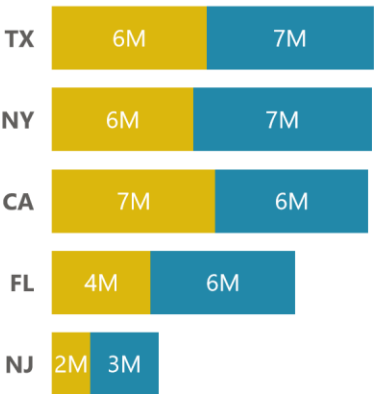
Blue

Gold

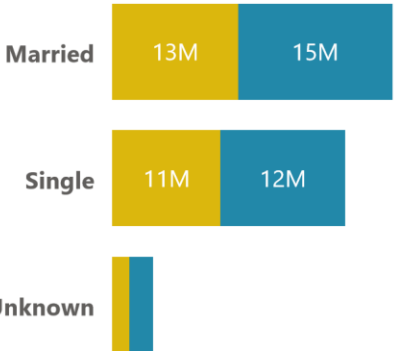
Platinum

Customer_Job	Sum of Revenue	Sum of Income	Sum of Interest_Earned
Blue-collar	6904279	72262158	952801
Businessman	17387832	186959919	2539390
Govt	8102343	88773989	1159410
Retirees	4535184	48675030	630359
Selfemployeed	8261758	75313288	1119742
White-collar	10114656	103930055	1441074
Total	55306052	575914439	7842776

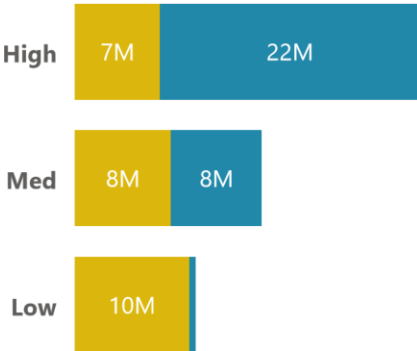
Top 5 States



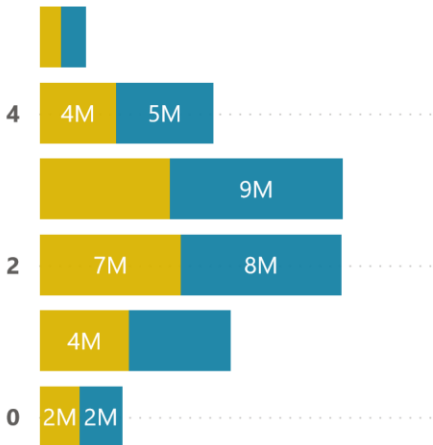
Revenue by marital Status



Revenue by Income Group



Revenue by dependent



Revenue by Education

