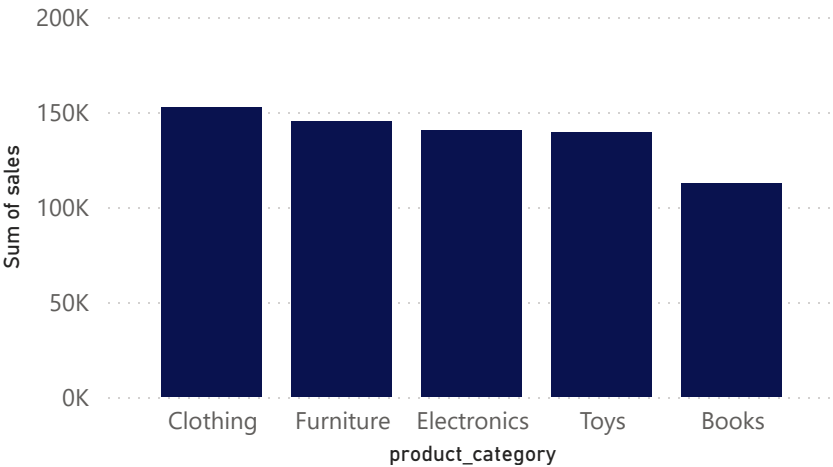
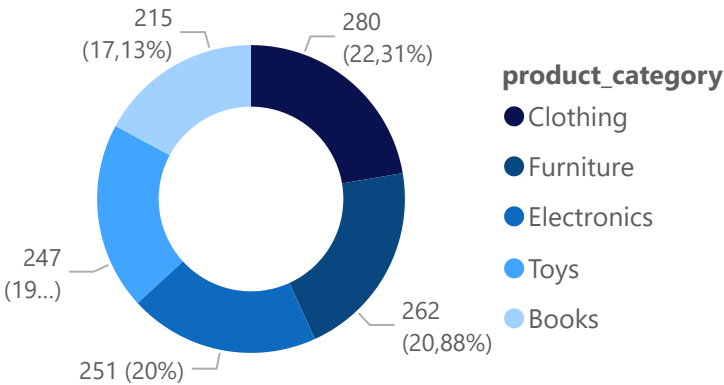


Comparison Analysis Dashboard

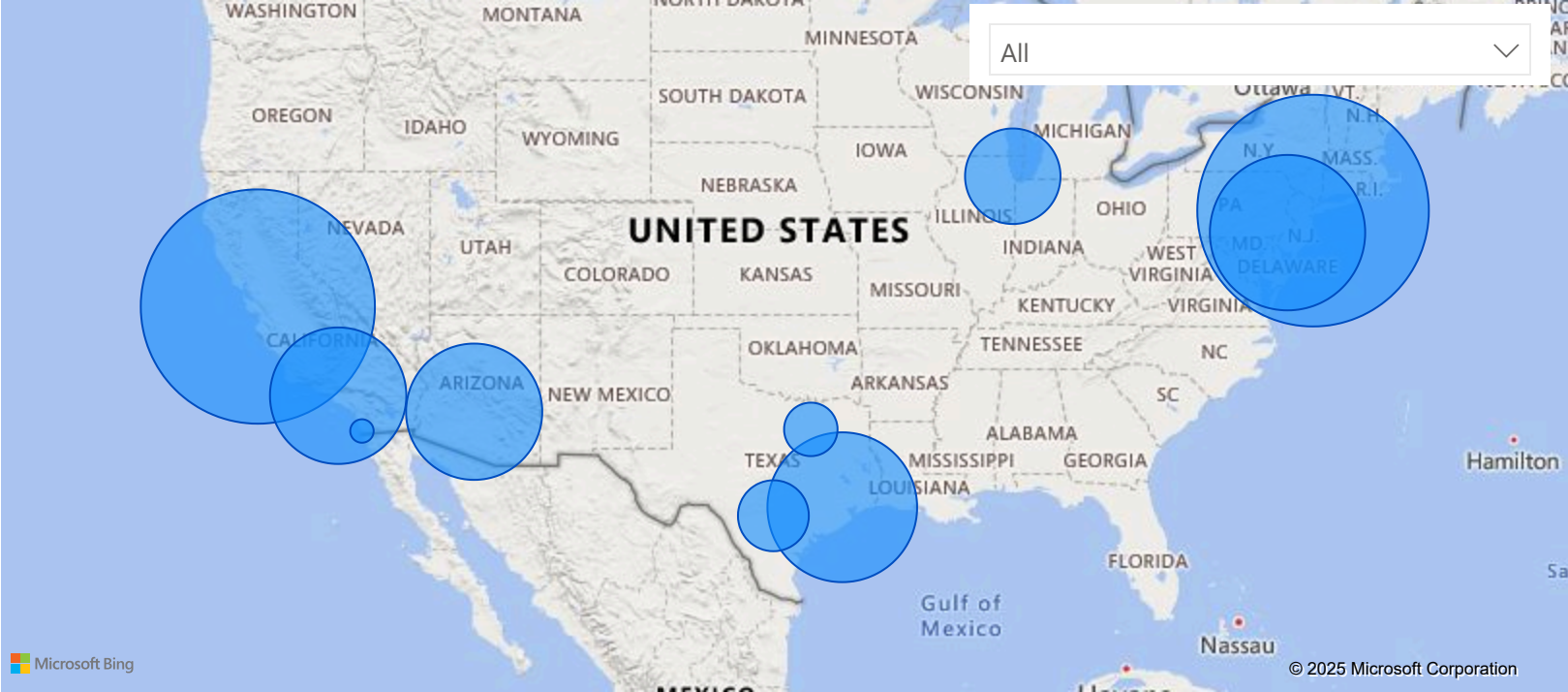
Total Sales by Product Category



Total Orders by Product Category



Sales by City



Top 100 Customers

customer_id	Total Quantity Sold	Total Sales
132	24	4 256,77
241	38	4 143,84
124	37	4 067,43
685	17	3 747,87
659	23	3 738,67
18	20	3 558,34
311	40	3 437,71
399	38	3 399,81
601	29	3 300,71
661	24	3 220,89
655	21	3 157,16
69	28	3 127,33
46	26	3 043,48
227	32	3 030,61
349	32	3 016,63
383	21	2 998,54
17	36	2 994,51
521	35	2 945,65
127	27	2 930,76
430	15	2 920,38
152	26	2 870,08
84	8	2 785,17
303	33	2 741,76
255	17	2 734,15
Total	7019	688 559,73

Summary

582

Total Customers

1255

Total Customers

688 559,73

Total Sales Amount

7019

Total Quantity Sold

