

FINANCIAL DASHBOARD

Total Sales

118.73M

Total Profit

16.89M

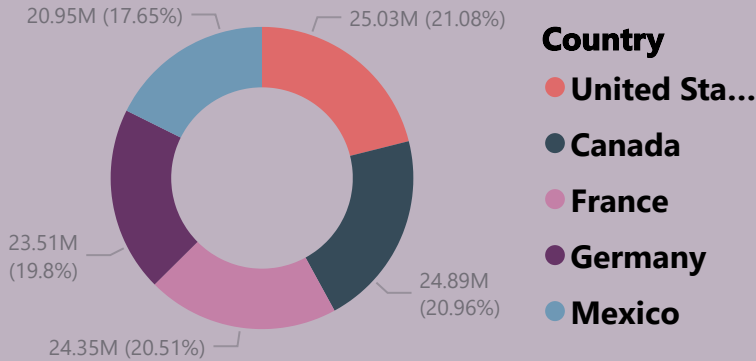
Total Unit Sold

1M


Average Sale

169.61K

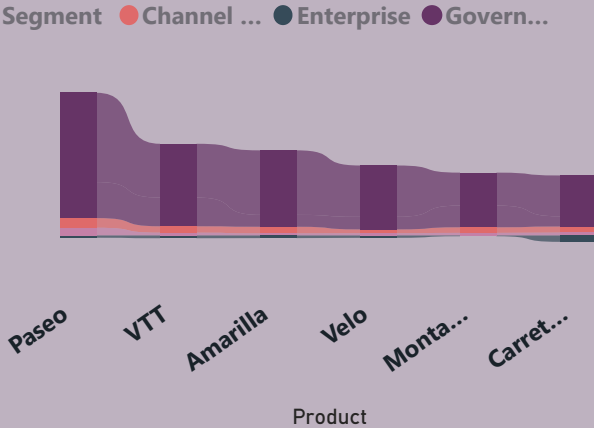
Total Sales by Country



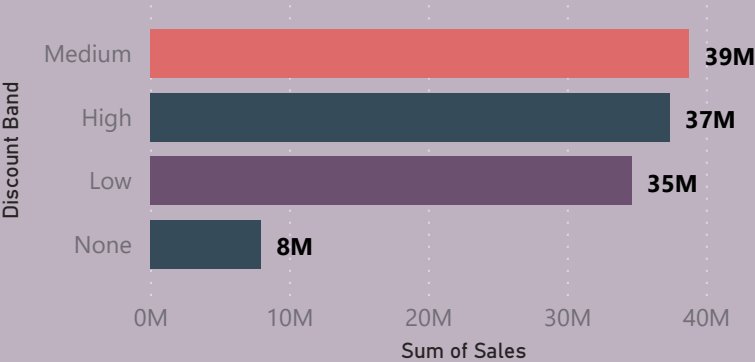
Total Profit by Product



Total Profit by Product and Segment



Total Sales by Discount Band



Segment	Sum of Sales	Sum of Profit
Government	52,504,260.67	11,388,000.00
Small Business	42,427,918.50	4,143,000.00
Enterprise	10,611,604.38	610,000.00
Total	118,726,350.26	16,893,000.00

Total Sales by Quarter

