

Credit Card Transaction Report

Revenue

55.32M

Interest

7.84M

Trans Count

656K

Amount

45M

Card_Category	Sum of Revenue	Sum of Total Trans_Amt	Sum of Interest_Earned
Blue	4,61,39,398	36957875	64,95,888
Silver	55,86,332	4586746	8,12,081
Gold	24,54,072	2024078	3,73,784
Platinum	11,35,608	953314	1,61,629
Total	5,53,15,410	44522013	78,43,382

Q4

Q3

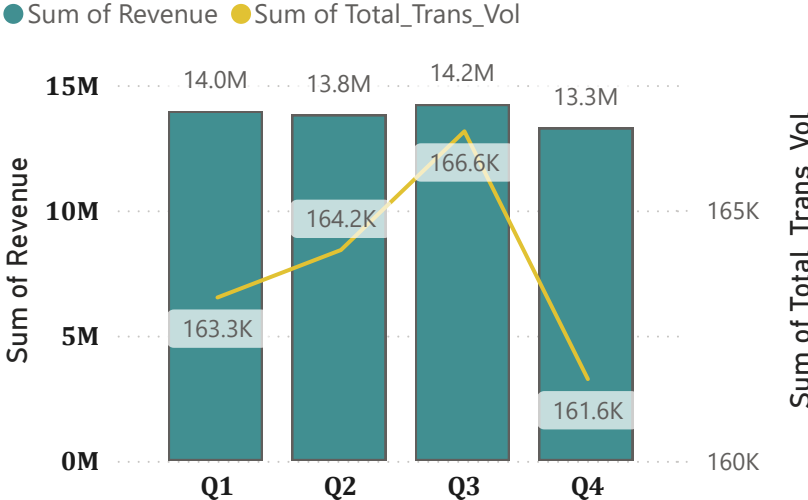
Q2

Q1

Week_Start_Date

All

QTR Revenue & Trans Count

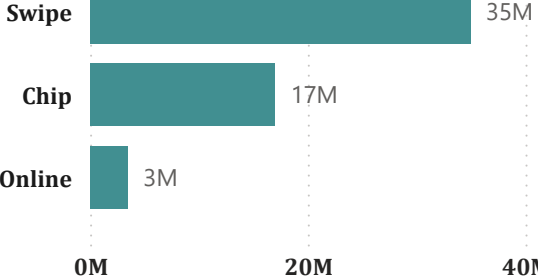


Gender

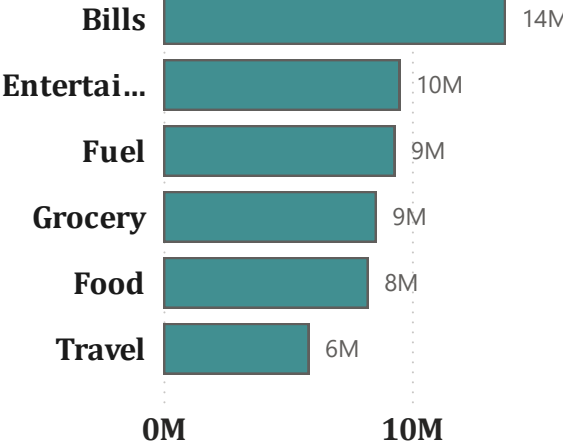
F

M

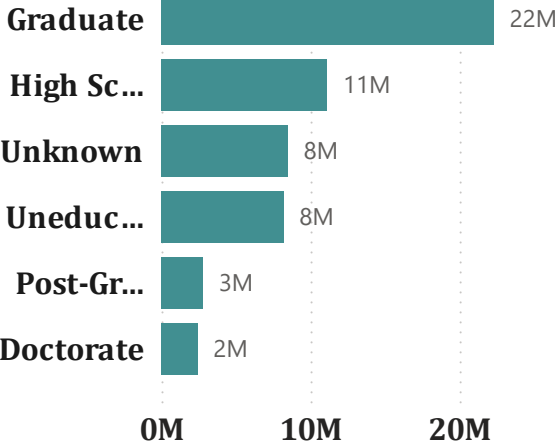
Card Types



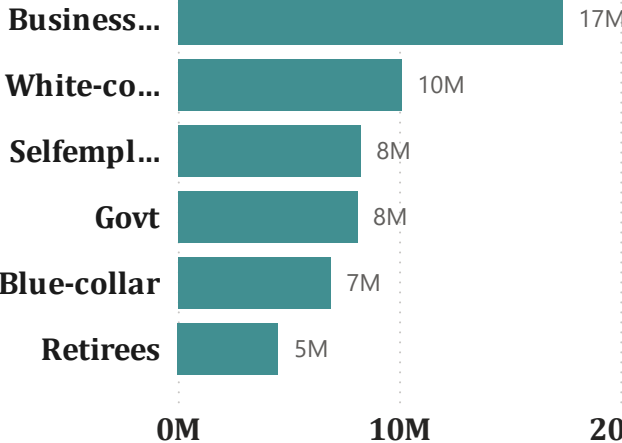
Revenue By Expenditure type



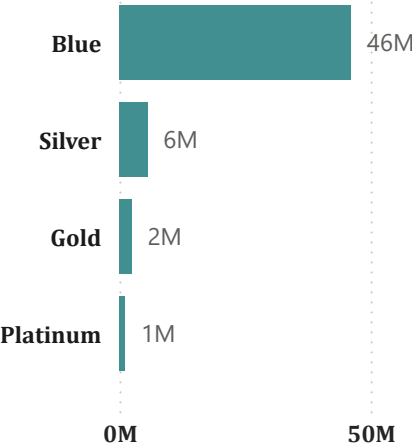
Revenue By Education



Revenue BY Jobs



Revenue By Card Category



Credit Card Customer Report

Revenue

55.3...

Interest

7.84M

Income

576M

C-Sat

3.19

Average of Client_Num by Qtr

Q4

Q3

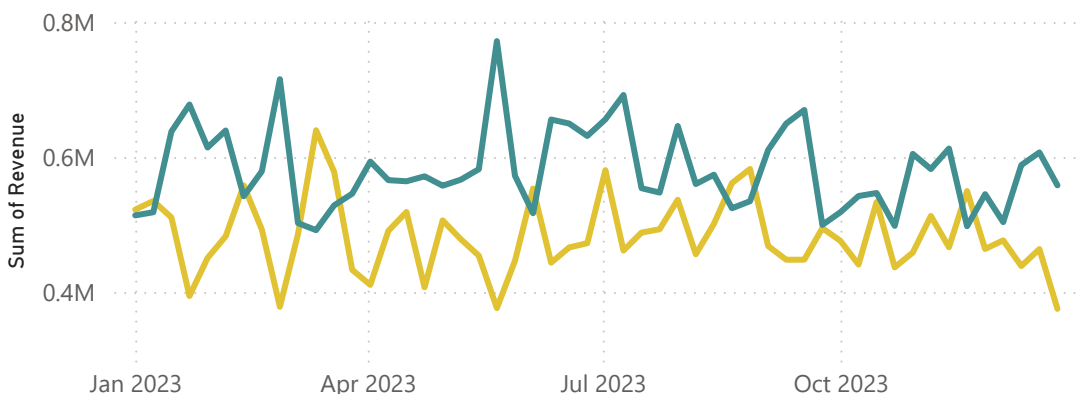
Q2

Q1

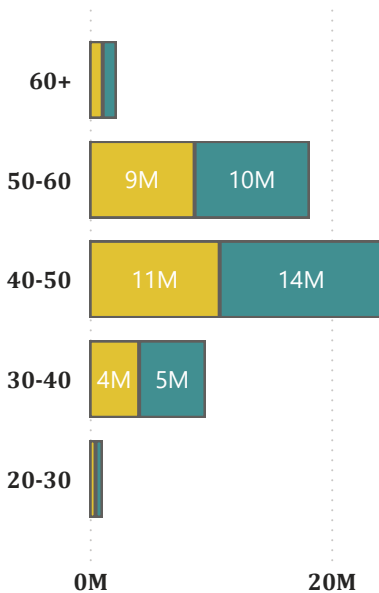
Week_Start_Date

All

Revenue By Week



Revenue By Age Group



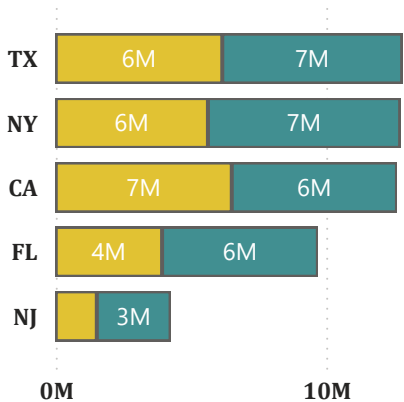
Sum of Revenue by Gender

M

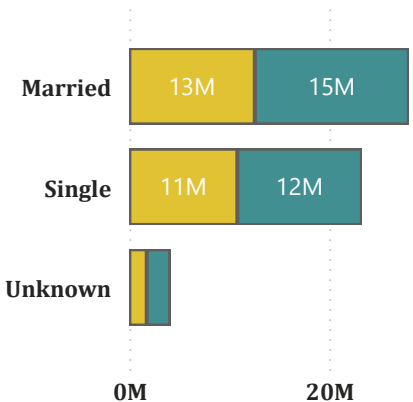
F

Customer_Job	Sum of Revenue	Sum of Interest_Earned	Sum of Inc
Retirees	45,35,184	6,30,359	48675
Blue-collar	69,04,279	9,52,801	72262
Govt	81,11,701	11,60,016	88773
Selfemployed	82,61,758	11,19,742	75313
White-collar	1,01,14,656	14,41,074	103930
Businessman	1,73,87,832	25,39,390	186959
Total	5,53,15,410	78,43,382	575914

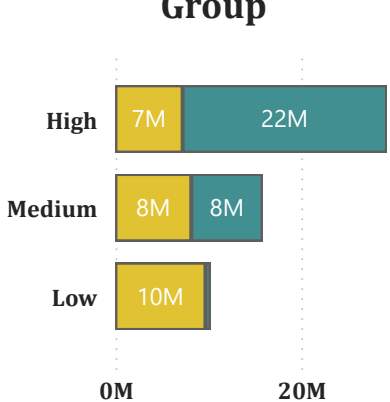
Top 5 States



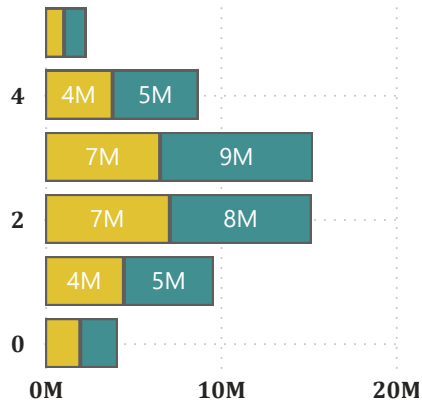
Revenue By Marital Status



Revenue By Income Group



Revenue By Dependent



Revenue By Education

