

Credit Card Transaction Report

Silver

Blue

Gold

Platinum

Week_Start_Date

All

55M

Revenue

7.84M

Total Interest

656K

Total Trans_Vol

45M

Total_Amt

Mediu...

Low

High

Q4

Q3

Q2

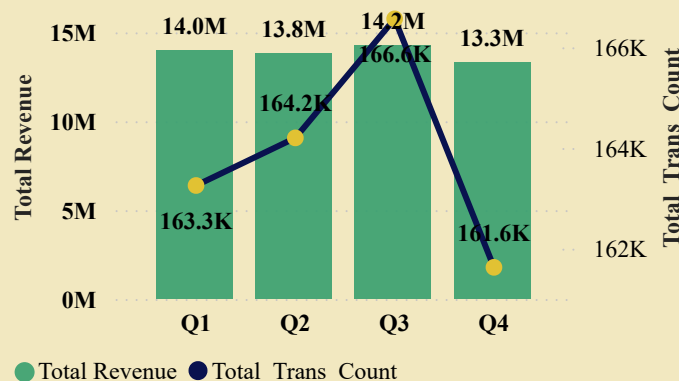
Q1

F

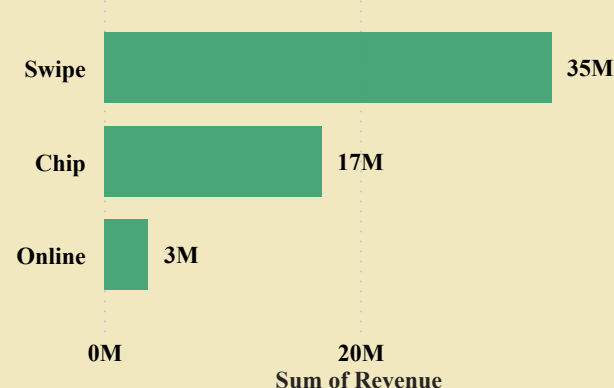
M

Card_Category	Total Interest_Earned	Total Revenue	Total_Trans_Amt
Blue	64,95,887.74	46139398	36957875
Silver	8,12,081.28	5586332	4586746
Gold	3,73,784.16	2454072	2024078
Platinum	1,61,629.05	1135608	953314
Total	78,43,382.23	55315410	44522013

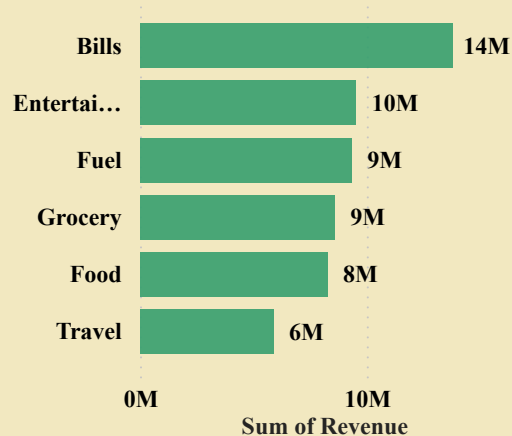
Revenue and Trans_Count by Qtr



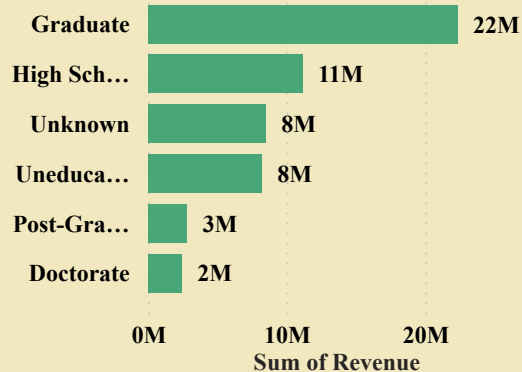
Chip by Expenditure Type



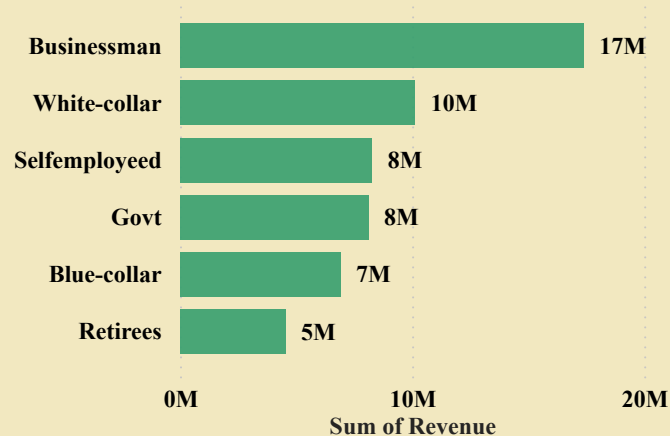
Revenue by Expenditure Type



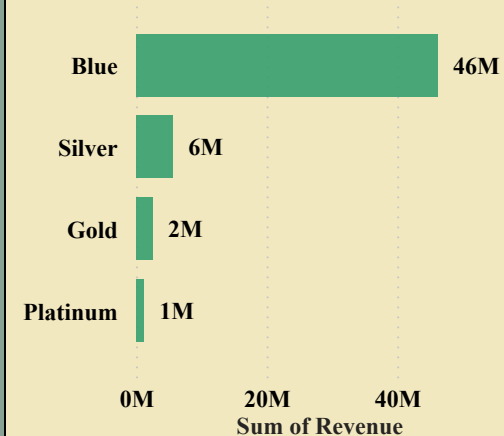
Education by Expenditure Type



Cust_job by Expenditure Type



Card_category by ExpdType



Credit Card Customer Report

55M

Revenue

7.84M

Total Inter...

576M

Income

3.19

CSS

Customer_Job	Total Revenue	Total Interest_Earned	Total Income
--------------	---------------	-----------------------	--------------

Blue-collar	6904279	9,52,800.57	72262158
-------------	---------	-------------	----------

Businessman	17387832	25,39,390.31	186959919
-------------	----------	--------------	-----------

Govt	8111701	11,60,016.37	88773989
------	---------	--------------	----------

Retirees	4535184	6,30,359.24	48675030
----------	---------	-------------	----------

Selfemployed	8261758	11,19,741.81	75313288
--------------	---------	--------------	----------

White-collar	10114656	14,41,073.93	103930055
--------------	----------	--------------	-----------

Total	55315410	78,43,382.23	575914439
--------------	-----------------	---------------------	------------------

Q4

Q3

Q2

Q1

Swipe

Online

Chip

Week_Start_Date

All

M

30M

F

25M

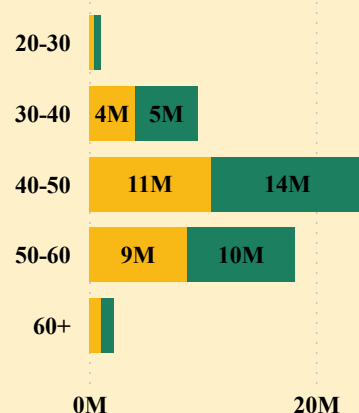
Silver

Blue

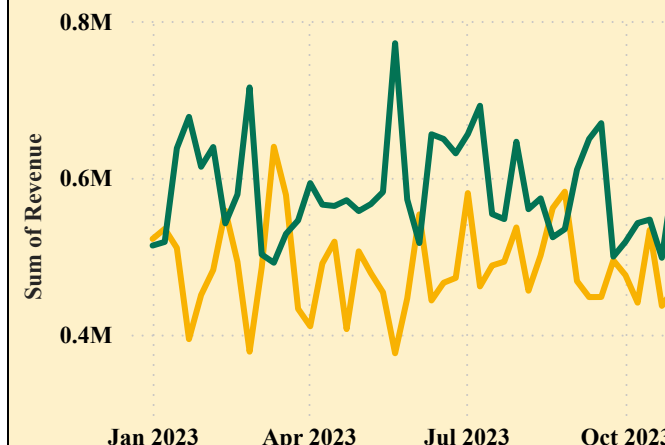
Gold

Platinum

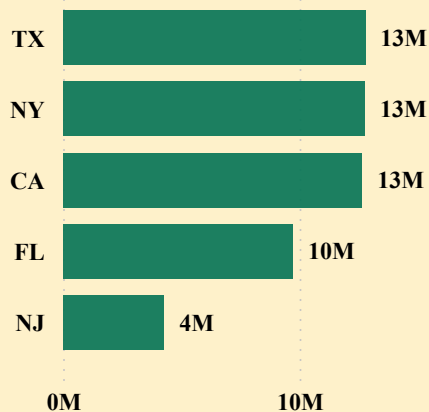
Revenue by AgeGroup



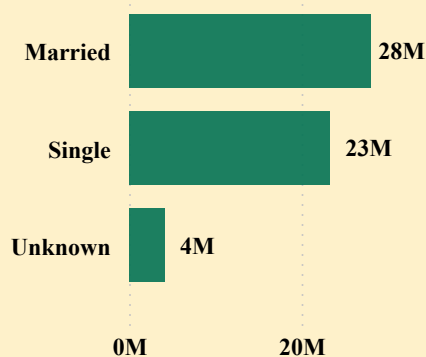
Revenue by Week



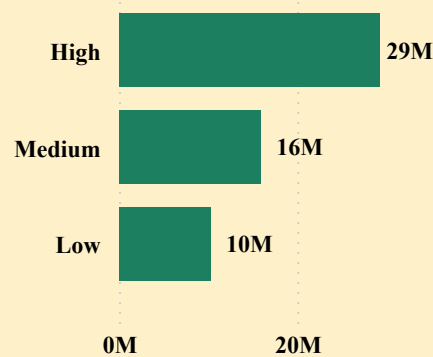
Top 5 State



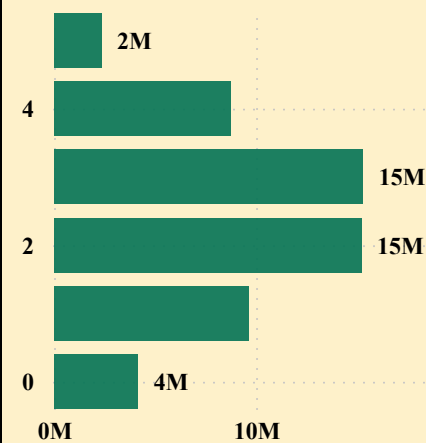
Revenue by Marital Status



Revenue by Income Group



Revenue by Dependent



Revenue by Education Level

