



BANK LOAN REPORT | SUMMARY

Total Loan Applications

18.5K

MTD

2.4K

MoM

22.1%

Total Funded Amount

\$197.8M

MTD

\$29.8M

MoM

38.3%

Total Amount Received

\$214.9M

MTD

\$32.1M

MoM

41.9%

Average Interest Rate

11.3%

MTD

11.8%

MoM

6.3%

Average DTI

14.0%

MTD

14.2%

MoM

3.5%

Summary

Overview

Details

State

All

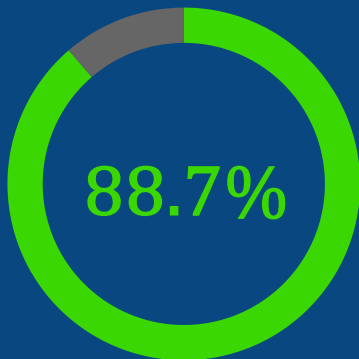
Grade

All

Purpose

All

Good Loan Issued



Good Loan Application

16K

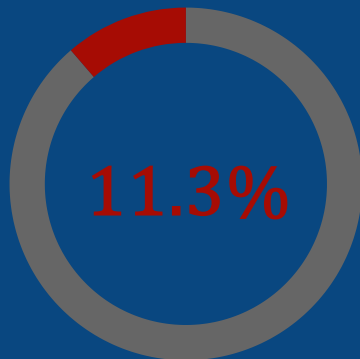
Good Loan Funded Amount

\$174.9M

Good Loan Received Amount

\$201.2M

Bad Loan Issued



Bad Loan Application

2K

Bad Loan Funded Amount

\$22.9M

Bad Loan Received Amount

\$13.7M

LOAN STATUS

Loan Status	Total Loan Applications	Total Funded Amount	Total Amount Received	MTD Total Funded Amount	MTD Total Amount Received	Average Interest Rate	Average DTI
Current	191	\$30,66,975	\$38,37,084	\$15,22,250	\$18,61,400	14.95%	15.68%
Charged Off	2091	\$2,29,41,925	\$1,36,98,605	\$41,72,525	\$26,01,777	12.90%	14.66%
Fully Paid	16200	\$17,18,21,825	\$19,73,79,516	\$2,41,16,350	\$2,76,35,396	11.06%	13.85%
Grand	18482	\$19,78,30,725	\$21,49,15,205	\$2,98,11,125	\$3,20,98,573	11.31%	13.96%



BANK LOAN REPORT | OVERVIEW

Total Loan Applications

18.5K

MTD

2.4K

MoM

22.1%

Total Funded Amount

\$197.8M

MTD

\$29.8M

MoM

38.3%

Total Amount Received

\$214.9M

MTD

\$32.1M

MoM

41.9%

Average Interest Rate

11.3%

MTD

11.8%

MoM

6.3%

Average DTI

14.0%

MTD

14.2%

MoM

3.5%

Summary

Overview

Details

Select Measure

Total Funded Amount

State

All

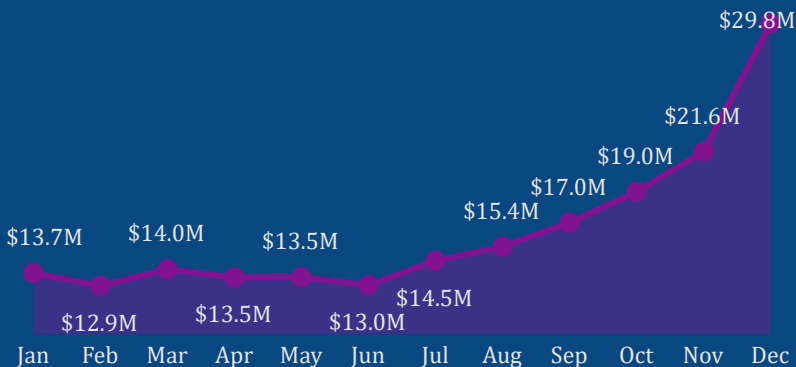
Grade

All

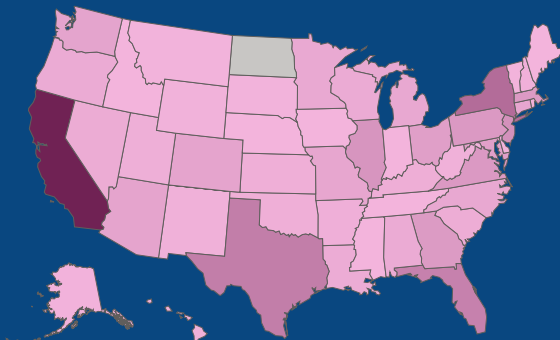
Good Vs Bad Loan

All

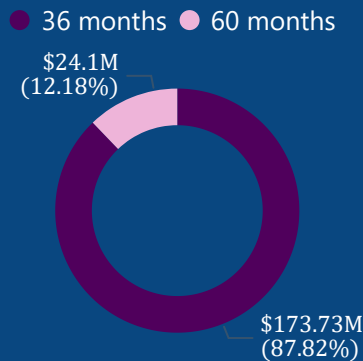
Total Funded Amount by Month



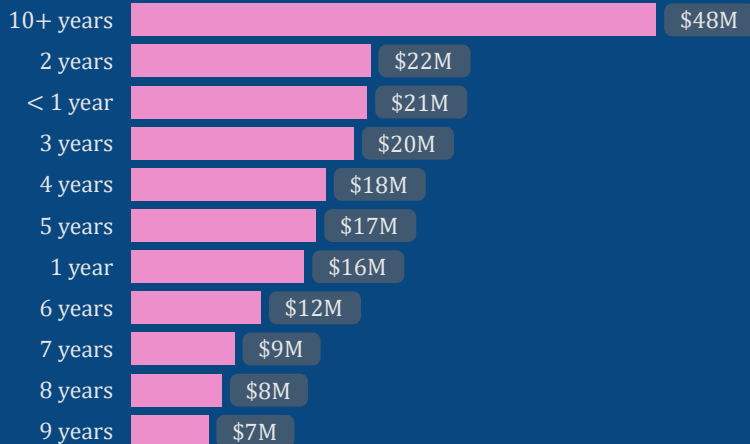
Total Funded Amount by State



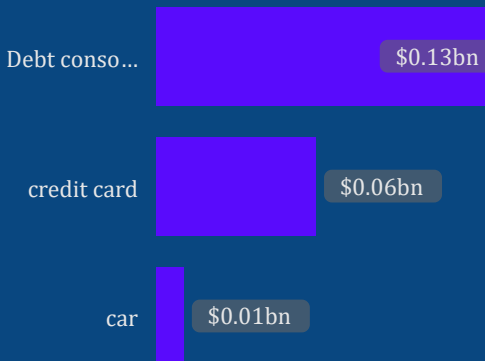
Total Funded Amount by Term



Total Funded Amount by Employee Length



Total Funded Amount by Purpose



Total Funded Amount by Home Ownership





BANK LOAN REPORT | DETAILS

Total Loan Applications

18.5K

MTD2.4KMoM22.1%

Total Funded Amount

\$197.8M

MTD\$29.8MMoM38.3%

Total Amount Received

\$214.9M

MTD\$32.1MMoM41.9%

Average Interest Rate

11.3%

MTD11.8%MoM6.3%

Average DTI

14.0%

MTD14.2%MoM3.5%

Summary

Overview

Details

State

All

Grade

All

Good Vs Bad Loan

All

Id	Purpose	Home Ownership	Grade	Sub Grade	Issue Date	Funded Amount	Interest Rate	Installment	Amount Received
668166	credit card	MORTGAGE	G	G2	11-02-2021 00:00:00	\$35,000	20.48%	936.66	\$53,494
672549	credit card	MORTGAGE	E	E3	11-02-2021 00:00:00	\$35,000	17.14%	872.48	\$52,349
673667	credit card	MORTGAGE	D	D5	11-02-2021 00:00:00	\$35,000	16.02%	851.51	\$41,509
676268	Debt consolidation	MORTGAGE	C	C1	11-02-2021 00:00:00	\$35,000	12.68%	1,173.91	\$41,341
679239	credit card	MORTGAGE	E	E2	11-02-2021 00:00:00	\$35,000	16.77%	865.52	\$28,981
683110	credit card	RENT	A	A4	11-11-2021 00:00:00	\$35,000	7.90%	1,095.16	\$39,426
683236	credit card	MORTGAGE	E	E3	11-02-2021 00:00:00	\$35,000	17.14%	872.48	\$45,008
683476	credit card	MORTGAGE	F	F1	11-03-2021 00:00:00	\$35,000	18.25%	893.54	\$50,808
684594	credit card	MORTGAGE	E	E1	11-03-2021 00:00:00	\$35,000	16.40%	858.59	\$23,819
684661	credit card	MORTGAGE	F	F5	11-03-2021 00:00:00	\$35,000	19.74%	922.23	\$14,851
684673	credit card	RENT	D	D1	11-03-2021 00:00:00	\$35,000	14.54%	1,205.42	\$43,395
688695	Debt consolidation	MORTGAGE	C	C2	11-03-2021 00:00:00	\$35,000	13.06%	1,180.31	\$42,337
716724	credit card	MORTGAGE	E	E5	11-04-2021 00:00:00	\$35,000	17.88%	886.49	\$53,156
723934	Debt consolidation	RENT	B	B3	11-04-2021 00:00:00	\$35,000	10.37%	1,135.45	\$39,119
732561	Debt consolidation	MORTGAGE	E	E1	11-04-2021 00:00:00	\$35,000	16.40%	1,237.42	\$44,449
733401	credit card	RENT	G	G4	11-04-2021 00:00:00	\$35,000	21.22%	951.21	\$54,132
735360	credit card	OWN	D	D3	11-04-2021 00:00:00	\$35,000	15.28%	1,218.10	\$43,044
737345	Debt consolidation	OWN	G	G1	11-04-2021 00:00:00	\$35,000	20.11%	1,302.69	\$6,457
738712	Debt consolidation	MORTGAGE	B	B1	11-04-2021 00:00:00	\$35,000	9.63%	1,123.29	\$35,283
739449	Debt consolidation	OWN	B	B3	11-04-2021 00:00:00	\$35,000	10.37%	1,135.45	\$37,458