

Base layout Skeleton:

- 3 pages
- Page 1: Introductory page/home page
- Page 2: More Info on group
- Page 3 (or final): Meet our members

Page1: Introductory / Home:

“Vossie Devclub – Mowbray” – should be somewhere here, nice and visible

What we’re about – “trying to build a community of people who have a passion for code” ***UPDATE*** → **Ensure home page is insanely simplistic and “About us” is hidden until clicked or have a separate page for it**

Temporary QR code to sign up somewhere here – “Sign up!” or something (**will change to being a webpage with a form instead**)

Page 2: More Info

Our leaders / committee members ***UPDATE*** → **Have this as a link to “members” page instead OR Disregard as there is a “members” page**

Projects: Completed and current – it can be in the same section or different whatever

Events: Hosted and those we plan to host (idk if they should be the same or separate) - ***UPDATE*** → **“Journal” for past events?**

“What do you need to join?” – section

Club activities

Club rules

Page 3: Members:


Active Members of the club:


here they can link they’re portfolios and have a small section of the website to themselves if they want to, We’ll start with the 4 committee members – and then members who are actively participating or are seen to be actually actively participating can have a section there. They can put whatever they want, a bit about themselves, they’re preferred languages, whatever.


Main Colour Theme/Palette:


Potentially, have option 1 as a theme, and allow for theme switching with option 2 - LATER

Option 1 - Original colours:



#000000



#FFFB EF


#882DB5


#AACCE F


Added colours:


#FFA6C9



#5CAA78

Option 2 - Poster colours: *(ENSURE TO ENCOMPASS A FULL-ON COMPUTER!)*



#15317E



#5F8F3C


#FBE0E0


#000000

Added colours:


#053B19

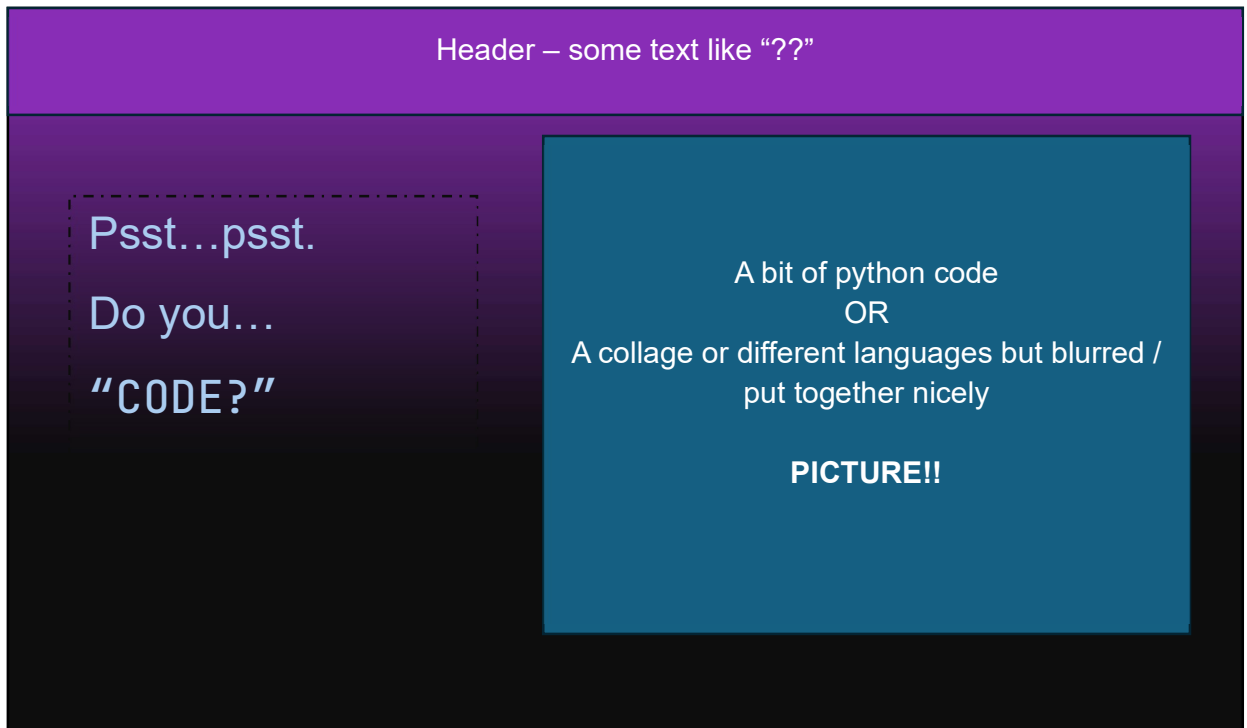

#553743

Design skeleton:

Main for all:



Home Page:



Additional CSS:

Pictures / text can slide in upon entering viewport?



QR CODE!! (temp)

****CONSULT COUNCIL*** - for text
next to this also*

Can also consult council for additional
stuff for home page!

Vossie Devclub Mowbray
Your local community built
on a passion for this
journey we call coding!

Footer – “contact details – email: ###@vossie.net – vice chair” OR smth

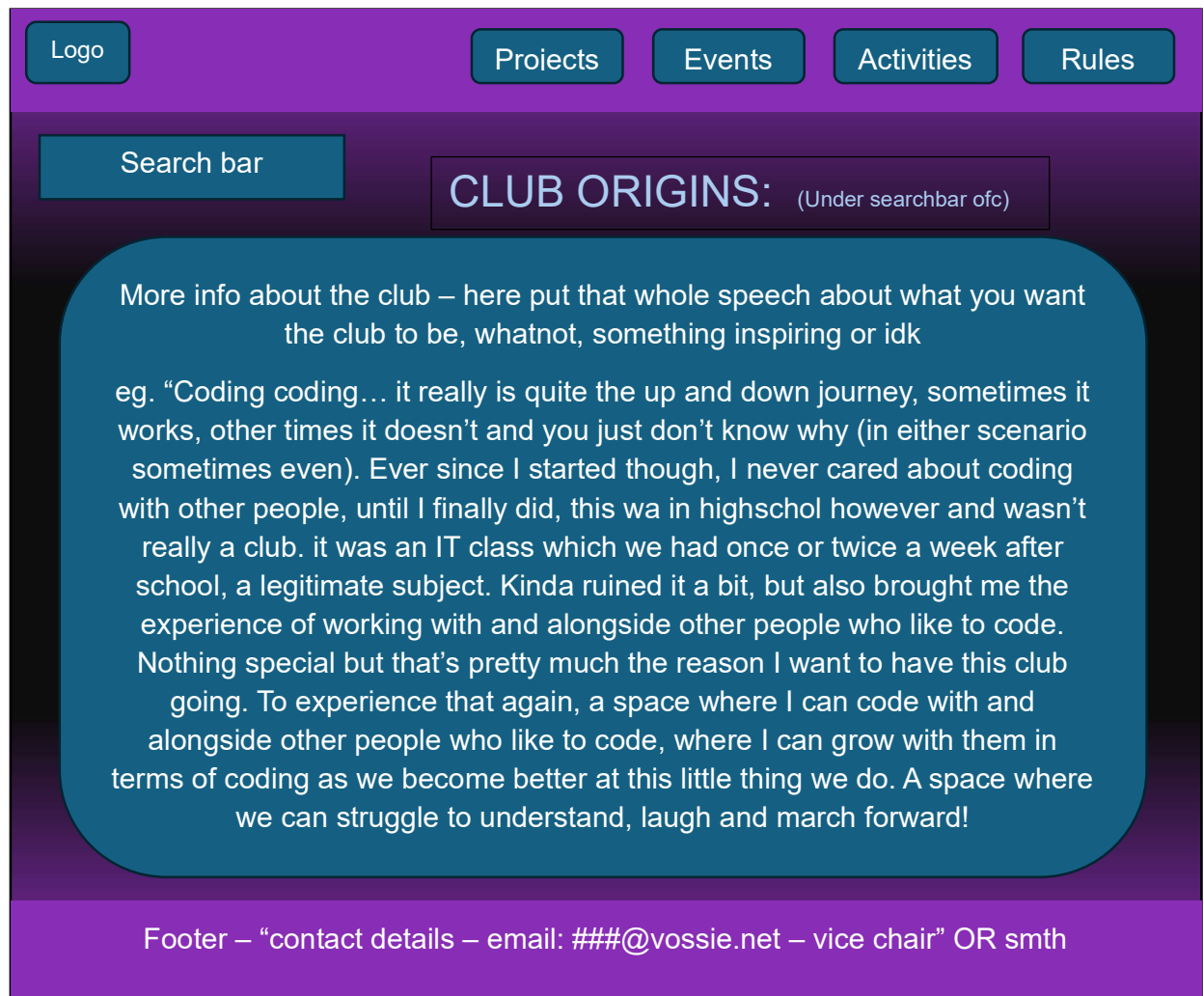
More info page:

Additional CSS:

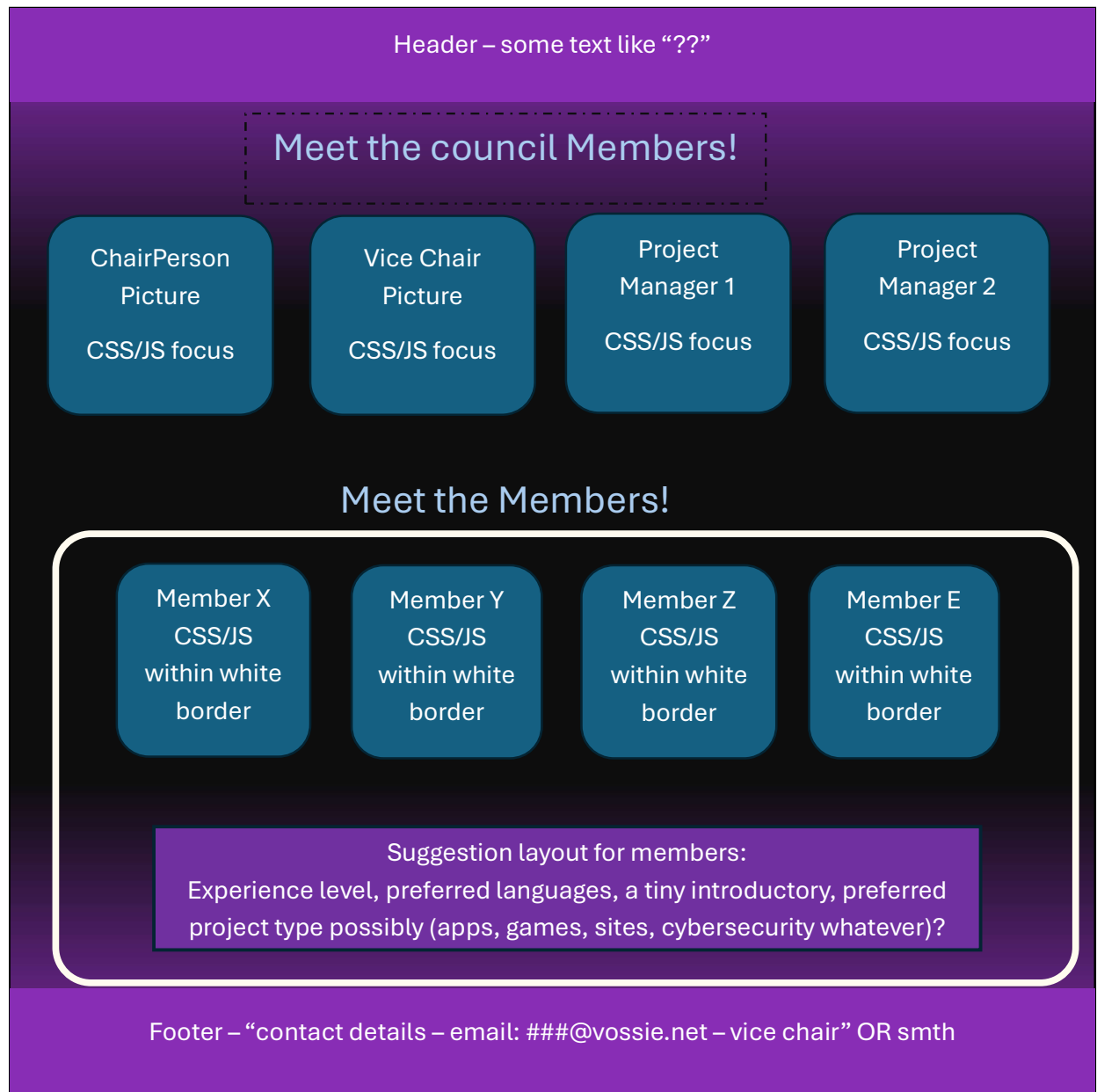
More info categories are at the top of the page, either in the header or below it, nothing other than a search bar (JS) and the club origins is displayed on the page until a user presses a category from the top. When a category is selected, the club origins will “Disappear” – be **COMPLETELY** hidden, such that it seems non existent.

Additional JS:

Search bar allowing user to search common topics as a shortcut alternative to selecting a category from the top!



Members Page:



CSS/JS:

On the page, where pictures are located, place pictures. HOWEVER, when the pictures are clicked, ensure to hide **everything** and to bring up the html segment of whoever is clicked. An HTML page within the members html page.

For the other members, ensure that everything within white border is hidden. Ensure white border displays on page also, smaller tho. Do not hide the council here.