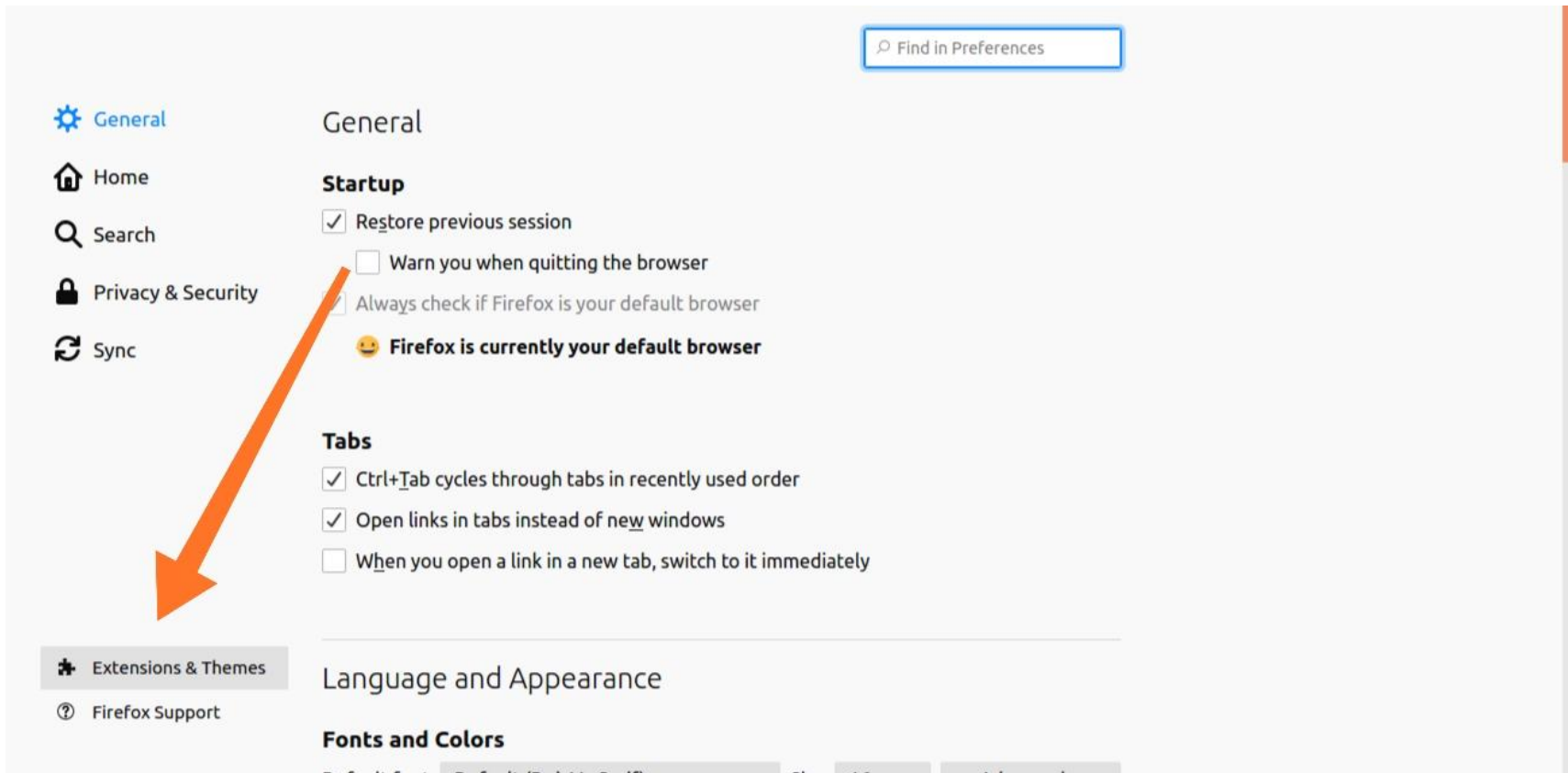


AUTO SUBMIT GOOGLE FORM

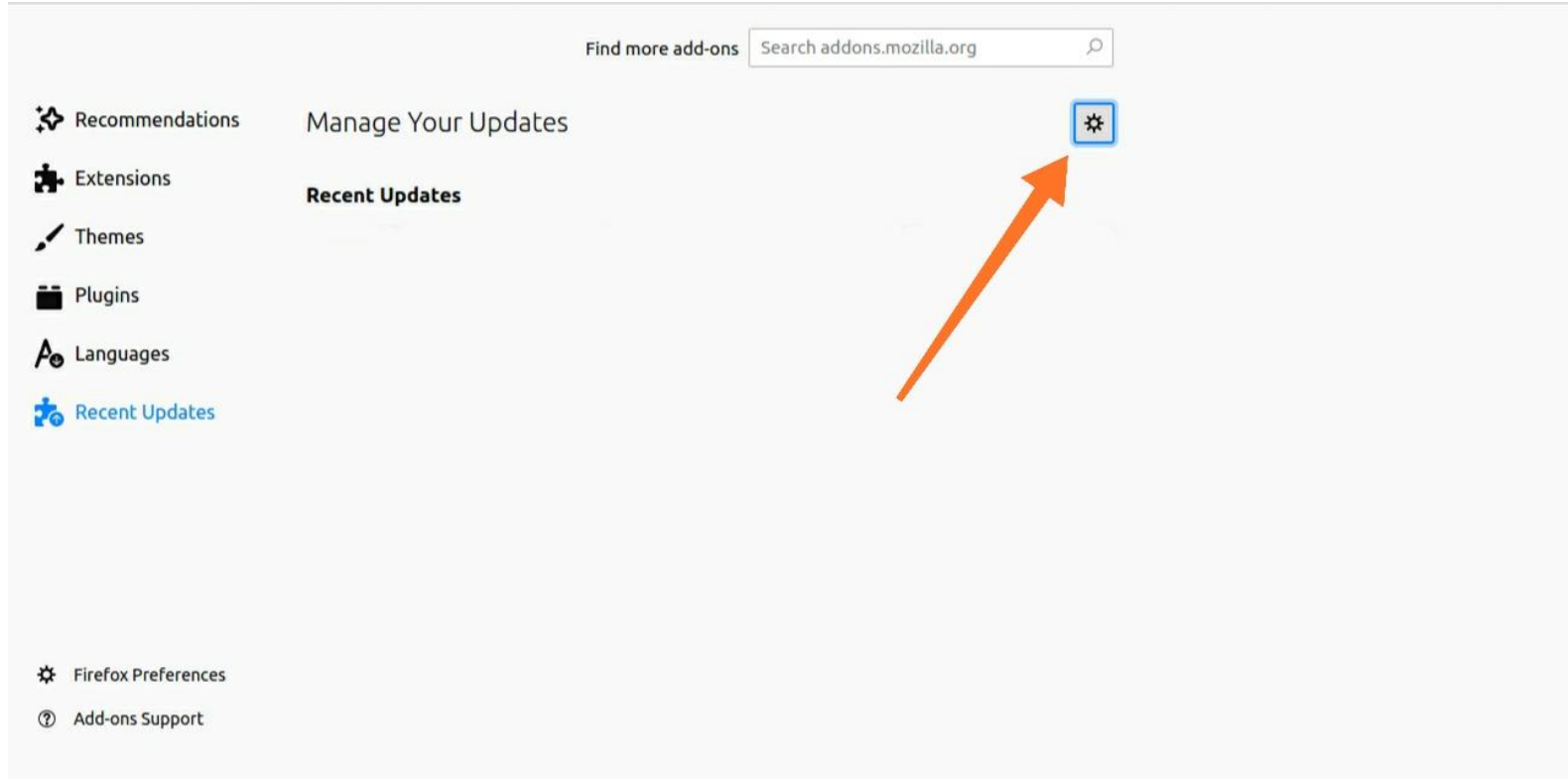
G17

Don't skip last slide. It's very important...

CLICK ON EXTENSIONS AND THEMES



CLICK ON THAT ICON AND SELECT DEBUG ADD-ONS



CLICK ON LOAD TEMPORARY ADD-ON...

The screenshot displays the Firefox Add-on Manager interface for Mozilla Firefox (76.0.1). On the left sidebar, there are links for 'Setup', 'This Firefox', 'USB disabled' (with a note 'No devices discovered' and a 'Refresh devices' button), and 'Debugging Support'. The main content area is titled 'Temporary Extensions (0)' and shows 'Nothing yet.' Below this, there are sections for 'Extensions (3)' and 'Service Workers (112)'. The 'Service Workers' section lists two workers: one from 'https://www.money-making-today.com/sw942.js?v=3.9642&cb=31320' and another from 'https://www.techopedia.com/aimtell-worker.js?v=3.9643&cb=40720'. Each worker entry includes a 'Fetch' button and a status indicator 'Not listening for fetch events'. At the bottom right of each worker entry are 'Unregister' and 'Start' buttons. An orange arrow points to the 'Load Temporary Add-on...' button, which is located in the top right corner of the main content area.

Setup

This Firefox

USB disabled

No devices discovered

Refresh devices

Debugging Support

Mozilla Firefox (76.0.1)

Temporary Extensions (0) ▾

Nothing yet.

Extensions (3) >

Service Workers (112) ▾

https://www.money-making-today.com/sw942.js?v=3.9642&cb=31320 ● Stopped

Fetch

Not listening for fetch events

Unregister Start

https://www.techopedia.com/aimtell-worker.js?v=3.9643&cb=40720 ● Stopped

Fetch

Not listening for fetch events

Load Temporary Add-on...

DOWNLOAD THE FILE FROM THE LINK AND SELECT JS FILE



: : Click on clone or download and extract the zip file and select the js file as above: :

<https://github.com/KingMohan45/autoSubmitGoogleForm>

AFTER ADDING ADD-ON WE WILL GET SOMETHING LIKE THIS

The screenshot displays the Firefox Developer Tools interface, specifically the Add-on Manager. On the left sidebar, there are links for 'Setup', 'This Firefox', 'USB disabled', 'No devices discovered', 'Refresh devices', and 'Debugging Support'. The main panel shows the 'Temporary Extensions (1)' section, which contains a single extension named 'autoSubmit' (G17). The extension's details are as follows:

Property	Value
Location	/home/kingmohan45/Desktop/G17/
Extension ID	d30f2418548c3b891ba9361a039867d37ca93d23@temporary-addon
Internal UUID	2a4c7ef8-73d5-4fb9-bbcb-d4bfcc354808
Manifest URL	moz-extension://2a4c7ef8-73d5-4fb9-bbcb-d4bfcc354808/manifest.json

Below the details, a message states: 'This WebExtension has a temporary ID. [Learn more](#)'. At the bottom right of the extension card, there are 'Reload' and 'Remove' buttons. A 'Load Temporary Add-on...' button is located at the top right of the 'Temporary Extensions' section.

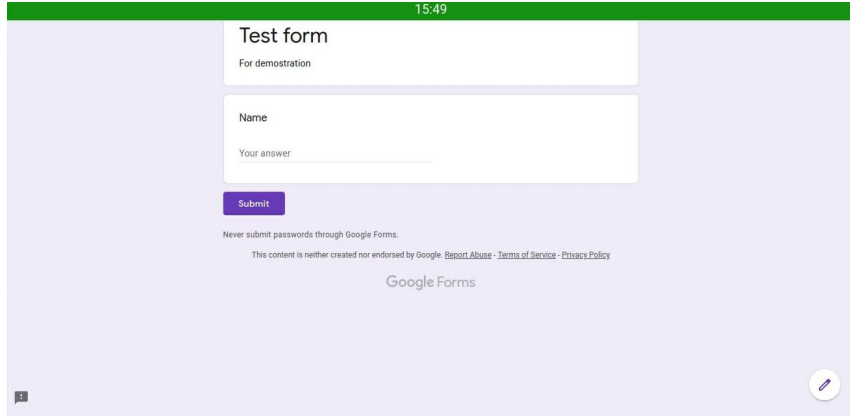
At the bottom of the interface, the 'Extensions (3)' section is partially visible.

WHEN YOU OPEN GOOGLE FORM YOU GET A POP-UP MESSAGE

The image shows a Google Form titled "T-Shirt Sign Up" with the instruction "Enter your name and size to sign up for a T-Shirt." and a red asterisk indicating a required field. Below the instruction is a "Name *" label and a text input field with the placeholder "Your answer". A purple "Submit" button is at the bottom left. A white pop-up dialog is centered over the form, displaying the text "HH:MM in 24hr format Ex: 13:30~1:30 PM" above a time selection input field. The pop-up has "Cancel" and "OK" buttons at the bottom.

You have to enter time in 24 Hours format separated by ':'
No AM or PM required.

IN THE FORMS



15:49

Test form
For demonstration

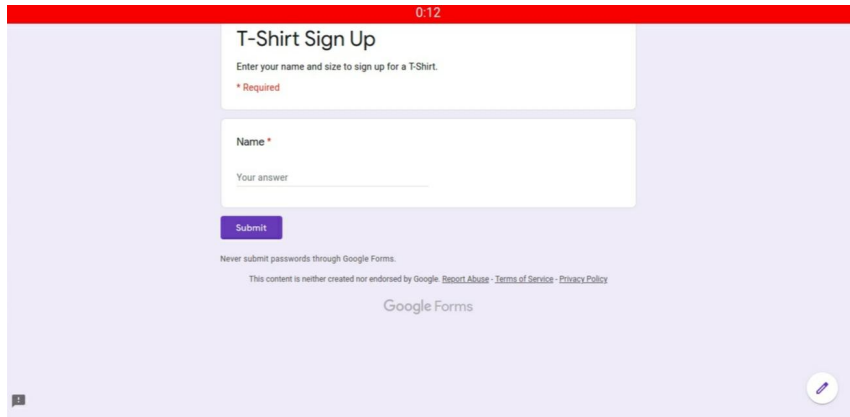
Name

Your answer

Submit

Never submit passwords through Google Forms.
This content is neither created nor endorsed by Google. [Report Abuse](#) - [Terms of Service](#) - [Privacy Policy](#)

Google Forms



0:12

T-Shirt Sign Up
Enter your name and size to sign up for a T-Shirt.
* Required

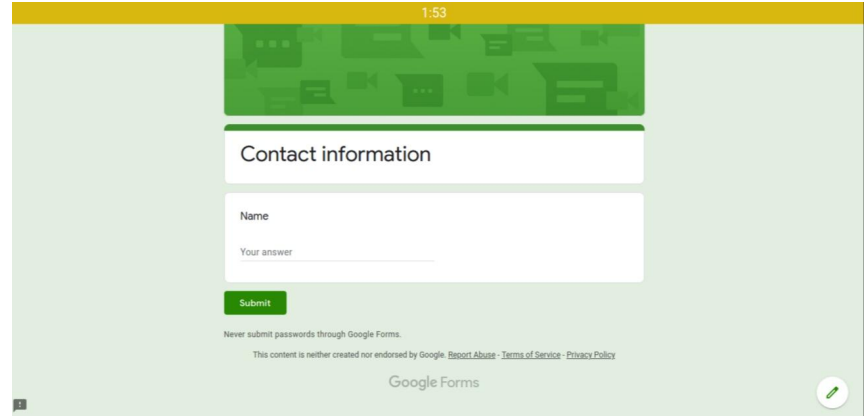
Name *

Your answer

Submit

Never submit passwords through Google Forms.
This content is neither created nor endorsed by Google. [Report Abuse](#) - [Terms of Service](#) - [Privacy Policy](#)

Google Forms



1:53

Contact information

Name

Your answer

Submit

Never submit passwords through Google Forms.
This content is neither created nor endorsed by Google. [Report Abuse](#) - [Terms of Service](#) - [Privacy Policy](#)

Google Forms

- When the time is >5min banner will be green
- When the time is <5min and >1min banner color will be yellow
- When the time is less than 1 min banner will be red

IF YOU GET THIS MEANS THE FORM WON'T SUBMIT AUTOMATICALLY

The image shows a Google Form titled "T-Shirt Sign Up" with the instruction "Enter your name and size to sign up for a T-Shirt." A red asterisk indicates a required field. The "Name" field is present, but the "Submit" button is disabled. A modal dialog box is displayed in the center with the text "Sunmit button isn't identified :(" and an "OK" button.

T-Shirt Sign Up

Enter your name and size to sign up for a T-Shirt.

* Required

Name *

Your answer

Submit

Sunmit button isn't identified :(

OK

Never submit passwords through Google Forms.

This content is neither created nor endorsed by Google. [Report Abuse](#) - [Terms of Service](#) - [Privacy Policy](#)

FINALLY...

- When you see red banner make sure you have answered all questions otherwise form won't be submitted. Suggested to first fill options with some nearly known answer.
- See manifest for details and js file for the code
- You have to load it every time you open firefox when you want your form to be submitted automatically in specified time
- Form will be submitted before 2-3 seconds to avoid late submission by network-delay (TRANSMISSION-DELAY)
- It's highly recommended to have proper internet connection slow connections may lead to late submission
- Sample form to test <https://forms.gle/oEbjSYaR10gKTYre8>
- Please report if there is something wrong Thank you :)