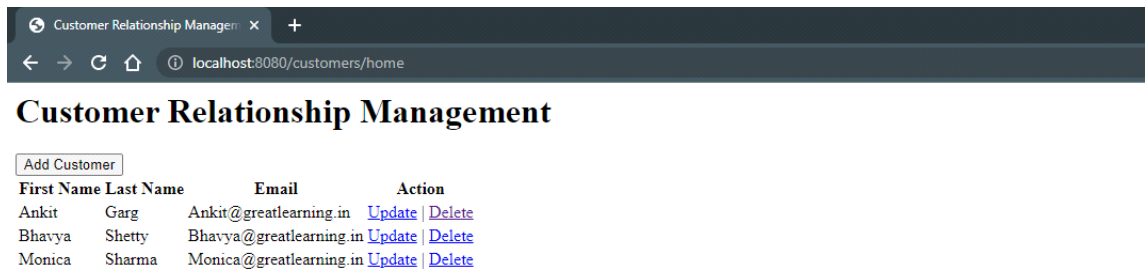


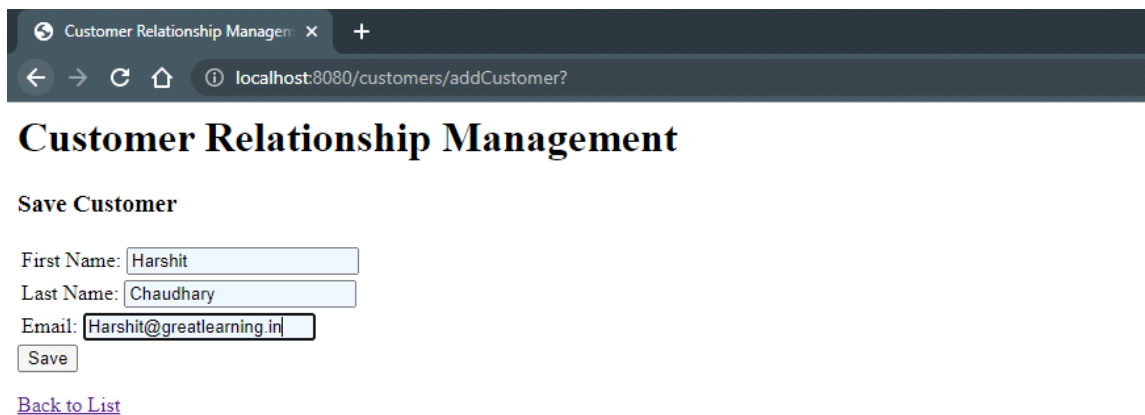
1. Home Page:



The screenshot shows a web browser window with the title "Customer Relationship Management" and the URL "localhost:8080/customers/home". The page has a header with the title and a button labeled "Add Customer". Below the header is a table with three columns: "First Name", "Last Name", "Email", and "Action". The table contains three rows of customer data.

First Name	Last Name	Email	Action
Ankit	Garg	Ankit@greatlearning.in	Update Delete
Bhavya	Shetty	Bhavya@greatlearning.in	Update Delete
Monica	Sharma	Monica@greatlearning.in	Update Delete

2. Add Customer :



The screenshot shows a web browser window with the title "Customer Relationship Management" and the URL "localhost:8080/customers/addCustomer?". The page has a header with the title and a button labeled "Add Customer". Below the header is a form titled "Save Customer" with three input fields: "First Name", "Last Name", and "Email". The "First Name" field contains "Harshit", the "Last Name" field contains "Chaudhary", and the "Email" field contains "Harshit@greatlearning.in". There is a "Save" button and a link labeled "Back to List".

Save Customer

First Name:

Last Name:

Email:

[Back to List](#)

After Adding Customer, Updated List :

Customer Relationship Managem x +

localhost:8080/customers/home

Customer Relationship Management

Add Customer

First Name	Last Name	Email	Action
Ankit	Garg	Ankit@greatlearning.in	Update Delete
Bhavya	Shetty	Bhavya@greatlearning.in	Update Delete
Harshit	Chaudhary	Harshit@greatlearning.in	Update Delete
Monica	Sharma	Monica@greatlearning.in	Update Delete

3. Update Customer :

Customer Relationship Managem x +

localhost:8080/customers/updateCustomer?email=Ankit@greatlearning.in

Customer Relationship Management

Save Customer

First Name:

Ankit

Last Name:

Garg

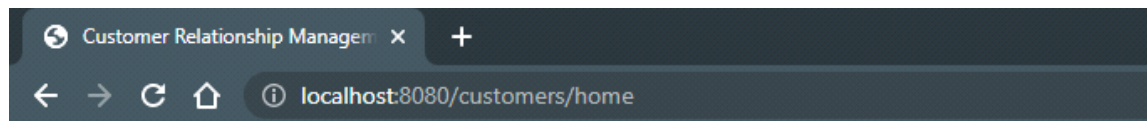
Email:

Ankit@gmail.in

Save

[Back to List](#)

After Updating Customer, Updated List :

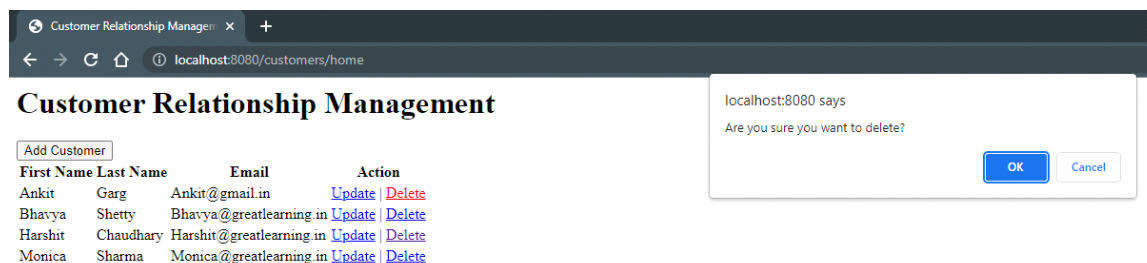


Customer Relationship Management

Add Customer

First Name	Last Name	Email	Action
Ankit	Garg	Ankit@gmail.in	Update Delete
Bhavya	Shetty	Bhavya@greatlearning.in	Update Delete
Harshit	Chaudhary	Harshit@greatlearning.in	Update Delete
Monica	Sharma	Monica@greatlearning.in	Update Delete

4. Delete Customer :



After Deleting Customer, Updated List :

Customer Relationship Management

Add Customer

First Name Last Name		Email	Action	
Ankit	Garg	Ankit@gmail.in	Update	Delete
Bhavya	Shetty	Bhavya@greatlearning.in	Update	Delete
Harshit	Chaudhary	Harshit@greatlearning.in	Update	Delete
Monica	Sharma	Monica@greatlearning.in	Update	Delete

localhost:8080 says
Are you sure you want to delete?

OK Cancel