



Velocity Vibes

Overview

\$164.3K

Total Revenue

34.2

Avg. Age

Top-3 Products

(SUM of Revenue)

Mountain-200 Black, 46	\$33,376
Mountain-200 Black, 38	\$30,247
Mountain-200 Silver, 38	\$26,350

Top-3 Countries

(SUM of Revenue)

Australia	\$50,326
France	\$20,981
United States	\$61,168

About this dashboard:

This dashboard combines Velocity Vibes' customer, sales and product tables.

Note: The dashboard is interactive, if you select something it will filter the other aspects of the dashboard.

If you encounter any issues please contact help@velocityvibes.com for assistance.



Velocity Vibes

Sales

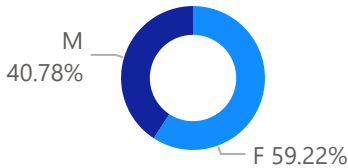
\$164.3K

Total Revenue

Orders by Gender



Total Revenue by Gender

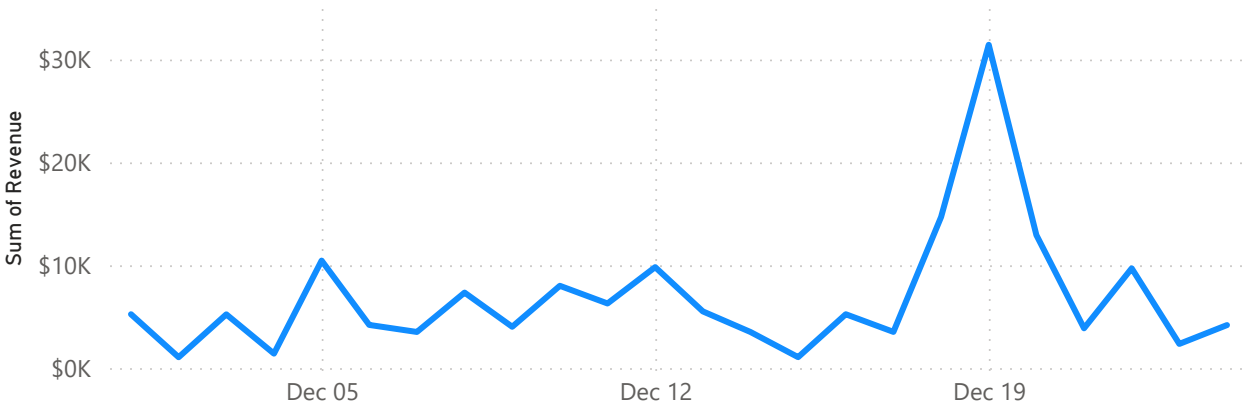


Top-3 Products

(SUM of Revenue)

- Mountain-200 Black, 46
\$33,376
- Mountain-200 Black, 38
\$30,247
- Mountain-200 Silver, 38
\$26,350

Sum of Revenue by Date





Velocity Vibes

Customers

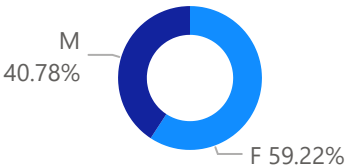
34.2

Avg. Age

Orders by Gender



Total Revenue by Gender



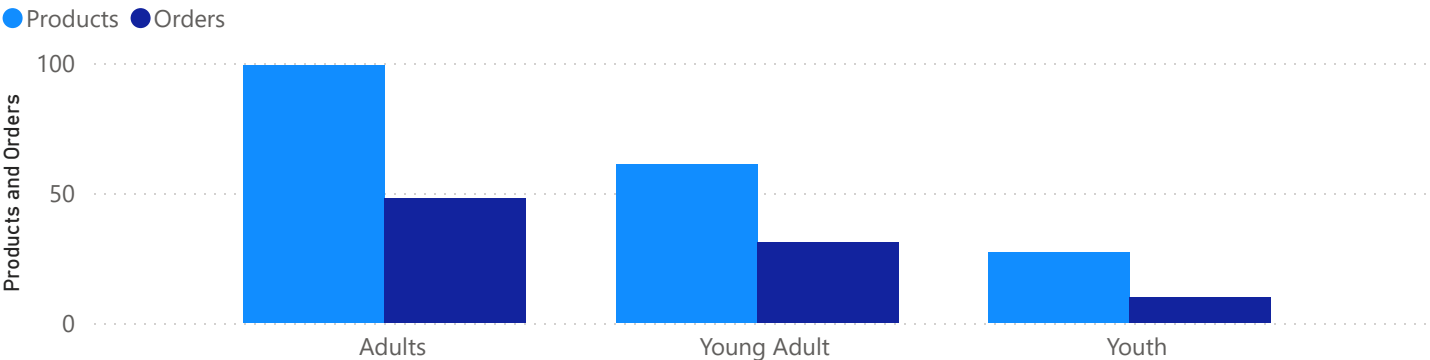
Top-3 Countries

(SUM of Revenue)

Australia
\$50,326
France
\$20,981
United States
\$61,168

Products and Orders by Age Category

by Age Category | Adults: 35+, Young Adults: 25-34, Youth: <25



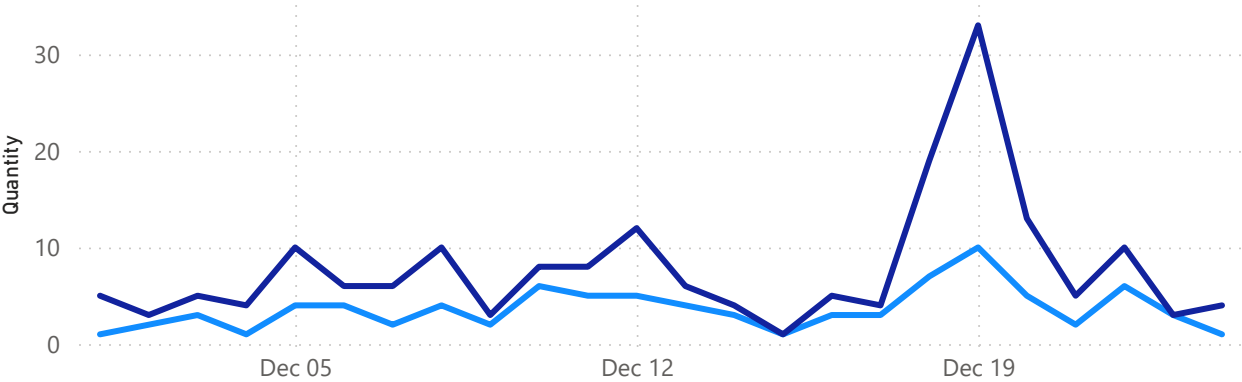


Velocity Vibes

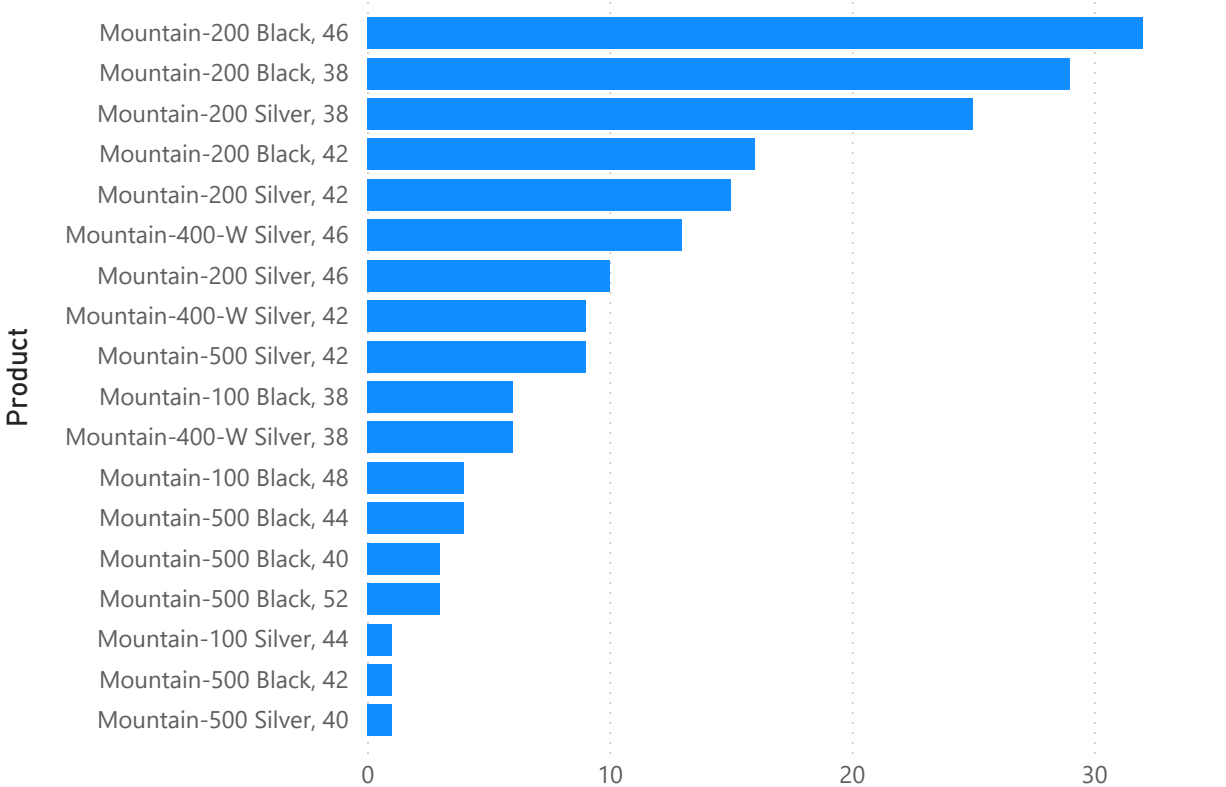
Sales Detailed

Orders and Products by Date

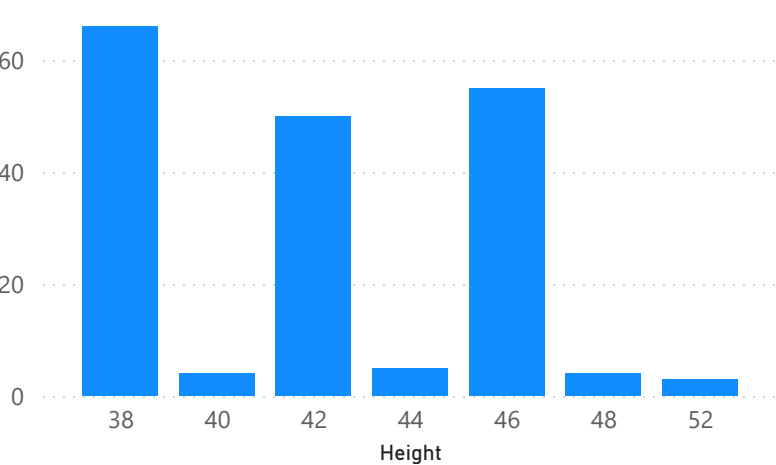
Orders Products



Quantity Ordered by Product

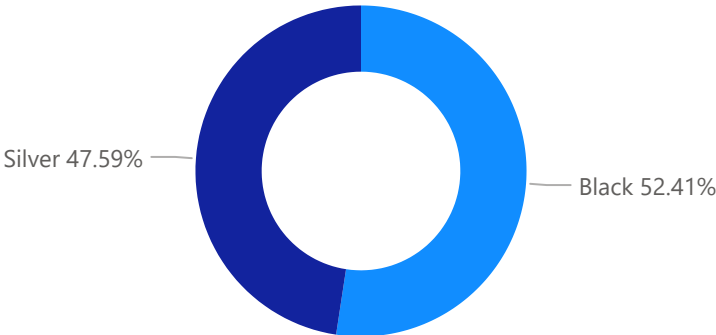


Quantity Ordered by Height

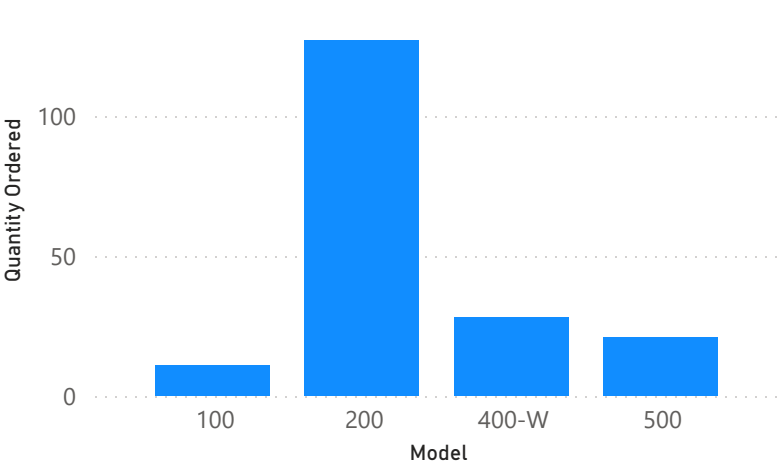


Quantity Ordered by Color

Select to Filter by Color



Quantity Ordered by Model





Velocity Vibes

Customers Detailed

Country	Orders	Products	Revenue
United States	33	66	\$61,168
California	20	42	\$33,834
Washington	9	13	\$14,114
Oregon	4	11	\$13,220
Australia	27	63	\$50,326
New South Wales	14	31	\$19,751
Queensland	6	17	\$17,786
Victoria	6	13	\$12,299
South Australia	1	2	\$490
France	8	20	\$20,981
Seine (Paris)	4	9	\$9,387
Nord	1	4	\$4,216
Seine Saint Denis	1	3	\$3,162
Somme	1	3	\$3,162
Seine et Marne	1	1	\$1,054
Germany	6	13	\$13,636
Nordrhein-Westfalen	3	9	\$9,442
Hessen	2	3	\$3,140
Hamburg	1	1	\$1,054
Canada	6	11	\$9,123
British Columbia	6	11	\$9,123
United Kingdom	9	14	\$9,072
England	9	14	\$9,072
Total	89	187	\$164,306

Total Revenue by Age_Category and Customer_Gender

