

NAME: KIRAN M

REG NO: 41120094

ROLL NO:21S121013

**VIRTUAL VISIT TO INDIAN
PILGRIMAGE**

Problem statement:

I am developing a website which will help the people to gain a experience of virtual visit to various pilgrimage places in India.

Solution:

I am implementing 360° view images connected, so everyone will get the view from all sides.

Language:

I use html for creating the website for this virtual visit to Indian pilgrimage.

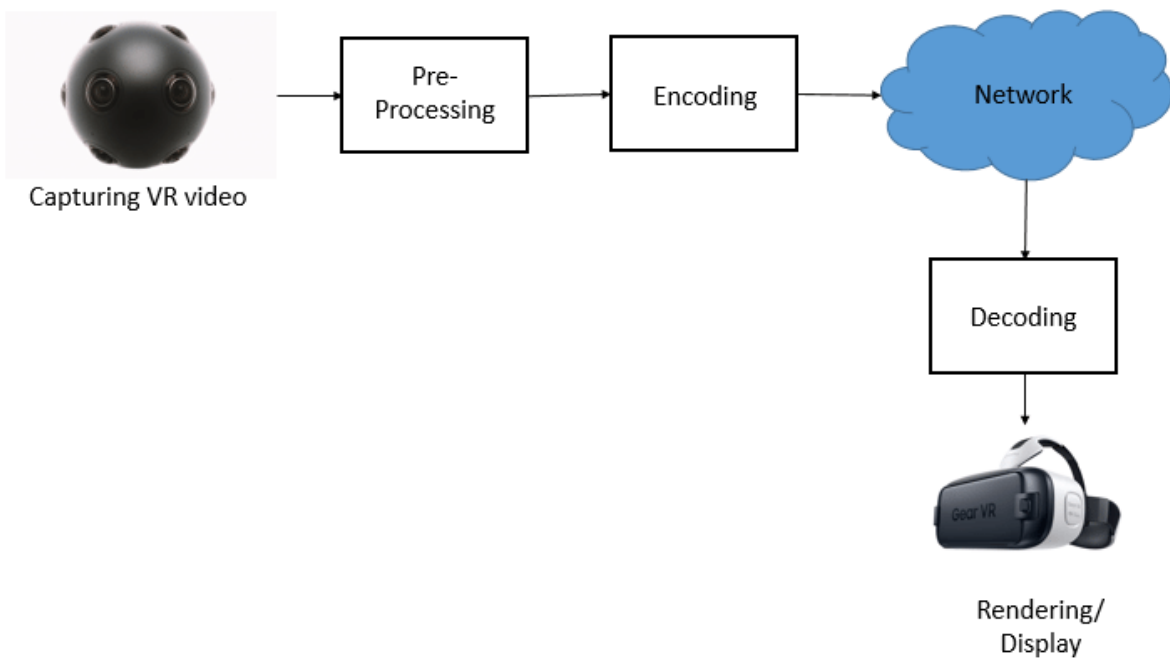
Future scope:

- Implement a lot of pilgrimage sites of India.
- Also to trying to increase its scalability.
- Establish in VR mode experience.

Marketing strategy:

- Promotes various advertisements on our websites.
- Increase the revenue of the pilgrimage site.
- Premium experience for pro members.

Block diagram:



Program:

[illegible]

[illegible]

```
<h1 align="left">



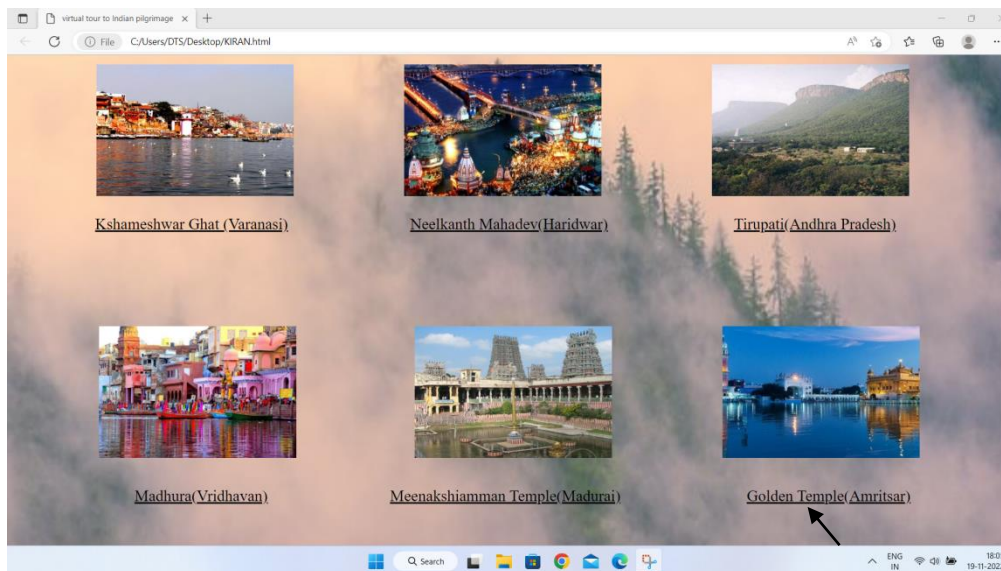
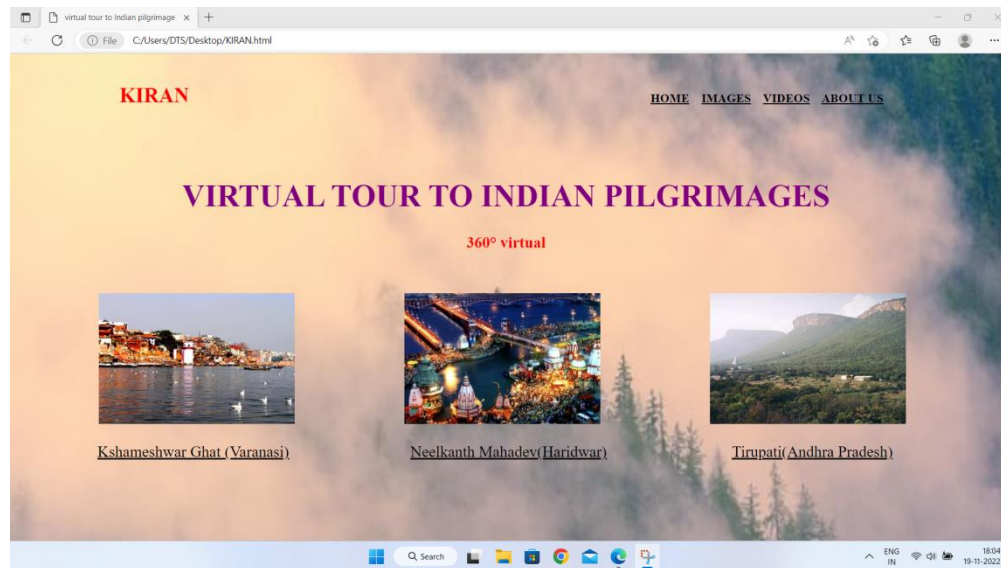
</h1>
<font face="cinzel">

<font face="Lato" color="#000000" size="5"> <a
href=https://www.360cities.net/image/pagal-baba>Madhura(Vridhavan)</a>

<font face="Lato" color="#000000" size="5"> <a
href="https://www.360cities.net/image/minakshi-1">Meenakshiamman Temple(Madurai)</a>

<font face="Lato" color="#00FFFF" size="5"> <a
href="https://www.360cities.net/image/golden-temple-amritsar">Golden Temple(Amritsar)</a>
</font>
<br/><br/><br/>
</body>
</html>
```

Website:



If we click in the names of the places under the images it will show the 360° view of the places in that images.

Example pictures:

